

The Senate Ka 'Aha Kenekoa

STATE CAPITOL HONOLULU, HAWAI'I 96813

December 11, 2023

Mr. Luis P. Salaveria, Director Department of Budget and Finance P. O. Box 150 Honolulu, Hawai'i 96810

Dear Director Salaveria:

Re: Informational Briefing on Capital Improvement Project Lapses

The Senate Committee on Ways and Means (WAM) will be scheduling an informational briefing to hear from the Department of Budget and Finance (B&F) on:

Wednesday, December 20, 2023 2:00pm-3:00pm Hawai'i State Capitol, CR211

The Committee seeks to gain further clarity on the recent Finance Memorandum No. 23-19 (FM 23-19) dated November 28, 2023, which lists Capital Improvement Projects (CIP) with a lapse date June 30, 2024. The discussion will seek to provide the following information to members and the public:

- The process used by B&F to determine what projects will be force lapsed
 - o Timeline and chronology for department input and appeals
 - o Criteria used for selecting projects
 - List of individuals from each department and agency contacted to create and approve project lists
- The administration's strategy on force lapsing projects
 - Explanation on the impacts to the administration's financial plan as it relates to the forced lapsing of CIP funds in FM23-19 including the impact to the bond ceiling for the current fiscal year biennium

Hawaii State Senate
415 S. Beretania Street, Rm. 208
Honolulu, HI 96813
Phone: (808) 586-6090
Email: sendelacruz@capitol.hawaii.gov

- o Impact to the State's debt service contributions
- The process with which the Governor will reappropriate funds to projects that will be force lapsed

Please provide the requested information no later than **close of business on December 15, 2023**. The Committee looks forward to hearing from the Department. Should you have any questions, please contact either Colin Peros, Budget Chief at <u>c.peros@capitol.hawaii.gov</u> or Scott Fuji, Committee Clerk s.fuji@capitol.hawaii.gov

Mahalo,

Senator Donovan Dela Cruz, Chair Committee on Ways and Means

Cc: Dawn Chang, Chair Department of Land and Natural Resources David Lassner, President University of Hawaii System Keith Hayashi, Superintendent Hawaii Department of Education JOSH GREEN, M.D.

SYLVIA LUKE LIEUTENANT GOVERNOR

EMPLOYEES' RETIREMENT SYSTEM HAWAI'I EMPLOYER-UNION HEALTH BENEFITS TRUST FUND OFFICE OF THE PUBLIC DEFENDER



STATE OF HAWAI'I DEPARTMENT OF BUDGET AND FINANCE

Ka 'Oihana Mālama Mo'ohelu a Kālā P.O. BOX 150 HONOLULU, HAWAI'I 96810-0150 LUIS P. SALAVERIA

SABRINA NASIR DEPUTY DIRECTOR

ADMINISTRATIVE AND RESEARCH OFFICE BUDGET, PROGRAM PLANNING AND MANAGEMENT DIVISION FINANCIAL ADMINISTRATION DIVISION OFFICE OF FEDERAL AWARDS MANAGEMENT

December 13, 2023

The Honorable Donovan M. Dela Cruz, Chair Senate Committee on Ways and Means Thirty-Second State Legislature State Capitol, Room 208 Honolulu, Hawai'i 96813

Dear Senator Dela Cruz:

This is in response to your Committee's request for information on proposed early lapsing of capital improvement program (CIP) projects as reflected in Finance Memorandum (FM) No. 23-19, dated November 28, 2023.

With respect to the proposed early lapsing of the Department of Education's (DOE) CIP projects, it is important to note that the DOE's CIP projects lapse regularly. Attachment 1 is a worksheet summarizing the DOE CIP project lapses for the last ten fiscal bienniums (FB 2001-03 through FB 2019-21) based on Bond Fund information from the Hawai'i Financial Accounting and Management Information System. The amounts in the worksheet reflect both general obligation bond (GOB) and State Educational Facilities Improvement Special Fund funded projects and are as of June 30, 2023. For the period:

- 16.0% of the CIP projects' net appropriation lapsed (\$909,929,351 divided by \$5,703,170,150).
- The lapsing percentage ranged by fiscal year from a high of 50.8% for Act 246, SLH 2006, to a low of 0.0% for Act 9, SLH 2019.

For the DOE's FB 2021-23 CIP projects, which are still active appropriations, but which lapse on June 30, 2024, net CIP project appropriations after transfers total \$990.0 million (\$424.3 million in FY 21-22 and \$565.7 million in FY 22-23), of which:

- \$34.2 million (or 3.5%) was expended;
- \$140.5 million (or 14.2%) was encumbered;

The Honorable Donovan M. Dela Cruz December 13, 2023 Page 2 of 3

- \$662.6 million (or 66.9%) was allotted but not expended or encumbered; and
- \$152.7 million (or 15.4%) was unallotted, as of June 30, 2023.

It should also be pointed out that the DOE overwhelmingly encumbers (96.6% for the past ten fiscal bienniums and 97.0% for FB 2021-23) its CIP project appropriations using the "claims/purchase order encumbrance" process rather than the contract encumbrance process.

The proposed early lapsing of DOE CIP projects reflects the initial outcome of a joint DOE/Department of Budget and Finance (B&F) effort to begin corrective actions to bring the DOE's CIP to a more realistic and department-wide requirements-based footing.

Over the past several months (see Attachment 2), the DOE and B&F have discussed the possibility of early lapsing certain DOE CIP and repair and maintenance (R&M) projects that could not be realistically undertaken before the upcoming statutory lapse date of June 30, 2024, due to various reasons (i.e., permitting and/or other required approvals, insufficient funding, lack of clear scope, insufficient time to procure and award contracts, etc.) as a first step in this process. The CIP listing was sent on November 27, 2023, and the R&M listing was sent on November 3, 2023, via email.

B&F is appreciative of the hard work and effort that the DOE has put into producing the proposed early lapse listings. We believe that it is a meaningful and worthwhile first step in helping to improve the DOE's CIP ensuring that projects can move forward and be completed quickly for the betterment of the State.

With respect to the proposed early lapsing of the Department of Land and Natural Resources' and University of Hawai'i's CIP projects, the two departments identified these projects as part of their CIP supplemental budget requests to the B&F.

As you are aware, the 2023 Maui Wildfires have adversely impacted the State's general fund financial plan in two ways:

- It has contributed to a significant decrease in projected general fund revenues as forecast by the Council on Revenues during its September 7, 2023 meeting; and
- It has caused significant increases due to the estimated expenses for response and recovery.

Although the proposed early CIP project lapse effort was not initially undertaken in response to the Wildfires, it will materially help to address these adverse impacts by reducing the amount of increase in GOB authorizations needed to fund the FY 24-25 Executive Supplemental CIP Budget and the attendant general fund debt service costs.

The Honorable Donovan M. Dela Cruz December 13, 2023 Page 3 of 3

If you need further information, please contact myself or Mr. Neal Miyahira of the Budget, Program Planning and Management Division at (808) 586-1530 or neal.h.miyahira@hawaii.gov.

Aloha,

LUIS P. SALAVERIA Director of Finance

Attachments

Attachment 1

Summary of DOE G.O. and State Educational Facilities Improvement Special Fund ("SEFISF") Appropriations, Expenditures, Lapses, and Encumbrances for FY 2002 to FY 2023

Act	Session Year	Fiscal Year	Total Appropriation	Total Transfers	Net Appropriation	Total Lapses	% Lapsed of Net Appropriation	Total Expenditures	% Expended of Net Appropriation	Total Appropriation Balance	Total Allotment Balance	Total Encumbrances/ Claims	Total Contracts Encumbered	Total Encumbrances/Claims and Contracts	% of Encumbrance Claims
259	2001	2002	222,550,000	(123,810,000)	98,740,000	13,034,506	13.2%	85,705,494	86.8%	-	-	-	-	-	N/A
316	2001	2002	-	278,342,562	278,342,562	1,201,701	0.4%	277,140,861	99.6%	-	_	-	-	-	N/A
177	2002	2003	244,195,000	(118,860,000)	125,335,000	23,804,366	19.0%	101,527,321	81.0%	-	-	-	3,313	3,313	0.0%
200	2003	2004	107,953,000	(34,672,562)	73,280,438	11,337,010	15.5%	61,943,428	84.5%	-	+	+	-		N/A
41	2004	2005	234,101,000	(100,000,000)	134,101,000	48,142,542	35.9%	85,958,458	64.1%	-	+	+	+	+	N/A
51	2004	2005	+	100,000,000	100,000,000	1,651,017	1.7%	98,348,983	98.3%	-	+	#	-	•	N/A
178	2005	2006	215,073,000	-	215,073,000	24,727,586	11.5%	190,213,461	88.4%	-	-	131,953	-	131,953	100.0%
160	2006	2007	155,627,000	-	155,627,000	29,139,451	18.7%	126,478,667	81.3%	-	=	8,883	-	8,883	100.0%
246	2006	2007	80,000,000	-	80,000,000	40,688,513	50.9%	39,295,612	49.1%	-	-	15,875	=	15,875	100.0%
213	2007	2008	292,608,000	+	292,608,000	78,076,312	26.7%	211,447,037	72.3%	+	-	3,084,652	-	3,084,652	100.0%
158	2008	2009	320,293,000	+	320,293,000	76,972,859	24.0%	243,224,462	75.9%	-	+	28,768	66,911	95,679	30.1%
162	2009	2010	241,691,000	-	241,691,000	24,119,260	10.0%	217,303,518	89.9%	-	_	268,222	-	268,222	100.0%
180	2010	2011	138,211,000	-	138,211,000	27,231,929	19.7%	110,383,052	79.9%	-		596,018		596,018	100.0%
164	2011	2012	151,738,000	1,000	151,739,000	23,703,648	15.6%	126,589,739	83.4%	-	-	1,445,612	ļ	1,445,612	100.0%
106	2012	2013	304,243,000	(1,441,850)	302,801,150	37,609,318	12.4%	263,554,704	87.0%	-	*	1,474,633	162,496	1,637,128	90.1%
134	2013	2014	257,420,000	-	257,420,000	15,389,366	6.0%	238,350,423	92.6%	-	-	3,645,931	34,280	3,680,211	99.1%
122	2014	2015	392,819,000	-	392,819,000	133,610,115	34.0%	248,442,063	63.2%	-	-	10,193,950	572,872	10,766,822	94.7%
119	2015	2016	289,643,000	-	289,643,000	34,517,649	11.9%	245,103,335	84.6%	-	-	9,962,109	59,908	10,022,016	99.4%
124	2016	2017	314,257,000	-	314,257,000	36,338,671	11.6%	267,432,416	85.1%	-	+	8,515,878	1,970,036	10,485,914	81.2%
49	2017	2018	459,130,000	-	459,130,000	42,847,866	9.3%	389,690,014	84.9%	-	-	26,526,737	65,382	26,592,119	99.8%
53	2018	2019	358,755,000	-	358,755,000	90,285,768	25.2%	207,590,181	57.9%	-	_	60,156,097	722,954	60,879,051	98.8%
9	2019	2020	-	617,000	617,000	-	0.0%	34,526	5.6%	-	-	582,474	-	582,474	100.0%
40	2019	2020	492,777,000	(55,000)	492,722,000	33,493,865	6.8%	242,160,572	49.1%	-	-	204,840,085	12,227,478	217,067,563	94.4%
6	2020	2021	413,235,000	(350,000)	412,885,000	58,581,425	14.2%	152,120,731	36.8%	+	1,861,751	197,463,552	2,857,541	200,321,093	98.6%
9	2020	2021	19,597,000	(2,517,000)	17,080,000	3,424,608	20.1%	8,422,662	49.3%	+	+	5,232,730	+	5,232,730	100.0%
Subtotal			5,705,916,000	(2,745,850)	5,703,170,150	909,929,351	16.0%	4,238,461,720	74.3%	- 1	1,861,751	534,174,158	18,743,170	552,917,328	96.6%
88	2021	2022	424,349,000		424,349,000	- 1	0.0%	30,415,401	7.2%	18,799,500	258,950,652	114,242,536	1,940,911	116,183,447	98.3%
248	2022	2023	566,765,000	(1,093,000)	565,672,000	-	0.0%	3,826,166	0.7%	133,880,000	403,633,217	22,107,617	2,225,000	24,332,617	90.9%
Subtotal			991,114,000	(1,093,000)	990,021,000	-	0.0%	34,241,568	3.5%	152,679,500	662,583,869	136,350,153	4,165,911	140,516,064	97.0%
Grand To	otal		6,697,030,000	(3,838,850)	6,693,191,150	909,929,351		4,272,703,288		152,679,500	664,445,620	670,524,311	22,909,081	693,433,392	

Data Source: FAMIS Bond Fund Extract as of 6/30/2023

Timeline of B&F & DOE Interactions on Proposed Early Lapsing of DOE G.O. CIP Projects

03.14.23:	DOE brings to B&F's attention the large backlog of DOE G.O. CIP projects and the possibility that a significant portion of these projects could lapse.
08.21.23:	B&F and DOE meeting on possibility of early lapsing DOE G.O. CIP projects that cannot be undertaken before the 06.30.24 lapse date.
09.28.23:	B&F and DOE meeting to discuss identifying potential DOE G.O. CIP projects for early lapsing.
09.29.23:	DOE provided a possible list of G.O. CIP projects for early lapsing on 06.30.24 – lapsing amounts range from \$834,696,192 to \$828,696,192.
10.05.23:	B&F and DOE meeting on potential early lapsing of DOE G.O. CIP projects – handout from DOE attached.
10.09.23:	B&F clarifies parameters for DOE G.O. CIP project early lapsing via email.
10.11.23:	DOE confirms amount of potential G.O. CIP project early lapsing of \$834,696,192 in email.
10.19.23:	B&F and DOE meeting DOE sends additional list of proposed G.O. CIP project early lapses from blanket CIP encumbrances of \$88,665,538.
10.27.23:	B&F and DOE meeting.
11.03.23:	DOE submits revised proposed G.O. CIP project early lapses (reduction from \$661,275,996 to \$610,852,594) and GF R&M project lapses (reduction from \$88,665,535 to \$68,516,055).
11.08.23:	B&F posts B&F recommendations on proposed DOE G.O. CIP project early lapsing of \$616,852,594.
<u>11.15.23:</u>	DOE submits an appeal to reduce proposed G.O. CIP project early lapses to \$277,875,823.
<u>11.17.23:</u>	DOE submits a revised appeal to reduce proposed G.O. CIP project early lapses to \$130,584,753.
<u>11.21.23:</u>	DOE creates a unified proposed G.O. CIP project early lapsing list that combines information from separate lists for presentation to the Legislature and incorporation in various budget documents.

B&F and DOE meeting to discuss what is happening with proposed G.O. .11.22.23: CIP project early lapsing -- B&F requires a minimum of \$400M G.O. CIP project early lapses for G.O. CIP, and of \$68M for GF R&M projects. 9:24am, DOE 1st submission to B&F of updated proposed G.O. CIP 11.24.23: project early lapsing of \$450,838,933. 12:00pm, DOE 1st submission to B&F retracted. 11.24.23: DOE 2nd submission to B&F of updated proposed G.O. CIP project early 11.27.23; lapsing of \$465,996,405. B&F posts Gov Decisions on proposed DOE G.O. CIP project early 11.28.23 lapsing of \$465,996,405. DOE notifies B&F of error in proposed DOE G.O. CIP project early lapsing -12.01.23; list – reduction from \$465,996,405 to \$441,081,823.

CIP Funds Breakdown LINK		Dropbox Excels <u>LINK</u>
Obligated CIP Funds	\$889,315,403.28	 Excel1 Construction Contracts \$391,961,144.76 = construction contracts to balance finish \$38,317,675.10 = contingency balance to finish \$47,913,776.75 = estimated shortfall to finish (construction management costs; escalation costs; change orders costs) Excel2 Blanket Encumbrances \$80,331,571.67 B&F - DOE lapse the blanket encumbrance 12.31.23
CIP Funds Lapsing 6/30/24 (unencumbered or no restrictions placed on the use of funds unspent)	\$834,696,192.21	 Excel3 FY 22-23 Appropriations Hard Lapse (stop work) B&F – DOE hard lapse the appropriations SLH24 Governor balance budget; Form S information
CIP Funds Lapsing 6/30/26 (unencumbered or no restrictions placed on the use of funds unspent)	\$348,745,727.92	
Total Unspent CIP Funds	\$2,072,757,323.41	

JOSH GREEN, M.D.

SYLVIA LUKE LIEUTENANT GOVERNOR

EMPLOYEES' RETIREMENT SYSTEM HAWAI'I EMPLOYER-UNION HEALTH BENEFITS TRUST FUND OFFICE OF THE PUBLIC DEFENDER



LUIS P. SALAVERIA

SABRINA NASIR DEPUTY DIRECTOR

ADMINISTRATIVE AND RESEARCH OFFICE BUDGET, PROGRAM PLANNING AND MANAGEMENT DIVISION FINANCIAL ADMINISTRATION DIVISION

OFFICE OF FEDERAL AWARDS MANAGEMENT

DEPARTMENT OF BUDGET AND FINANCE Ka 'Oihana Mālama Mo'ohelu a Kālā

P.O. BOX 150 HONOLULU, HAWAI'I 96810-0150

November 28, 2023

FINANCE MEMORANDUM

MEMO NO. 23-19

TO: All Department Heads

FROM: Luis P. Salaveria /s/

Director of Finance

SUBJECT: Governor's Decisions on FY 25 Supplemental Budget Requests

All appeals regarding the Department of Budget and Finance's (B&F) recommendations for each department's FY 25 Supplemental Budget requests for operations and capital improvement program (CIP) projects have been duly considered and reviewed by the Governor, his policy team and B&F. Consequently, the adjustment proposals that have been approved by the Governor and will be included in the Executive Supplemental Budget Request are reflected in the attached Governor's decisions.

Departments shall complete the necessary update of budget and program information to reflect all approved budget requests using the guidelines provided in Finance Memorandum (F.M.) No. 23-12, FY 25 Supplemental Budget Policies and Guidelines (Fiscal Biennium 2023-25). Due to the tight timetable to produce the FY 25 Executive Supplemental Budget, the following deadlines must be strictly adhered to:

- A. By <u>Friday</u>, <u>December 1, 2023</u>: The following updates must be completed <u>reflecting</u> the <u>Governor's final supplemental budget decisions</u>, including distribution of lump sum amounts to specific requests, as applicable. Totals by means of financing and cost element must match the grand totals on the Form B for the Governor's decisions.
 - 1. For all departments except the Department of Education (DOE), University of Hawai'i (UH), and Department of Transportation (DOT): All BJ Summary tables in eBUDDI.
 - 2. For DOE, UH, and DOT: Excel or other electronic files of the BJ Summary tables as authorized for submittal by B&F.

- 3. All departments: Budget Narratives updated in eBUDDI.
- 4. All departments: Tables P, Q, and R updated in eCIP.
- B. By <u>Friday</u>, <u>December 1</u>, <u>2023</u>: PDF file of Form DMC (additional requirement for deferred maintenance costs) and transmittal memoranda from the respective department head must be submitted from the department's designated email account to B&F at <u>DBF.DOCS@hawaii.gov</u>. The electronic (Excel) file of Form DMC must be transmitted to your B&F analyst.
- C. By <u>Friday, December 1, 2023</u>: Electronic (Excel) files of Forms A, A-Attachment, CIP Details, CIP Op, and CIP Op B, and PDF files of updated and signed Form PAB <u>reflecting the Governor's final supplemental budget decisions</u> must be transmitted to your B&F analyst.
- D. By <u>Friday</u>, <u>December 29</u>, <u>2023</u>: Updated BJ Details in eBUDDI <u>reflecting the Governor's final supplemental budget decisions</u> for all departments except DOE, UH, and DOT for which Excel or other electronic files are required.

Please notify your B&F analyst and Mr. Gregg Hirohata-Goto (gregg.h.hirohata-goto@hawaii.gov) via email when you have completed your eBUDDI and eCIP updates. Departments with their own budget systems shall transmit their electronic files to Mr. Hirohata-Goto. Questions regarding the required submittals may be directed to your B&F analyst.

Thank you for your prompt attention and understanding in this matter.

Attachment(s)

Form S - FY 25 Supplemental Date Prepared/Revised: 11/28/2023

FY 25 SUPPLEMENTAL BUDGET DEPARTMENT SUMMARY OF PROPOSED CIP LAPSES AND NEW CIP REQUESTS DEPARTMENT OF EDUCATION

PART	A: PRO	POSED L		Amo	ount		
Dept	Act/Yr	Item No.	Proj No.	Project Title and Reason for Lapsing	MOF	FY 24	FY 25
				GO Bond Lapses (see attached list)	С	610,852,594	
				TOTAL		610 852 504	_ '

TOTAL BY MOF

TOTAL

General Fund	Α	-	-
Special Funds	В	-	-
General Obligation Bonds	С	610,852,594	-
GO Bonds Reimbursable	D	-	-
Revenue Bonds	Ε	-	-
Federal Funds	Ν	-	-
Other Federal Funds	Ρ	-	-
Private Contributions	R	-	-
County Funds	S	-	-
Trust Funds	Τ	-	-
nterdepartmental Transfers	U	-	-
Federal Stimulus Funds	V	-	-
Revolving Funds	W	-	-
Other Funds	Χ	-	-

610,852,594

GOVERNOR'S DECISION FY 25 FY 24 FY 24 FY 25 465,996,405 465,996,405 - 465.996.405 465.996.405

465,996,405 465,996,405 465,996,405

465,996,405

PAR1						ACT 164, S	
Req	Dept	Prog ID	Proj No.	Project Title	MOF	FY 24	FY 25
		EDN100	10	LUMP SUM CIP - FEDERAL GRANTS,	С	25,600,000	36,000,000
		EDN100	10	LUMP SUM CIP - FEDERAL GRANTS,	Р	102,400,000	144,000,000
		EDN100	P11099	WAIPAHU INTERMEDIATE SCHOOL, OAHU	С	3,000,000	-
		EDN100	P18101	KAPAA HIGH SCHOOL, KAUAI	С	2,500,000	-
		EDN100	P18139	MCKINLEY HIGH SCHOOL, OAHU	С	7,000,000	-
		EDN100	P20026	ALIAMANU ELEMENTARY SCHOOL, OAHU	С	4,500,000	-
		EDN100	P20158	NANAKULI HIGH AND INTERMEDIATE	С	6,000,000	-
		EDN100	P21031	BALDWIN HIGH SCHOOL, MAUI	С	12,500,000	-
		EDN100	P21049	HONOKAA HIGH AND INTERMEDIATE	С	1,400,000	-
		EDN100	P21082	LINCOLN ELEMENTARY SCHOOL, OAHU	С	150,000	-
		EDN100	P21115	WAIPAHU ELEMENTARY SCHOOL, OAHU	С	4,500,000	-
		EDN100	P22028	BLANCHE POPE ELEMENTARY SCHOOL,	С	5,000,000	-
		EDN100	P22061	KIPAPA ELEMENTARY SCHOOL, OAHU	С	2,500,000	-
		EDN100	P22075	MOANALUA MIDDLE SCHOOL, OAHU	С	4,000,000	-
		EDN100	P23065	AIEA INTERMEDIATE SCHOOL, OAHU	С	500,000	-
		EDN100	P23091	MANOA ELEMENTARY SCHOOL, OAHU	С	500,000	-
		EDN100	P23108	CAMPBELL HIGH SCHOOL, OAHU	С	2,000,000	-
		EDN100	P23113	IAO INTERMEDIATE SCHOOL, MAUI	С	150,000	-
		EDN100	P24097	AHUIMANU ELEMENTARY SCHOOL, OAHU	С	680,000	-
		EDN100	P24098	AIEA HIGH SCHOOL, OAHU	С	7,000,000	-
		EDN100	P24101	ALIIOLANI ELEMENTARY SCHOOL, OAHU	С	1,000,000	-
		EDN100	P24102	ALVAH A SCOTT ELEMENTARY SCHOOL,	С	-	2,200,000
		EDN100	P24103	BALDWIN HIGH SCHOOL, MAUI	С	2,500,000	10,000,000
		EDN100	P24105	BENJAMIN PARKER ELEMENTARY SCHOOL,	С	3,500,000	-
		EDN100	P24108	ERNEST BOWEN DESILVA ELEMENTARY	C	3,000,000	-
		EDN100	P24109	HAKALAU ELEMENTARY SCHOOL, HAWAII	Α	80,000	-
		EDN100	P24110	HANA HIGH AND ELEMENTARY SCHOOL,	С	1,300,000	-
		EDN100	P24111	HIGHLANDS INTERMEDIATE SCHOOL, OAHU	C	2,200,000	-
		EDN100	P24112	HILO INTERMEDIATE SCHOOL, HAWAII	Ā	1,000,000	-
		EDN100	P24113	HOKULANI ELEMENTARY SCHOOL, OAHU	Α	650,000	-
		EDN100	P24113	HOKULANI ELEMENTARY SCHOOL, OAHU	C	1,350,000	-
		EDN100	P24114	HOLUALOA ELEMENTARY SCHOOL, HAWAII	Ā	250,000	-
		EDN100	P24117	ILIMA INTERMEDIATE SCHOOL, OAHU	C	2,500,000	-
		EDN100	P24118	JARRETT INTERMEDIATE SCHOOL, OAHU	Č	500,000	-
		EDN100	P24119	KAAAWA ELEMENTARY SCHOOL, OAHU	Ċ	3,000,000	-
		EDN100	P24120	KAAHUMANU ELEMENTARY SCHOOL, OAHU	Č	1,500,000	-
		EDN100	P24121	KAALA ELEMENTARY SCHOOL, OAHU	Č	4,300,000	-
		EDN100	P24122	KAHAKAI ELEMENTARY SCHOOL, HAWAII	Č	2,500,000	-
		EDN100	P24123	KAHUKU HIGH AND INTERMEDIATE	A	1,000,000	_
		EDN100	P24123	KAHUKU HIGH AND INTERMEDIATE	Ĉ	3,000,000	-
		EDN100	P24124	KAILUA HIGH SCHOOL, OAHU	Č	-	7,500,000
		EDN100	P24125	KAIMUKI HIGH SCHOOL, OAHU	Č	4,000,000	-
		EDN100	P24126	KAIMUKI MIDDLE SCHOOL, OAHU	A	50,000	_

	DEPARTME	NT REQUESTS			GOVERNO	R'S DECISION	
	QUESTS	SUPPLEMEN			QUESTS	SUPPLEMENT	
FY 24	FY 25	FY 24	FY 25	FY 24	FY 25	FY 24	FY 25
		25,600,000	36,000,000			25,600,000	36,000,000
		102,400,000	144,000,000			102,400,000	144,000,000
		3,000,000	-			3,000,000	-
		2,500,000	-			2,500,000	-
		7,000,000	-			7,000,000	-
		4,500,000	-			4,500,000	-
		6,000,000	-			6,000,000	-
		12,500,000	-			12,500,000	-
		1,400,000	-			1,400,000	-
		150,000	-			150,000	-
		4,500,000	-			4,500,000	-
		5,000,000	-			5,000,000	-
		2,500,000	-			2,500,000	-
		4,000,000	-			4,000,000	-
		500,000	-			500,000	-
		500,000	-			500,000	-
		2,000,000	-			2,000,000	-
		150,000	-			150,000	-
		680,000	-			680,000	-
		7,000,000	-			7,000,000	-
		1,000,000	-			1,000,000	-
		-	2,200,000			-	2,200,000
		2,500,000	10,000,000			2,500,000	10,000,000
		3,500,000	-			3,500,000	-
		3,000,000	-			3,000,000	-
		80,000	-			80,000	-
		1,300,000	-			1,300,000	-
		2,200,000	-			2,200,000	-
		1,000,000	-			1,000,000	-
		650,000	-			650,000	-
		1,350,000	-			1,350,000	-
		250,000	-			250,000	-
		2,500,000	-			2,500,000	_
		500,000	-			500,000	-
		3,000,000	-			3,000,000	_
		1,500,000	-			1,500,000	-
		4,300,000	-			4,300,000	-
		2,500,000	-			2,500,000	_
		1,000,000	-			1,000,000	_
		3,000,000				3,000,000	_
		- 1	7,500,000				7,500,000
		4,000,000	- 1,000,000			4,000,000	7,000,000
		50,000	——————————————————————————————————————		 	50,000	

								DEPARTMEN	IT REQUESTS			GOVERNOR	R'S DECISION	
PART					ACT 164, S		NEW RE	QUESTS	SUPPLEMEN			EQUESTS	SUPPLEMEN	
Req	Dept Prog ID	Proj No.		MOF	FY 24	FY 25	FY 24	FY 25	FY 24	FY 25	FY 24	FY 25	FY 24	FY 25
	EDN100 EDN100		KAIMUKI MIDDLE SCHOOL, OAHU KAISER HIGH SCHOOL, OAHU	C	805,000 2,500,000	-			805,000 2,500,000		-		805,000 2,500,000	-
	EDN100		KALIHI KAI ELEMENTARY SCHOOL, OAHU	Č	21,000				21,000				2,300,000	
	EDN100	P24130	KALIHI UKA ELEMENTARY SCHOOL, OAHU	Č	8,200,000	-			8,200,000	-			8,200,000	-
	EDN100		KAMEHAMEHA III ELEMENTARY SCHOOL,	Č	875,000	-			875,000	-			875,000	-
	EDN100	P24132	KANEOHE ELEMENTARY SCHOOL, OAHU	С	1,500,000	-			1,500,000	-			1,500,000	-
	EDN100		KANEOHE ELEMENTARY SCHOOL, OAHU	C	800,000	-			800,000	-			800,000	-
	EDN100 EDN100		KANOELANI ELEMENTARY SCHOOL, OAHU KAPAA ELEMENTARY SCHOOL, KAUAI	C	550,000 7,200,000				550,000	-			550,000	-
	EDN100	P24135 P24137	KAPALAMA ELEMENTARY SCHOOL, KAUAI KAPALAMA ELEMENTARY SCHOOL, OAHU	A	400,000				7,200,000 400,000				7,200,000 400,000	
	EDN100		KAUMUALII ELEMENTARY SCHOOL, KAUAI	A	3,000,000	_			3,000,000	-			3,000,000	-
	EDN100		KEALAKEHE ELEMENTARY SCHOOL, HAWAII		6,000,000	-			6,000,000	-			6,000,000	-
	EDN100	P24140	KEALAKEHE INTERMEDIATE SCHOOL,	С	5,000,000	-			5,000,000	-			5,000,000	-
	EDN100		KEKAHA ELEMENTARY SCHOOL, KAUAI	С	4,400,000	-			4,400,000	-			4,400,000	-
	EDN100	P24142	KING INTERMEDIATE SCHOOL, OAHU	C	400,000	-			400,000	-			400,000	-
	EDN100 EDN100	P24143 P24144	KING INTERMEDIATE SCHOOL, OAHU KING INTERMEDIATE SCHOOL, OAHU	C	1,460,000 680,000	-			1,460,000 680,000	-			1,460,000	-
	EDN100		KIPAPA ELEMENTARY SCHOOL, OAHU	Č	1,600,000	-			1,600,000				680,000 1,600,000	
	EDN100		KULA ELEMENTARY SCHOOL, MAUI	Č	7,000,000				7,000,000				7,000,000	
	EDN100		LAIE ELEMENTARY SCHOOL, OAHU	č	2,000,000	_			2,000,000	-			2,000,000	-
	EDN100	P24149	LANAI HIGH AND ELEMENTARY SCHOOL,	Č	2,500,000				2,500,000				2,500,000	
	EDN100	P24150	LANAI HIGH AND ELEMENTARY SCHOOL,	Α	-	5,000,000			-	5,000,000			-	5,000,000
	EDN100		LEILEHUA HIGH SCHOOL, ADMINISTRATION	C	18,000,000				18,000,000				18,000,000	
\vdash	EDN100		LEILEHUA HIGH SCHOOL, HUGH YOSHIDA	A	2,000,000	-			2,000,000	-			2,000,000	-
	EDN100 EDN100		LEILEHUA HIGH SCHOOL, HUGH YOSHIDA LIHIKAI ELEMENTARY SCHOOL, MAUI	C	1,630,000	650,000			1,630,000	650,000			1,630,000	650,000
	EDN100	P24153 P24154	LIHOLIHO ELEMENTARY SCHOOL, MAUI	A C	465,000	650,000			465,000	650,000			465,000	650,000
	EDN100	P24155	LINCOLN ELEMENTARY SCHOOL, OAHU	č	200,000				200,000	-			200,000	-
	EDN100	P24157	LINCOLN ELEMENTARY SCHOOL, OAHU	Č	130,000	-			130,000	-			130,000	-
	EDN100		LOKELANI INTERMEDIATE SCHOOL, MAUI	С	1,020,000	-			1,020,000	-			1,020,000	-
	EDN100		MAEMAE ELEMENTARY SCHOOL, OAHU	С	3,000,000	-			3,000,000	-			3,000,000	-
	EDN100		MAKALAPA ELEMENTARY SCHOOL, OAHU	С	1,900,000	-			1,900,000	-			1,900,000	-
	EDN100		MANANA ELEMENTARY SCHOOL, OAHU	Č	1,100,000	-			1,100,000	-			1,100,000	-
	EDN100 EDN100		MAUI HIGH SCHOOL, MAUI MCKINLEY HIGH SCHOOL, OAHU	C A	2,500,000 1,000,000	-			2,500,000 1,000,000	-		+	2,500,000 1,000,000	-
	EDN100		MCKINLEY HIGH SCHOOL, OAHU	A	1,000,000				1,000,000				1,000,000	
	EDN100		MILILANI HIGH SCHOOL, COVERED	C	6,000,000	_			6,000,000	-			6,000,000	_
	EDN100	P24168	MILILANI IKE ELEMENTARY SCHOOL, OAHU	Č	1,000,000	-			1,000,000	-			1,000,000	-
	EDN100		MOANALUA ELEMENTARY SCHOOL, OAHU	С	1,250,000	-			1,250,000	-			1,250,000	-
	EDN100		MOANALUA HIGH SCHOOL, OAHU	C	500,000	-			500,000	-			500,000	-
	EDN100 EDN100		MOANALUA HIGH SCHOOL, OAHU MOLOKAI COMPLEX AREA SCHOOLS,	Č	1,600,000	- - -			1,600,000	- - -			1,600,000	- - -
	EDN100		MOLOKAI COMPLEX AREA SCHOOLS, MOLOKAI MIDDLE SCHOOL, MOLOKAI	A C	1,090,000 2,000,000	5,420,000			1,090,000 2,000,000	5,420,000			1,090,000 2,000,000	5,420,000
	EDN100		NAALEHU ELEMENTARY SCHOOL, HAWAII	Ă	150,000				150,000	-			150,000	-
	EDN100		NANAIKAPONO ELEMENTARY SCHOOL,	A	85,000	-			85,000	-			85,000	-
	EDN100	P24177	NANAKULI ELEMENTARY SCHOOL, OAHU	Α	1,000,000	-			1,000,000	-			1,000,000	-
	EDN100		NEW OAHU BASEYARD, ACQUISITION, OAHU		19,000,000	-			19,000,000	-			19,000,000	-
\vdash	EDN100		NOELANI ELEMENTARY SCHOOL, OAHU	C	2,000,000	-			2,000,000	-			2,000,000	-
\vdash	EDN100 EDN100		NUUANU ELEMENTARY SCHOOL, OAHU NUUANU ELEMENTARY SCHOOL, OAHU	A	1,750,000 500,000	-			1,750,000 500,000		<u> </u>	+	1,750,000 500,000	-
	EDN100		PAHOA HIGH AND INTERMEDIATE SCHOOL,	C	1,200,000				1,200,000	<u>-</u> -			1,200,000	
	EDN100		PEARL CITY ELEMENTARY SCHOOL, OAHU	Č	1,400,000				1,400,000				1,400,000	-
	EDN100	P24185	PEARL CITY HIGH SCHOOL, OAHU	С	4,000,000	-			4,000,000	-			4,000,000	-
	EDN100		PEARL CITY HIGHLANDS ELEMENTARY	С	1,000,000	-			1,000,000	-			1,000,000	-
	EDN100		POHAKEA ELEMENTARY SCHOOL, OAHU	Č	200,000	-			200,000	-			200,000	-
-	EDN100		POMAIKAI ELEMENTARY SCHOOL, MAUI	A	- 200 000	650,000			200,000	650,000			- 200,000	650,000
 	EDN100 EDN100		PUOHALA ELEMENTARY SCHOOL, OAHU PUU KUKUI ELEMENTARY SCHOOL, MAUI	C	380,000 300,000	-			380,000 300,000	-			380,000 300,000	-
	EDN100		PUUHALE ELEMENTARY SCHOOL, OAHU	C	200,000				200,000	-			200,000	
	EDN100		RED HILL ELEMENTARY SCHOOL, OAHU	C	2,500,000				2,500,000				2,500,000	
	EDN100	P24193	SALT LAKE ELEMENTARY SCHOOL, OAHU	Α	650,000	-			650,000	-			650,000	-
	EDN100		SALT LAKE ELEMENTARY SCHOOL, OAHU	Α	-	600,000			-	600,000			-	600,000
\vdash	EDN100		STEVENSON MIDDLE SCHOOL, OAHU	C	10,000,000	-			10,000,000	-			10,000,000	-
-	EDN100 EDN100		STEVENSON MIDDLE SCHOOL, OAHU WAHIAWA ELEMENTARY SCHOOL, OAHU	C	300,000 4,300,000				300,000 4,300,000	<u>-</u> -	-		300,000 4,300,000	-
	EDN100		WAIAKEA INTERMEDIATE SCHOOL, HAWAII	C	3,500,000	-			3,500,000	-			3,500,000	-
	EDN100		WAIALUA HIGH AND INTERMEDIATE	A	5,500,000	750,000			3,300,000	750,000			3,300,000	750,000
	EDN100		WAIANAE ELEMENTARY SCHOOL, OAHU	C	1,250,000	-			1,250,000	- 30,000			1,250,000	-
	EDN100	P24201	WAIKIKI ELEMENTARY SCHOOL, OAHU	С	150,000	-			150,000	-			150,000	-
$\perp \perp \downarrow$	EDN100		WAIPAHU ELEMENTARY SCHOOL, OAHU	С	5,000,000	-			5,000,000	-			5,000,000	-
	EDN100		WAIPAHU HIGH SCHOOL, OAHU	A	1,000,000	-			1,000,000	-			1,000,000	-
-	EDN100 EDN100		WAIPAHU HIGH SCHOOL, OAHU WASHINGTON MIDDLE SCHOOL, OAHU	C	1,500,000 1,500,000				1,500,000 1,500,000	<u>-</u>	-	1	1,500,000 1,500,000	-
	EDN100		LUMP SUM - OFFICE OF INFORMATION	A	2,000,000	2,000,000			2,000,000	2,000,000			2,000,000	2,000,000
	LDN400	1 44033	JECIVII COIVI OLLICE OLLINI CINIVIATION		۷,000,000	۷,000,000			۷,000,000	۷,000,000	L	<u> </u>	<u> </u>	∠,∪∪∪,∪∪∪

									DEPARTMEN	T REQUESTS			GOVERNOR'S DECISION			
PART	B:					ACT 164,	SLH 2023	NEW RE	QUESTS	SUPPLEMEN	TAL TOTALS	NEW REQUESTS		SUPPLEMEN	TAL TOTALS	
		Prog ID	Proj No.	Project Title	MOF	FY 24	FY 25	FY 24	FY 25	FY 24	FY 25	FY 24	FY 25	FY 24	FY 25	
		EDN400	P24207	ALA WAI ELEMENTARY SCHOOL, OAHU	Α	1,500,000	-			1,500,000	-			1,500,000	-	
		EDN400	P24208	KAIMUKI HIGH SCHOOL, OAHU	С	1,100,000	-			1,100,000	-			1,100,000	-	
		EDN400	P24209	LINAPUNI ELEMENTARY SCHOOL, OAHU	С	160,000	-			160,000	-			160,000	-	
		EDN450	120024	EAST KAPOLEI HIGH SCHOOL, HOOPILI,	С	15,000,000	-			15,000,000	-			15,000,000	-	
		EDN450	P23181	NEW CENTRAL MAUI ELEMENTARY AND	С	10,000,000	-			10,000,000	-			10,000,000	-	
		EDN450	P24210	LILIUOKALANI CAMPUS, OAHU	С	100,000	-			100,000	-			100,000	-	
		EDN450	P24211	TEACHER HOUSING, VARIOUS STATEWIDE	Α			-	15,000,000	-	15,000,000			-	-	
	2	EDN100	3	LUMP SUM CIP - DEFERRED MAINTENANCE	Α	71,760,000	45,000,000			71,760,000	45,000,000			71,760,000	45,000,000	
	3	EDN100	4	LUMP SUM CIP - INSTRUCTIONAL,	С	2,500,000	11,000,000			2,500,000	11,000,000			2,500,000	11,000,000	
W	1	EDN100	101	Lump Sum CIP - Wildfires Recovery, Statewide	С	-	-		25,000,000	-	25,000,000					
M	2	EDN100	102	Lump Sum CIP - Major Repairs and	Α	-	-		95,000,000	-	95,000,000					
С	3	EDN100	103	Lump Sum CIP - Completion of Ongoing CIP	С	-	-		72,000,000	-	72,000,000					
Н	4	EDN100	009009	Lump Sum CIP - Health and Safety, Statewide	С	-	-		35,000,000	-	35,000,000					
		EDN100		Sewer system at King Kekaulike High School	С								10,000,000		10,000,000	
		EDN100		Elevator replacements and/or modernization	С										-	
С	5	EDN100	4A	Lump Sum CIP - Compliance, Statewide	С	-	-		43,000,000	-	43,000,000		26,000,000	-	26,000,000	
		EDN450		B&F Adjustment - Teacher Housing. CIP in	С					-	-		45,000,000	-	45,000,000	
		EDN100		Lump Sum CIP - Project Completion	С								49,000,000		49,000,000	
				TOTAL - NEW REQUESTS	;	504.271.000	270.770.000	-	285.000.000	504.271.000	555.770.000	-	130.000.000	504.271.000	400.770.000	
				BY MOF	•											
				General Fund	ΙА	91,915,000	60,070,000	-	110,000,000	91,915,000	170,070,000	-	-	91,915,000	60,070,000	
				Special Funds		-	-	-	-	-	-	-	-	-	-	
				General Obligation Bonds		309,956,000	66,700,000	-	175,000,000	309,956,000	241,700,000	-	130,000,000	309,956,000	196,700,000	
				GO Bonds Reimbursable		-	-	-	-	-	-	-	-	-	-	
				Revenue Bonds		-	-	-	-	-	-	-	-	-	-	
1 '	Category			Federal Funds		-	-	-	-	-	-	-	-	-	-	
	Vildfires F	•		Other Federal Funds	; P	102,400,000	144,000,000	-	-	102,400,000	144,000,000	-	-	102,400,000	144,000,000	
	•	/I for public or e	•	Private Contributions	; R	-	-	-	-	-	-	-	-	-	-	
C (Completio	n of Ongoing C	IP Project	County Funds	S	-	-	-	-	-	-	-	-	-	-	
н	lealth & S	Safety, Court Or	rders,	Trust Funds	; T	-	-	-	-	-	-	-	-	-	-	
			leral Mandates	Interdepartmental Transfers	. U	-	-	-	-	-	-	-	-	-	-	
E	E Energy Efficiency or Conservation Imprv. Federal Stimulus Funds		, V	-	-	-	-	-	-	-	-	-	-			
PF	Public Infr	astructure Impr	v.	Revolving Funds		-	-	-	-	-	-	-	-	-	-	
	Other Funds															
			_	TOTAL		504,271,000	270,770,000	-	285,000,000	504,271,000	555,770,000	-	130,000,000	504,271,000	400,770,000	

Job No.	School	Description	Proposed Status	Proposed Lapse Amount	Appropriated Amount
P24291-23	Washington Middle	PLANS, DESIGN, AND CONSTRUCTION TO MAINTAIN AND IMPROVE FACILITIES AND INFRASTRUCTURE, INCLUDING HAZARDOUS MATERIALS REMEDIATION; PROJECT MAY INCLUDE HEAT ABATEMENT OR COOLING PROJECTS; VENTILATION IMPROVEMENTS; GROUND AND SITE IMPROVEMENTS; EQUIPMENT AND APPURTENANCES.	Lapse	500,000	500,000
P51214-23	Wailuku Elem	DESIGN AND CONSTRUCTION FOR ELECTRICAL UPGRADE AND RELATED IMPROVEMENTS INCLUDING ENERGY CONSERVATION, LIGHTING, A/C, VENTILATION, ELECTRICAL AND UTILITY INFRASTRUCTURE, AND OTHER SYSTEMS; VENTILATION IMPROVEMENTS.	Lapse	2,850,000	2,850,000
P51219-23	lao Inter	Security Cams	Lapse	49,068	49,068
P61217-20	Various	CONSTRUCTION FOR ASSEMBLY AREA FANS.	Lapse	742,500	742,500
P74000-18	Moanalua High	86761 - MOANALUA HIGH SCHOOL, OAHU-CON	Lapse	874,768	874,768
P83223-23	Nanakuli Elem	Facil Improve	Lapse	237,000	237,000
P86224-23	Waipahu Elem	Classroom AC	Partial Lapse	14,000	130,000
P91235-23	Waiahole Elem	Playgrnd Equp	Lapse	514	514
Q11269-22	Hilo High	DESIGN AND CONSTRUCTION FOR MULTI-STORY PARKING STRUCTURE; GROUND AND SITE IMPROVEMENTS.	Lapse	7,440,000	7,440,000
Q12229-21	Honokaa Elem	DESIGN AND CONSTRUCTION FOR ARCHITECTURAL BARRIER REMOVAL.	Lapse	1,000,000	1,000,000
Q12230-21	Honokaa High & Inter	DESIGN AND CONSTRUCTION FOR ARCHITECTURAL BARRIER REMOVAL.	Lapse	3,904,838	3,904,838
Q12271-22	Honokaa High & Inter	DESIGN AND CONSTRUCTION FOR SCIENCE FACILITIES UPGRADES.	Lapse	1,341,796	1,341,796
Q13251-20	Kau High & Pahala Elem	87635 - KAU HIGH AND PAHALA ELEMENTARY, HI-CON	Partial Lapse	1,385,900	1,585,900
Q15001-14	Kealakehe Elem	86651 - KEALAKEHE ELEMENTARY SCHOOL, HI-CON	Lapse	300,000	300,000
Q17253-20	Hookena Elem	CONSTRUCTION FOR DRAINAGE IMPROVEMENTS AND DESIGN AND CONSTRUCTION FOR CAMPUS IMPROVEMENTS; PROJECT MAY INCLUDE OTHER RELATED IMPROVEMENTS; GROUND AND SITE IMPROVEMENTS; EQUIPMENT AND APPURTENANCES.	Lapse	465,450	465,450
Q17277-21	Kahakai Elem	PLANS DESIGN AND CONSTRUCTION FOR A ADA COMPLIANCE BRIDGE TO CONNECT BUILDING A AND BUILDING B; GROUND AND SITE IMPROVEMENTS; EQUIPMENT AND APPURTENANCES.	Lapse	2,500,000	2,500,000
Q18226-21	Pahoa High & Inter	Science Upgr	Lapse	3,500,000	3,500,000
Q18272-22	Pahoa High & Inter	DESIGN AND CONSTRUCTION FOR GIRLS ATHLETIC LOCKER ROOM.	Lapse	496,000	496,000
Q18273-22	Pahoa High & Inter	DESIGN AND CONSTRUCTION FOR CAMPUS COVERED WALKWAY; GROUND AND SITE IMPROVEMENTS; EQUIPMENT AND APPURTENANCES.	Lapse	1,829,368	1,829,368
Q18275-22	Pahoa Elem	DESIGN AND CONSTRUCTION FOR UPGRADES TO CLASSROOMS AND SUPPORT FACILITIES.	Lapse	1,983,800	1,983,800
Q21000-15	Farrington High	DESIGN AND CONSTRUCTION FOR PHASE TWO OF MASTER PLAN; FOR CONSTRUCTION OF NEW CLASSROOMS, MUSIC BUILDING, PHYSICAL EDUCATION FACILITIES, AND SCHOOL GYMNASIUM; GROUND AND SITE IMPROVEMENTS; EQUIPMENT AND APPURTENANCES.	Lapse	57,420,000	57,420,000
	Kapalama Elem	DESIGN AND CONSTRUCTION FOR ADA TRANSITION.	Lapse	1,485,000	1,485,000
	Fern Elem	86468 - FERN ELEMENTARY SCHOOL, OAHU-CON	Partial Lapse	616,118	916,118
	Linapuni Elem Kalakaua Middle	87683 - LINAPUNI ELEMENTARY SCHOOL, OAHU-CON DESIGN AND CONSTRUCTION FOR A NEW PORTABLE CLASSROOM; GROUND AND SITE IMPROVEMENTS; EQUIPMENT AND APPURTENANCES.	Partial Lapse Lapse	363,597 1,090,600	563,597 1,090,600
Q21262-22	Dole Middle	PLANS, DESIGN, CONSTRUCTION, AND EQUIPMENT FOR	Lapse	1,983,000	1,983,000
Q21268-20	Farrington High	DESIGN AND CONSTRUCTION TO REPLACE THE GYM BLEACHERS.	Partial Lapse	420,000	875,000
Q21305-21	Kapalama Elem	DESIGN AND CONSTRUCTION FOR A NEW PARKING WITH STUDENT DROP OFF; GROUND AND SITE IMPROVEMENTS; EQUIPMENT AND APPURTENANCES.	Lapse	693,000	693,000
Q21308-21	Kalihi Kai Elem	DESIGN AND CONSTRUCTION FOR REPAIRS AND IMPROVEMENTS TO THE PARKING LOT NEXT TO BUILDING K AND ADMIN BUILDING FRONTING KAUMUALII STREET; GROUND AND SITE IMPROVEMENTS; EQUIPMENT AND APPURTENANCES.	Lapse	440,000	440,000

Job No.	School	Description	Proposed Status	Proposed Lapse Amount	Appropriated Amount
Q21315-21	Dole Middle	PLANS, DESIGN, CONSTRUCTION AND EQUIPMENT FOR OUTDOOR COVERINGS FOR LEARNING AND MEETING SPACE, IMPROVEMENTS TO CAFETERIA TO INCLUDE STRUCTURAL REHABILITATION, REPLACEMENT OF WINDOWS, FURNITURE AND KITCHEN EQUIPMENT.	Lapse	1,459,792	1,459,792
Q22211-18	Roosevelt High	DESIGN AND CONSTRUCTION FOR NEW MUSIC FACILITIES WITH CLASSROOMS, PRACTICE ROOMS, TEACHER OFFICES, AND OTHER RELATED FACILITIES; GROUND AND SITE IMPROVEMENTS; EQUIPMENT AND APPURTENANCES; AND RELATED IMPROVEMENTS.	Lapse	17,106,899	17,106,899
Q22314-21	Pauoa Elem	PLANS, DESIGN, AND CONSTRUCTION TO MAINTAIN AND IMPROVE FACILITIES AND INFRASTRUCTURE, INCLUDING HAZARDOUS MATERIALS REMEDIATION; GROUND AND SITE IMPROVEMENTS; EQUIPMENT AND APPURTENANCES.	Lapse	1,153,350	1,153,350
Q22316-21	Nuuanu Elem	PLANS, DESIGN, CONSTRUCTION, AND EQUIPMENT FOR SCHOOL REPAIR, RENOVATION, REFURBISHMENT, NEW CONSTRUCTION, AND/OR IMPROVEMENT; GROUND AND SITE IMPROVEMENTS; EQUIPMENT AND APPURTENANCES.	Lapse	1,314,746	1,314,746
Q23000-18	McKinley High	DESIGN AND CONSTRUCTION FOR ATHLETIC COMPLEX IMPROVEMENTS, INCLUDING BLEACHERS, LOCKER ROOMS, STADIUM AND GENERAL FIELD LIGHTING, AND OTHER PE/ATHLETIC FACILITIES; GROUND AND SITE IMPROVEMENTS; EQUIPMENT AND APPURTENANCES.	Lapse	17,820,000	17,820,000
Q23214-19	Likelike Elem	DESIGN AND CONSTRUCTION FOR ADA TRANSITION.	Lapse	1,410,750	1,410,750
Q23264-20	Kauluwela Elem	86618 - KAULUWELA ELEMENTARY SCHOOL, OAHU-CON	Partial Lapse	1,808,438	1,958,438
Q23267-22	Keelikolani Middle	PLANS, DESIGN, CONSTRUCTION, AND EQUIPMENT FOR NEW BATHROOMS IN BUILDING D.	Lapse	100,000	100,000
Q23280-23	Lanakila Elem	Repr/Resrf Pkg	Lapse	700,000	700,000
Q24000-14	Washington Middle	DESIGN AND CONSTRUCTION OF A NEW BAND ROOM INCLUDING RENOVATION OF THE CURRENT BAND ROOM FOR OTHER CURRICULUMS; GROUND AND SITE IMPROVEMENTS; EQUIPMENT AND APPURTENANCES.	Lapse	7,920,000	7,920,000
Q24000-14	Washington Middle	PLANS AND DESIGN TO BUILD A 21ST CENTURY BAND ROOM; PROJECT MAY INCLUDE RELOCATION OF SEWER LINE AND REMOVAL OF TREES; GROUND AND SITE IMPROVEMENTS; EQUIPMENT AND APPURTENANCES.	Lapse	1,980,000	1,980,000
Q24001-18	Ala Wai Elem	DESIGN AND CONSTRUCTION FOR A COVERED PLAYCOURT; GROUND AND SITE IMPROVEMENTS; EQUIPMENT AND APPURTENANCES.	Lapse	4,276,510	4,276,510
Q24001-18	Ala Wai Elem	CONSTRUCTION FOR A COVERED PLAYCOURT; GROUND AND SITE IMPROVEMENTS; EQUIPMENT AND APPURTENANCES.	Lapse	294,000	294,000
Q24234-21	Kuhio Elem	CONSTRUCTION OF A COVERING FROM CAFETERIA TO H AND BUILDINGS.	Lapse	500,000	500,000
Q24258-22	Lunalilo Elem	DESIGN AND CONSTRUCTION FOR COVERED MULTIPURPOSE SPACE, CAMPUS SECURITY IMPROVEMENTS, AND GROUND AND INFRASTRUCTURE IMPROVEMENTS.	Lapse	3,320,000	3,320,000
Q24258-22	Lunalilo Elem	Multipurp Space and security improvements	Lapse	150,000	150,000
Q24306-21	Lunalilo Elem	DESIGN AND CONSTRUCTION FOR COVERED WALKWAYS; OTHER RELATED IMPROVEMENTS; GROUND AND SITE IMPROVEMENTS.	Lapse	668,250	668,250
Q25210-19	Wilson Elem	87844 - WILSON ELEMENTARY SCHOOL, OAHU-DES	Lapse	698	698
Q25269-20	Kalani High	DESIGN AND CONSTRUCTION TO REPLACE THE GYM BLEACHERS.	Partial Lapse	867,000	875,000
_ `	Kamiloiki Elem	86580 - KAMILOIKI ELEMENTARY SCHOOL, OAHU-CON	Partial Lapse	103,090	203,090
Q26265-22	Aina Haina Elem	DESIGN AND CONSTRUCTION FOR PARKING LOT EXPANSION; GROUND AND SITE IMPROVEMENTS; EQUIPMENT AND APPURTENANCES.	Lapse	881,651	881,651
Q41200-19	Kapaa High	86589 - KAPAA HIGH SCHOOL, KAUAI-CON	Partial Lapse	1,052,902	1,142,902
Q41200-19	Kapaa High	86588 - KAPAA HIGH SCHOOL, KAUAI-DES	Partial Lapse	76,206	176,206
	Kauai High	87641 - KAUAI HIGH SCHOOL, GYM ,KAUAI-CON	Partial Lapse	1,347,785	1,583,885
Q42205-18	Wilcox Elem	87812 - WILCOX ELEM, COVER P/U & D/O,KAUAI-DES	Lapse	61,536	61,536

Job No.	School	Description	Proposed Status	Proposed Lapse Amount	Appropriated Amount
Q42222-21	Koloa Elem	DESIGN AND CONSTRUCTION FOR VARIOUS PROJECTS; PROJECTS MAY INCLUDE PARKING LOT REPAIR, REROOFING, AND REPLACEMENT OF CEILING FANS; GROUND AND SITE	Lapse	851,118	851,118
		IMPROVEMENTS; EQUIPMENT AND APPURTENANCES.			
Q42241-22	Kauai High	DESIGN, CONSTRUCTION, AND EQUIPMENT FOR GYMNASIUM	Lapse	1,487,350	1,487,350
Q+22+1 22	indui mgm	IMPROVEMENTS, INCLUDING ONE OR MORE DIGITAL VIDEO	Lapse	1,407,550	1,407,330
		BOARDS, ADJUSTABLE LIGHTING, FLOOR STRIPING AND			
		PROTECTORS, REHABILITATION EQUIPMENT AND OTHER			
		IMPROVEMENTS; GROUND AND SITE IMPROVEMENTS;			
		EQUIPMENT AND APPURTENANCES.			
Q43201-19	Kekaha Elem	86658 - KEKAHA ELEMENTARY SCHOOL, KAUAI-CON	Partial Lapse	249,385	374,385
Q43212-21	Eleele Elem	PLANS, DESIGN, AND CONSTRUCTION FOR AIR CONDITIONING.	Lapse	1,402,780	1,402,780
Q51214-19	lao Inter	86504 - IAO INTERMEDIATE SCHOOL, MAUI-DES	Partial Lapse	16,818	36,818
Q51214 15 Q51216-19	Wailuku Elem	Ac Install	Partial Lapse	1,800,000	2,000,000
Q51216-19	Wailuku Elem	DESIGN, CONSTRUCTION, AND EQUIPMENT FOR THE	Lapse	2,000,000	2,000,000
Q31210 13	Wallaka Elem	INSTALLATION OF AIR CONDITIONING SYSTEMS CAMPUS-WIDE TO	Lapse	2,000,000	2,000,000
		AIR CONDITION WAILUKU ELEMENTARY SCHOOL; INCLUDING			
		ELECTRICAL SYSTEM UPGRADES; VENTILATION IMPROVEMENTS;			
		GROUND AND SITE IMPROVEMENTS; EQUIPMENT AND			
		APPURTENANCES.			
Q51227-20	Baldwin High		Lanco	F 771 700	E 771 700
Q51227-20	Baluwiii nigii	DESIGN AND CONSTRUCTION FOR PE AND ATHLETIC FACILITIES,	Lapse	5,771,700	5,771,700
		AND OTHER ATHLETICS IMPROVEMENTS; GROUND AND SITE			
054304.34	Mailulus Flans	IMPROVEMENTS; EQUIPMENT AND APPURTENANCES.	1	2.250.400	2.250.400
Q51281-21	Wailuku Elem	·	Lapse	2,258,196	2,258,196
054305.34	N. 1. 51	GROUND AND SITE IMPROVEMENTS.	l .	202.000	222.222
	Waihee Elem	DESIGN FOR COVERED PLAYGROUND.	Lapse	800,000	800,000
	Makawao Elem	86733 - MAKAWAO ELEMENTARY SCHOOL, MAUI-CON	Partial Lapse	99,088	199,088
	Paia Elem	86796 - PAIA ELEMENTARY SCHOOL, MAUI-CON	Lapse	16,830,000	16,830,000
	Kekaulike High	86664 - KEKAULIKE HIGH SCHOOL, MAUI-CON	Partial Lapse	307,810	657,810
	Kekaulike High	87660 - KEKAULIKE HIGH SCHOOL, MAUI-DES	Partial Lapse	478,136	628,136
	Kekaulike High	87558 - KEKAULIKE HIGH SCHOOL, MAUI-CON	Partial Lapse	436,000	936,000
Q53269-22	Pukalani Elem	DESIGN OF A NEW ADMINISTRATION-LIBRARY BUILDING, GROUND AND SITE IMPROVEMENTS; EQUIPMENT AND APPURTENANCES.	Lapse	24,674,000	24,674,000
052270.22		DESIGN OF A MEN AND TENUEDROSE COVERED BY AVCOURT	 -	4.055.500	4.055.500
Q53270-22	Pukalani Elem	DESIGN OF A NEW MULTIPURPOSE COVERED PLAYCOURT;	Lapse	4,955,500	4,955,500
		GROUND AND SITE IMPROVEMENTS; EQUIPMENT AND			
		APPURTENANCES.			
Q53278-22	Kekaulike High	DESIGN AND CONSTRUCTION FOR BAND ROOM MODERNIZATION;	Lapse	1,739,678	1,739,678
		GROUND AND SITE IMPROVEMENTS; EQUIPMENT AND			
		APPURTENANCES.			
Q53284-21	Kekaulike High	DESIGN AND CONSTRUCTION OF A BLACK BOX THEATER AND	Lapse	13,314,599	13,314,599
		SUPPORTING FUNCTIONS FOR EXISTING PERFORMING ARTS			
		CENTER; GROUND AND SITE IMPROVEMENTS; EQUIPMENT AND			
		APPURTENANCES.			
Q53285-22	Kula Elem	DESIGN AND CONSTRUCTION OF CAFETERIA AND WASTEWATER	Lapse	5,960,600	5,960,600
		IMPROVEMENTS AT KEOKAHA, GROUND AND SITE			
		IMPROVEMENTS; EQUIPMENT AND APPURTENANCES.			
Q54213-19	Lahainaluna High	86691 - LAHAINALUNA HIGH SCHOOL, MAUI-DES	Partial Lapse	178,200	278,200
Q54217-23	Kamehameha III Elem	PLANS, DESIGN, AND CONSTRUCTION FOR HEALTH AND SAFETY	Lapse	3,485,457	3,485,457
		AND OTHER RELATED IMPROVEMENTS.			
Q54218-20	Lahainaluna High	86688 - LAHAINALUNA HIGH SCHOOL, MAUI-CON	Partial Lapse	2,606,200	3,106,200
Q54218-20	Lahainaluna High	86687 - LAHAINALUNA HIGH SCHOOL, MAUI-DES	Partial Lapse	140,102	265,102
Q55003-18	Lokelani Inter	86710 - LOKELANI INTERMEDIATE SCHOOL, MAUI-CON	Partial Lapse	131,900	297,000
Q55235-21	Maui High	87702 - MAUI HIGH SCHOOL, MAUI-CON	Partial Lapse	1,231,652	1,431,652
Q55282-21	Maui Waena Inter	PLANS, DESIGN, AND CONSTRUCTION TO MAINTAIN AND	Lapse	2,355,800	2,355,800
		IMPROVE FACILITIES AND INFRASTRUCTURE, INCLUDING			
		HAZARDOUS MATERIALS REMEDIATION; PROJECT MAY INCLUDE			
		WHOLE SCHOOL RENOVATION; GROUND AND SITE			
		IMPROVEMENTS; EQUIPMENT AND APPURTENANCES.			
Q55288-21	Lahainaluna Complex (Teacher Housing)	PLANS, LAND, DESIGN, CONSTRUCTION AND EQUIPMENT FOR	Lapse	14,471,483	14,471,483
2-3-30 21	The second of th	TEACHER HOUSING IN LAHAINALUNA COMPLEX AREA; GROUND		-1,1,2,100	, ., _, .03
		AND SITE IMPROVEMENTS; EQUIPMENT AND APPURTENANCES.			
Q57224-20	Kaunakakai Elem	PLANS, DESIGN, CONSTRUCTION, AND EQUIPMENT FOR ROOF	Lapse	743,000	743,000
		REPLACEMENT AND INSTALL BLEACHERS.		.5,555	. 15,555
]	INFL FUCEINIFIAL VIAN HASTAFF DEFUCIEUS.	<u> </u>		

Job No.	School	Description	Proposed Status	Proposed Lapse Amount	Appropriated Amount
Q57281-22	Molokai High	PLANS, DESIGN, AND CONSTRUCTION FOR ATHLETICS AND PHYSICAL EDUCATION FACILITIES.	Lapse	3,026,000	3,026,000
Q71249-22	Aiea Inter	DESIGN AND CONSTRUCTION FOR OUTDOOR GATHERING AREA, INCLUDING STAGE, SEATING AND INFRASTRUCTURE; GROUND AND SITE IMPROVEMENTS; EQUIPMENT AND APPURTENANCES.	Lapse	1,720,000	1,720,000
Q71251-22	Aiea Elem	DESIGN, CONSTRUCTION AND EQUIPMENT FOR CAMPUS-WIDE COVERED WALKWAYS AND PARKING LOT SOLAR CANOPY; GROUND AND SITE IMPROVEMENTS.	Lapse	1,770,836	1,770,836
Q71252-22	Scott Elem	DESIGN AND CONSTRUCTION OF A NEW COMPUTER LAB, INSTALLATION OF A NEW KINDERGARTEN PLAYGROUND, AND CAMPUS-WIDE ELECTRICAL IMPROVEMENTS.	Lapse	1,140,100	1,140,100
Q71269-21	Aiea High	DESIGN AND CONSTRUCTION FOR A NEW STATE OF THE ART CULINARY PROGRAM AND A NEW MULTIPURPOSE ROOM IN THE CAFETERIA AND RENOVATION OF BUILDING C, ROOM 1 AND 2.	Lapse	6,200,000	6,200,000
Q71274-21	Webling Elem	DESIGN AND CONSTRUCTION FOR CAMPUS COVERED WALKWAYS; OTHER RELATED IMPROVEMENTS; GROUND AND SITE IMPROVEMENTS; EQUIPMENT.	Lapse	908,711	908,711
Q72203-18	Helemano Elem	PLANS, DESIGN, CONSTRUCTION AND EQUIPMENT FOR A NEW LIBRARY AND ADMINISTRATION BUILDING; GROUND AND SITE IMPROVEMENTS; EQUIPMENT AND APPURTENANCES.	Lapse	19,500,000	19,500,000
Q72207-19	Leilehua High	86696 - LEILEHUA HIGH SCHOOL, OAHU-CON	Partial Lapse	373,870	573,870
Q72217-19	Leilehua High	86700 - LEILEHUA HIGH SCHOOL, OAHU-CON	Partial Lapse	782,223	1,082,223
Q72238-22 Q72246-22	Leilehua High Iliahi Elem	Ath Facil Reno PLANS, DESIGN, CONSTRUCTION AND EQUIPMENT FOR EXPANSION OF THE ADMINISTRATION BUILDING; GROUND AND SITE IMPROVEMENTS; EQUIPMENT AND APPURTENANCES.	Lapse Lapse	3,100,000 3,469,350	3,100,000 3,469,350
Q73209-18	Mililani High	DESIGN AND CONSTRUCTION FOR ADMINISTRATION BUILDING EXPANSION; GROUND AND SITE IMPROVEMENTS; EQUIPMENT AND APPURTENANCES	Lapse	3,320,000	3,320,000
Q73244-22	Mililani Waena Elem	PLANS, DESIGNS, AND CONSTRUCTION FOR CAFETERIA EXPANSION, RENOVATION OF EXISTING SERVING KITCHEN INTO ADMINISTRATION SPACE AND OTHER SCHOOL IMPROVEMENTS; GROUND AND SITE IMPROVEMENTS; EQUIPMENT AND APPURTENANCES.	Lapse	6,289,482	6,289,482
Q73253-22	Mililani Uka Elem	DESIGN AND CONSTRUCTION FOR ADA IMPROVEMENTS FOR PUBLIC ACCOMMODATIONS; GROUND AND SITE IMPROVEMENTS; EQUIPMENT AND APPURTENANCES.	Lapse	995,850	995,850
Q73254-23	Various	PLANS, DESIGN, CONSTRUCTION AND EQUIPMENT FOR A LEILEHUA-MILILANI-WAIALUA COMPLEX AREA CENTRALIZED KITCHEN ON TMK: 7-1-002:004; 7-1-002:009; GROUND AND SITE IMPROVEMENTS; EQUIPMENT AND APPURTENANCES.	Lapse	34,682,000	34,682,000
Q73273-21	Kipapa Elem	DESIGN AND CONSTRUCTION FOR COVERED PLAYCOURT; OTHER RELATED IMPROVEMENTS; GROUND AND SITE IMPROVEMENTS; EQUIPMENT AND APPURTENANCES.	Lapse	2,494,800	2,494,800
Q74210-19	Moanalua Middle	86766 - MOANALUA MIDDLE SCHOOL, OAHU-CON	Partial Lapse	133,802	233,802
Q74231-20	Moanalua High	87721 - MOANALUA HIGH SCHOOL, OAHU-CON	Partial Lapse	650,000	850,000
Q74232-21	Red Hill Elem	DESIGN AND CONSTRUCTION FOR COVERED PLAYCOURT; GROUND AND SITE IMPROVEMENTS; EQUIPMENT AND APPURTENANCES.	Lapse	2,722,500	2,722,500
Q74232-21	Red Hill Elem	CONSTRUCTION FOR A COVERED PLAYCOURT; GROUND AND SITE IMPROVEMENTS; EQUIPMENT AND APPURTENANCES.	Lapse	686,000	686,000
Q74268-21	Moanalua Elem	DESIGN, CONSTRUCTION, AND EQUIPMENT FOR A MULTIPURPOSE INNOVATION CENTER, INCLUDING GROUND AND SITE IMPROVEMENTS, EQUIPMENT AND APPURTENANCES.	Lapse	3,633,703	3,633,703
Q74271-21	Salt Lake Elem	DESIGN, CONSTRUCTION FOR CAFETERIA STAGE IMPROVEMENTS AND AIR CONDITIONING; GROUND AND SITE IMPROVEMENTS; EQUIPMENT AND APPURTENANCES.	Lapse	1,237,500	1,237,500
Q74272-21	Moanalua Middle	PLANS, DESIGN, CONSTRUCTION, AND EQUIPMENT FOR A COVERED PLAY COURT; GROUND AND SITE IMPROVEMENTS; EQUIPMENT AND APPURTENANCES.	Lapse	2,965,000	2,965,000
Q75248-22	Radford High	DESIGN, CONSTRUCTION AND EQUIPMENT FOR RENOVATION AND MODERNIZATION OF THE BAND ROOM; GROUND AND SITE IMPROVEMENTS; EQUIPMENT AND APPURTENANCES.	Lapse	2,851,038	2,851,038

Job No.	School	Description	Proposed Status	Proposed Lapse Amount	Appropriated Amount
Q75275-21	Radford High	PLANS, DESIGN, CONSTRUCTION, AND EQUIPMENT TO RENOVATE WEIGHT ROOM.	Lapse	2,389,106	2,389,106
Q76246-23	Waialua High & Inter	Track/Fence	Lapse	1,404,000	1,404,000
Q76270-21	Waialua High & Inter	DESIGN AND CONSTRUCTION OF FACILITIES RENOVATIONS FOR STEM PROGRAM; GROUND AND SITE IMPROVEMENTS; EQUIPMENT AND APPURTENANCES.	Lapse	1,126,269	1,126,269
Q79245-22	High Core Central District	PLANS, DESIGN, CONSTRUCTION AND EQUIPMENT FOR A NEW BUILDING FOR THE HIGH CORE PROGRAM ON TMK 7-4-017:002; GROUND AND SITE IMPROVEMENTS; EQUIPMENT AND APPURTENANCES.	Lapse	11,492,427	11,492,427
Q81214-19	Campbell High	86437 - CAMPBELL HIGH SCHOOL, OAHU-CON	Partial Lapse	225,043	425,043
Q82000-16	East Kapolei High	PLANS FOR A NEW EAST KAPOLEI HIGH SCHOOL; GROUND AND SITE IMPROVEMENTS; EQUIPMENT AND APPURTENANCES.	Lapse	500,000	500,000
Q82277-22	Barbers Point Elem	DESIGN AND CONSTRUCTION FOR A NEW RESTROOM OR RESTROOMS TO SERVICE THE CAFETERIA; GROUND AND SITE IMPROVEMENTS; EQUIPMENT AND APPURTENANCES.	Lapse	595,500	595,500
Q83271-21	Nanaikapono Elem	PLANS, DESIGN, AND CONSTRUCTION FOR EXPANDING FOR CAFE BOYS AND GIRLS RESTROOM RENOVATION; GROUND AND SITE IMPROVEMENTS; EQUIPMENT AND APPURTENANCES.	Lapse	911,698	911,698
Q83276-22	Nanakuli High & Inter	DESIGN AND CONSTRUCTION FOR BASEBALL FIELD RENOVATION, INCLUDING ACCESSIBLE PATH AND BLEACHERS; GROUND AND SITE IMPROVEMENTS; EQUIPMENT AND APPURTENANCES.	Lapse	1,497,000	1,497,000
Q84206-18	Kanoelani Elem	87624 - KANOELANI ELEMENTARY SCHOOL, OAHU-CON	Partial Lapse	507,745	1,157,745
	Pearl City High	87750 - PEARL CITY HIGH SCHOOL, OAHU-CON	Partial Lapse	159,300	359,300
Q84213-19	Waiau Elem	87779 - WAIAU ELEMENTARY SCHOOL, OAHU-CON	Partial Lapse	339,000	1,089,000
Q84213-19	Waiau Elem	86948 - WAIAU ELEMENTARY SCHOOL, OAHU-CON	Partial Lapse	209,010	284,010
Q84215-19	Palisades Elem	DESIGN AND CONSTRUCTION FOR AN OUTDOOR COVERED PLAYCOURT.	Lapse	5,445,000	5,445,000
Q84222-21	Kanoelani Elem	Partial Lapse	436,000	836,000	
Q84238-20	Highlands Inter	86495 - HIGHLANDS INTERMEDIATE SCHOOL, OAHU-CON	Partial Lapse	3,283,085	3,583,085
Q84265-21	Waiau Elem	DESIGN AND CONSTRUCTION FOR A COVERED WALKWAY BETWEEN BUILDINGS; GROUND AND SITE IMPROVEMENTS; EQUIPMENT AND APPURTENANCES.	Lapse	2,212,730	2,212,730
Q84270-21	Pearl City High	DESIGN, CONSTRUCTION AND EQUIPMENT TO RENOVATE MEDICAL CLASSROOM; GROUND AND SITE IMPROVEMENTS; EQUIPMENT AND APPURTENANCES.	Lapse	1,412,812	1,412,812
Q84275-22	Kanoelani Elem	DESIGN AND CONSTRUCTION FOR A NEW PORTABLE; GROUND AND SITE IMPROVEMENTS; EQUIPMENT AND APPURTENANCES.	Lapse	1,188,000	1,188,000
Q85210-19	Waianae Inter	86869 - WAIANAE INTERMEDIATE SCHOOL, OAHU-CON	Partial Lapse	101,500	351,500
Q85221-21	Makaha Elem	87694 - MAKAHA ELEMENTARY SCHOOL, OAHU-CON	Partial Lapse	393,706	793,706
Q85248-20	Kamaile Academy	87846 - KAMAILE ACADEMY PUBL CHRTER SCH,OAHU-CON	Partial Lapse	177,000	477,000
Q85267-21	Maili Elem	DESIGN AND CONSTRUCTION FOR PARKING LOT IMPROVEMENTS AND ADDITIONAL PARKING STALLS; GROUND AND SITE IMPROVEMENTS; EQUIPMENT AND APPURTENANCES.	Lapse	460,000	460,000
Q85293-23	Waianae High	Mrn Sci Lrg Ctr	Lapse	2,000,000	2,000,000
Q86001-18	Ahrens Elem	DESIGN AND CONSTRUCTION FOR NEW CLASSROOM BUILDING; GROUND AND SITE IMPROVEMENTS; EQUIPMENT AND APPURTENANCES.	Lapse	22,540,000	22,540,000
Q86204-18	Kaleiopuu Elem	87611 - KALEIOPUU ELEMENTARY SCHOOL, OAHU-CON	Partial Lapse	2,057,921	2,557,921
Q86207-21	Honowai Elem	87583 - HONOWAI ELEMENTARY SCHOOL, OAHU-CON	Lapse	403,300	403,300
Q86213-18	Ahrens Elem	86424 - AUGUST AHRENS ELEMENTARY SCH,OAHU-CON	Partial Lapse	470,800	670,800
Q86263-21 /	Waipahu High	CONSTRUCTION FOR THE INTEGRATED ACADEMY FACILITY; INCLUDING RENOVATIONS AND RELOCATION FOR THE ACADEMIC HEALTH CENTER; AND OTHER RELATED IMPROVEMENTS; GROUND AND SITE IMPROVEMENTS; EQUIPMENT AND APPURTENANCES.	Partial Lapse	14,775,404	22,375,404
Q86264-21	Kaleiopuu Elem	PLANS, DESIGN, AND CONSTRUCTION TO MAINTAIN AND IMPROVE FACILITIES AND INFRASTRUCTURE, INCLUDING HAZARDOUS MATERIALS REMEDIATION; PROJECT MAY INCLUDE REPAIR, REPLACEMENT, OR NEW CONSTRUCTION OF ROOF/RE-ROOF; PROJECT MAY INCLUDE WHOLE SCHOOL RENOVATION; GROUND AND SITE IMPROVEMENTS; EQUIPMENT AND APPURTENANCES.	Lapse	1,869,720	1,869,720

Revised DOE Proposed Early Lapsing (as of 11/27/23)

Job No.	School	Description	Proposed Status	Proposed Lapse Amount	Appropriated Amount
Q86278-22	Ahrens Elem	DESIGN AND CONSTRUCTION FOR PHASE TWO OF THE WHOLE	Lapse	1,089,000	1,089,000
		SCHOOL RENOVATION, AND IMPROVEMENTS; GROUND AND SITE			
		IMPROVEMENTS; EQUIPMENT AND APPURTENANCES.			
Q91000-17	Kapunahala Elem	87431 - KAPUNAHALA ELEMENTARY SCHOOL, OAHU-CON	Partial Lapse	258,500	458,500
Q91200-18	Parker Elem	86433 - BENJAMIN PARKER ELEMENTARY SCH,OAHU-CON	Partial Lapse	99,984	199,984
Q91203-18	Castle High	86112 - CASTLE HIGH SCHOOL, OAHU-CON	Partial Lapse	98,716	198,716
Q91206-19	Heeia Elem	86489 - HEEIA ELEMENTARY SCHOOL, OAHU-CON	Partial Lapse	12,515	112,515
Q91208-19	Kapunahala Elem	87434 - KAPUNAHALA ELEMENTARY SCHOOL, OAHU-CON	Partial Lapse	245,465	345,465
Q93205-19	Kailua High	DESIGN, CONSTRUCTION, AND EQUIPMENT FOR INSTALLATION OF BASEBALL INFIELD TURF, BASELINES, AND OTHER RELATED IMPROVEMENTS.	Lapse	1,350,000	1,350,000
Q93215-21	Maunawili Elem	87712 - MAUNAWILI ELEMENTARY SCHOOL, OAHU-CON	Partial Lapse	292,384	392,384
Q93233-22	Maunawili Elem	DESIGN AND CONSTRUCTION FOR COVERED OUTDOOR LEARNING SPACES; GROUND AND SITE IMPROVEMENTS; EQUIPMENT AND APPURTENANCES.	Lapse	1,487,200	1,487,200
Q93233-22	Maunawili Elem	DESIGN AND CONSTRUCTION FOR A COVERED COURTYARD; GROUND AND SITE IMPROVEMENTS; EQUIPMENT AND APPURTENANCES.	Lapse	884,725	884,725
NULL	Aiea High	DESIGN AND CONSTRUCTION FOR GYM IMPROVEMENTS AND HEAT ABATEMENT; VENTILATION IMPROVEMENTS.	Lapse	230,000	230,000
NULL	Central Maui Elem & Middle	PLANS FOR A NEW CENTRAL MAUI ELEMENTARY AND MIDDLE SCHOOL CAMPUS; GROUND AND SITE IMPROVEMENTS; EQUIPMENT AND APPURTENANCES.	Lapse	500,000	500,000
NULL	Hookena Elem	CONSTRUCTION AND EQUIPMENT FOR HEAT MITIGATION; VENTILATION IMPROVEMENTS; GROUND AND SITE IMPROVEMENTS; EQUIPMENT AND APPURTENANCES.	Lapse	100,000	100,000
NULL	Keaau High	DESIGN AND CONSTRUCTION FOR CAMPUS-WIDE RE-WIRING OF FIRE ALARMS; GROUND AND SITE IMPROVEMENTS; EQUIPMENT AND APPURTENANCES.	Lapse	175,000	175,000
NULL	Keaau Middle	DESIGN AND CONSTRUCTION FOR CAMPUS REPAIR FIRE ALARM SYSTEM; GROUND AND SITE IMPROVEMENTS; EQUIPMENT AND APPURTENANCES.	Lapse	90,000	90,000
0	Various	86992 - EARLY LEARNING	Lapse	770,603	770,603
		TOTAL		465,996,405	483,811,605

Form S - FY 25 Supplemental Date Prepared/Revised: 11/28/2023

FY 25 SUPPLEMENTAL BUDGET DEPARTMENT SUMMARY OF PROPOSED CIP LAPSES AND NEW CIP REQUESTS DEPARTMENT OF LAND AND NATURAL RESOURCES

PART Dept		OPOSED L	APSES		,	Amo	unt
Pri		Item No.	Proj No.	Project Title and Reason for Lapsing	MOF	FY 24	FY 25
1	88/21	26-K6	E00E	WAIKIKI MASTER PLAN IMPR, OAHU-	С		3,150,000
				Construction funds for the improvement and			
				stabilization of the Sheraton-Halekulani Sector to			
				accommodate future sea level rise are			
				insufficient to complete the project. The total			
				project cost is currently unknown.			
				Reauthorization of funds for this project is not			
				being requested at this time, and a new request			
				will be made once the department has a clearer			
				estimate of the project cost.			
1	248/22	26-K6	E00E	WAIKIKI MASTER PLAN IMPR, OAHU-	С		1,700,000
				Construction funds for the improvement and			
				stabilization of the Sheraton-Halekulani Sector to			
				accommodate future sea level rise are			
				insufficient to complete the project. The total			
				project cost is currently unknown.			
				Reauthorization of funds for this project is not			
				being requested at this time, and a new request			
				will be made once the department has a clearer			
				estimate of the project cost.			
1	248/22	26-K6	E00E	WAIKIKI MASTER PLAN IMPR, OAHU	R		3,000,000
1	248/22		E00E	WAIKIKI MASTER PLAN IMPR, OAHU	Т		3,500,000
2	248/22	26-G1.01	P23192	Moanalua Gardens Foundation - MGF to request	C		350,000
				funds from the Leg for FY25 for the project with			
				the necessary Chapter 42F appropriation			
				language.			
}	248/22	26-H13	P22123	KAWAIHAE NORTH SMALL BOAT HARBOR,	С		8,000,000
				HAWAII. Lapse and reappropriate the funds with			
				the construction cost element in FY 25.			
					\vdash		
				TOTAL	╚	- 1	19,700,000
				BY MOF		·	
				General Fund	Α	-	-
				Special Funds	В	-	-
				General Obligation Bonds		-	13,200,000
				GO Bonds Reimbursable		-	-
				Revenue Bonds		-	-
				Federal Funds		-	-
				Other Federal Funds Private Contributions	P R	-	3,000,000
				County Funds		-	5,000,000
				Trust Funds		-	3,500,000
				Interdepartmental Transfers		-	-
				Federal Stimulus Funds		-	-
				Revolving Funds		-	-
				Other Funds		-	-
				TOTAL		-	19,700,000

	GOVERNOR	'S DECISION	
FY 24	FY 25	FY 24	FY 25
			3,150,000
-			1,700,000
			1,700,000
			3,000,000 3,500,000 350,000
			350,000
			8,000,000
			8,000,000
_	-	-	19,700,000
-	-	-	-
-	-	-	13,200,000
-	-	-	-,,
-	-	-	-
-	-	-	3,000,000
-	-	-	-
-	-	-	3,500,000
-	-	-	-
-	-	-	-

19,700,000

FORM S Page 1 of 8 LNR

19,700,000

D.					1	AOT 404	EL II 2022	NEW DE	DEPARTMENT	T REQUESTS	TAL TOTAL O	NEW D	GOVERNOR'	S DECISION	TAL TOTALO
PART Req	B: Dept			T		ACT 164,	SLH 2023	NEW RE	QUESIS	SUPPLEMEN	IAL IOTALS	NEW RI	QUESTS	SUPPLEMEN	IAL IOIALS
Cat	Pri	Prog ID LNR806	Proj No.	Project Title B&F adjustment: Renovations, repairs and maintenance, and improvements at State Parks, Statewide	MOF C	FY 24	FY 25	FY 24	FY 25	FY 24	FY 25 -	FY 24	FY 25 15,000,000	FY 24 -	FY 25 15,000,000
W	1	LNR801	B46A	LAHAINA SMALL BOAT HARBOR, LUMP SUM IMPROVEMENTS FOR WILDFIRE DAMAGES, MAUI	С			-	29,000,000	-	29,000,000		-	-	-
W	2	LNR402	D259	WEST MAUI AND UPCOUNTRY FIRE SUPPRESSION DIP TANKS (6), MAUI	С			-	360,000	-	360,000		360,000	-	360,000
W	3	LNR806	H66C	STATE PARKS HAZARD MITIGATION, LUMP SUM, STATEWIDE	С			-	8,500,000	-	8,500,000			-	-
HW	4	LNR172	D250	HALE PIULA WATERTANK REPLACEMENT & CLEAN UP, HAWAII	С			-	5,000,000	-	5,000,000			-	-
W	5	LNR402	D119	WEST MAUI AND UPCOUNTRY FIRE PREVENTION AND EROSION CONTROL, MAUI	С			-	2,000,000	-	2,000,000		2,000,000	-	2,000,000
PW	6	LNR172	D11A	ACCESS IMPROVEMENTS FOR MAKAWAO FOREST RESERVE ROAD DRAINAGE, MAUI	С			-	975,000	-	975,000			-	-
W	7	LNR101	E01I	PUBLIC LAND TRUST INFORMATION SYSTEM (PLTIS) UPDATE, STATEWIDE	В			-	900,000	-	900,000			-	-
Н	8	LNR101	E01J	SHANGRI LA BREAKWATER REMOVAL, OAHU	С			-	700,000	-	700,000		700,000	-	700,000
С	9	LNR802	A01	EAST HAWAII HISTORIC PRESERVATION CENTER, HAWAII	С			-	350,000	-	350,000			-	-
С	10	LNR401	C01H	FACILITY RENOVATION AT THE ANUENUE FISHERIES RESEARCH CENTER (ARFC) ON SAND ISLAND, OAHU	С			-	2,650,000	-	2,650,000			-	-
Н	11	LNR405	A05	DOCARE HAWAII BRANCH OFFICE BUILDING RENOVATION, HAWAII	С			-	400,000	-	400,000			-	-
Н	12	LNR405	A04	DOCARE MAUI BRANCH OFFICE BUILDING RENOVATION, MAUI	С			-	800,000	-	800,000			-	-
MHC P	13	LNR806	H67C	STATE PARKS INFRASTRUCTURE AND PARK IMPROVEMENTS, LUMP SUM, STATEWIDE (FF)	С			-	10,000,000	-	10,000,000			-	-
MHC P	13	LNR806	H67C	STATE PARKS INFRASTRUCTURE AND PARK IMPROVEMENTS, LUMP SUM, STATEWIDE (FF)	N			-	500,000	-	500,000			-	-
М	14	LNR402	D112	HILO OFFICE ROOF REPLACEMENT, HAWAII	С			-	265,000	-	265,000		265,000	-	265,000

PAR	ГВ:				Т	ACT 164,	SLH 2023	NEW RE	DEPARTMEN QUESTS	T REQUESTS SUPPLEMEN	TAL TOTALS	NEW RE	GOVERNOR QUESTS	'S DECISION SUPPLEMEN	TAL TOTALS
Req	Dept														
Cat	Pri	Prog ID	Proj No.	Project Title	MOF	FY 24	FY 25	FY 24	FY 25	FY 24	FY 25	FY 24	FY 25	FY 24	FY 25
P	15	LNR172	D147	KAWAIKOI STREAM CROSSING, KAUAI	C			-	600,000	-	600,000			-	-
M	16	LNR172	D235	EWA FOREST RESERVE ACCESS ROAD IMPROVEMENT, OAHU	С			-	100,000	-	100,000			-	-
Р	17	LNR407	D108	MAUI RARE SPECIES EXTINCTION PREVENTION FENCES, MAUI	С			-	750,000	-	750,000			-	-
Н	18	LNR402	D248	REPAIR/REPLACE MAKAMAKAOLE PREDATOR PROOF FENCE UNITS, MAUI	С			-	800,000	-	800,000			-	-
Р	19	LNR407	D258	ELECTRIC VEHICLE CHARGING STATIONS, HAWAII	С			-	250,000	-	250,000			-	-
Р	20	LNR172	D04D	PUAAHALA AND MAKOLELAU AHUPUA'A RESOURCE PROTECTION, MOLOKAI	С			-	820,000	-	820,000			-	-
М	21	LNR402	D182	MAUI BIRD CONSERVATION CENTER REPAIRS AND RENOVATION, MAUI	С			-	260,000	-	260,000			-	-
Н	22	LNR101	E01K	LOWER KAPAHI RESERVOIR REMOVAL, KAUAI	С			-	3,000,000	-	3,000,000			-	-
С	23	LNR101	E01L	EAST KAPOLEI TRANSIT ORIENTED DEVELOPMENT PROJECT, OAHU	В			-	500,000	-	500,000		500,000	-	500,000
E	24	LNR401	C01I	ANUENUE FISHERIES RESEARCH CENTER (AFRC) - PHOTOVOLTAIC SYSTEM, OAHU	С			-	250,000	-	250,000			-	-
E	25	LNR401	C01J	ANUENUE FISHERIES RESEARCH CENTER (AFRC) - SEWER SYSTEM, OAHU	С			-	350,000	-	350,000			-	-
MCP	26	LNR806	F14B	KEALAKEKUA BAY STATE HISTORICAL PARK MASTER PLAN IMPLEMENTATION, HAWAII	С			-	2,000,000	-	2,000,000			-	-
Р	27	LNR172	D238	EROSION AND HAZARD MITIGATION NEAR PUBLIC INFRASTRUCTURE, KAUAI	С			-	100,000	-	100,000			-	-
PI	28	LNR172	D213	KAMEHAMENUI RESOURCE PROTECTION, MAUI	С			-	820,000	-	820,000			-	-
HW	29	LNR402	D09C	WEST HAWAII WATER INFRASTRUCTURE FOR FIRE SUPPRESSION, HAWAII	С			-	1,871,000	-	1,871,000			-	-
Р	30	LNR804	D179	AWA AWA PUHI TRAIL HEAD PARKING LOT EXPANSION, KAUAI	С			-	300,000	-	300,000			-	-

PART	B:				Т	ACT 164,	SLH 2023	NEW RE	DEPARTMEN QUESTS	T REQUESTS SUPPLEMEN	TAL TOTALS	NEW RE	GOVERNOR QUESTS	'S DECISION SUPPLEMEN	TAL TOTALS
Req	Dept														
M M	Pri 31	Prog ID LNR407	Proj No. D131	MOLOKAI BASEYARD IMPROVEMENTS, MOLOKAI	MOF C	FY 24	FY 25	FY 24	FY 25 200,000	FY 24	FY 25 200,000	FY 24	FY 25	FY 24	FY 25
М	32	LNR402	D199	DOFAW MAUI DISTRICT BASEYARD CONSTRUCTION AND RENOVATION, MAUI	С			-	15,000,000	-	15,000,000		-	-	-
М	33	LNR172	D178	WAIHOU SPRINGS ROAD ACCESS MAJOR REPAIR, MAUI	С			-	50,000	-	50,000			-	-
Р	34	LNR101	E01M	DLNR LAND DIVISION OFFICE RENOVATIONS, OAHU	В			-	1,040,000	-	1,040,000			-	-
Р	35	LNR405	A06	DOCARE OAHU SUBSTATION, OAHU	С			-	1,000,000	-	1,000,000			-	
MHC P	36	LNR806	H69A	STATE PARKS HISTORICAL AND CULTURAL RESOURCE PROTECTION, LUMP SUM, STATEWIDE (FF)	С			-	4,500,000	-	4,500,000			-	-
MHC P	36	LNR806	H69A	STATE PARKS HISTORICAL AND CULTURAL RESOURCE PROTECTION, LUMP SUM, STATEWIDE (FF)	N			-	500,000	-	500,000			-	-
М	37	LNR402	D113	HILO BASEYARD ASPHALT REPAIR AND SEALING, HAWAII	С			-	200,000	-	200,000			-	-
MVV	38	LNR172	D08I	MOKULEIA FOREST RESERVE ACCESS ROAD IMPROVEMENTS, OAHU	С			-	125,000	-	125,000			-	-
MW	39	LNR402	D05G	DOFAW OAHU BASEYARD IMPROVEMENTS, OAHU	С			-	1,200,000	-	1,200,000			-	-
М	40	LNR172	D262	DOFAW BASEYARD IMPROVEMENTS, KAUAI	С			-	1,200,000	-	1,200,000			-	-
М	41	LNR172	D152	DOFAW KAUAI BASEYARD (WEST) FENCING FOR HEAVY EQUIPMENT STORAGE, KAUAI	С			-	400,000	-	400,000			-	-
MW	42	LNR172	D173	MOLOKAI FOREST RESERVE ACCESS ROAD MAJOR REPAIR, MOLOKAI	С			-	150,000	-	150,000			-	-
М	43	LNR407	D260	OLINDA FERN AND SNAIL PROPAGATION FACILITY, MAUI	С			-	317,000	-	317,000			-	-
Н	44	LNR172	D261	PUU O'O FOREST RESTORATION AND FENCING HAWAII	С			-	850,000	-	850,000			-	-
М	45	LNR407	D123	HILO BASEYARD HANGAR IMPROVEMENTS, HAWAII	С			-	250,000	-	250,000			-	-

PART	B:				П	ACT 164,	SLH 2023	NEW RE	DEPARTMEN QUESTS	T REQUESTS SUPPLEMEN	TAL TOTALS	NEW RE	GOVERNOR'	S DECISION SUPPLEMEN	TAL TOTALS
Req	Dept														
Cat	Pri	Prog ID	Proj No.	Project Title	MOF	FY 24	FY 25	FY 24	FY 25	FY 24	FY 25	FY 24	FY 25	FY 24	FY 25
H	46	LNR407	D255	WAIMEA ANNEX BASEYARD , HAWAII	C				500,000	-	500,000			-	
HS	47	LNR172	D08K	HELEMANO FOREST RESERVE MANAGEMENT PLAN IMPLEMENTATION, OAHU	С			-	500,000	-	500,000			-	-
Р	48	LNR172	D187	KAUAI SHELTER REPAIRS AND INSTALLATION, KAUAI	С			-	100,000	-	100,000			-	-
M	49	LNR407	D10D	PUA LOKE BASEYARD CONFERENCE ROOM, TRAINING CENTER AND OFFICE SPACE, KAUAI	С			-	400,000	-	400,000			-	-
М	50	LNR407	D10C	KOKEE MID-ELEVATION FACILITIES WATER SYSTEM AND NURSERY IMPROVEMENTS, KAUAI	С			-	75,000	-	75,000			-	-
Р	51	LNR402	D137	POUHALA MARSH RESTORATION PROJECT, OAHU	С			-	600,000	-	600,000			-	-
Н	52	LNR172	D228	KONA STORM KULA FOREST TRAIL REPAIR, MAUI	С			-	800,000	-	800,000			-	-
PW	53	LNR402	D05D	WAIMEA BASEYARD OFFICE, PLANNING, DESIGN, CONSTR, HAWAII	С			-	25,000,000	-	25,000,000			-	-
HC	54	LNR101	E01N	DEMOLITION AND REMOVAL OF EXISTING IMPROVEMENTS (UNCLE BILLY'S), HILO, HAWAII	С			-	6,100,000	-	6,100,000		6,100,000	-	6,100,000
М	55	LNR908	J00C	KAHO'OLAWE RESTORATION AND RESILIENCE CENTER	С			-	4,250,000	-	4,250,000			-	-
Р	56	LNR801	P22123	KAWAIHAE NORTH SMALL BOAT HARBOR, HAWAII	С			-	8,000,000	-	8,000,000		8,000,000	-	8,000,000
		LNR101	P24239	HAWAIIAN PARADISE PARK, COMMUNITY PARK, HAWAII	С	560,000	-			560,000	-			560,000	-
		LNR101	P24240	KAWEHEWEHE BEACH (WAIKIKI), OAHU	А	650,000	-			650,000	-			650,000	-
		LNR101	E01H	DEMOLITION AND REMOVAL OF EXISTING IMPROVEMENTS, HILO, HAWAII	D	8,000,000	-			8,000,000	-			8,000,000	-
		LNR101	E00E	WAIKIKI MASTER PLAN IMPROVEMENTS, OAHU	С	4,000,000	-			4,000,000	-			4,000,000	-
		LNR141	P23007	UPOLU WELL DEVELOPMENT, HAWAII	С	1,500,000	-			1,500,000	-			1,500,000	-

				ACT 164,	SLH 2023	NEW RE	DEPARTMEN QUESTS	T REQUESTS SUPPLEMEN	TAL TOTALS	NEW RE	GOVERNOR QUESTS	SUPPLEMEN	TAL TOTALS
Prog ID LNR141	Proj No. J45	Project Title ROCKFALL AND FLOOD MITIGATION, STATEWIDE	MOF A	FY 24 2,000,000	FY 25 2,000,000	FY 24	FY 25	FY 24 2,000,000	FY 25 2,000,000	FY 24	FY 25	FY 24 2,000,000	FY 25 2,000,000
LNR172	D228	KONA STORM KULA FOREST TRAIL REPAIR, MAUI	A	400,000	-		-	400,000	-			400,000	-
LNR172	D217	MAUNAWILI ACQUISITION, OAHU	A	7,000,000	-			7,000,000	-			7,000,000	-
LNR401	P24084	FACILITY RENOVATION AT THE ANUENUE FISHERIES RESEARCH CENTER (AFRC) ON SAND ISLAND, OAHU	A	350,000	-			350,000	-			350,000	-
LNR401	C01F	INFRASTRUCTURE UPGRADES FOR ANUENUE FISHERIES RESEARCH CENTER ANNEX (SUB COMM LOT), OAHU	А	2,000,000	-			2,000,000	-			2,000,000	-
LNR401	C01F	INFRASTRUCTURE UPGRADES FOR ANUENUE FISHERIES RESEARCH CENTER ANNEX (SUB COMM LOT), OAHU	С	2,500,000	-			2,500,000	-			2,500,000	-
LNR402	D112	HILO OFFICE ROOF REPLACEMENT, HAWAII	A	185,000	-			185,000	-			185,000	-
LNR402	D105	DOFAW OAHU BASEYARD IMPROVEMENTS, OAHU	С	250,000	-			250,000	-			250,000	-
LNR402	P23023	KAWAINUI MARSH PROTECTION, OAHU	С	4,300,000	-			4,300,000	-			4,300,000	-
LNR402	P24085	DOFAW, OAHU	A	-	100,000			-	100,000			-	100,000
LNR402	P24086	PALAMANUI COMMUNITY FOREST RESERVE, HAWAII	С	500,000	-			500,000	-			500,000	-
LNR402	D05L	KANAHA POND STATE WILDLIFE SANCTUARY FENCE REPLACEMENT, MAUI	A	-	700,000			-	700,000			-	700,000
LNR402	D05L	KANAHA POND STATE WILDLIFE SANCTUARY FENCE REPLACEMENT, MAUI	N	-	1,000			-	1,000			-	1,000
LNR402	D09F	LEHUA ISLAND SEABIRD SANCTUARY, KAUAI	A	100,000	-			100,000	-			100,000	-
LNR404	G75B	DEEP MONITOR WELLS, STATEWIDE	A	2,000,000	2,000,000			2,000,000	2,000,000			2,000,000	2,000,000
LNR404	G75C	PLANNING FOR WATER REUSE IN STATE AND COUNTY FACILITIES, STATEWIDE	A	-	1,000,000			-	1,000,000			-	1,000,000
	LNR172 LNR172 LNR401 LNR401 LNR402 LNR402 LNR402 LNR402 LNR402 LNR402 LNR402 LNR402 LNR402 LNR402	Prog ID	Prog ID	Prog ID Proj No. Project Title MOF	Prog ID	Prog ID	Prog D Proj No.	New Requests New	ACT 144, SLH 2023 NEW REQUESTS SUPPLEMENT	No. Project Title MoF Pr. 24 Pr. 25 Pr. 24 Pr. 25	Problem	ACTIVES MEM REQUESTS MEM REQUESTS MEM REQUESTS MEM REQUESTS	Prog ID Proj No. Project Title NOT Fr24 Fr25 Fr24 Fr25 Fr26 Fr26

PART B	:				1	ACT 164,	SLH 2023	NEW RE	DEPARTMEN QUESTS	NT REQUESTS SUPPLEMEN	TAL TOTALS	NEW RE	GOVERNOR EQUESTS	'S DECISION SUPPLEMEN	TAL TOTALS
-	Dept Pri	Prog ID	Proj No.	Project Title	MOF	FY 24	FY 25	FY 24	FY 25	FY 24	FY 25	FY 24	FY 25	FY 24	FY 25
		LNR405	P24087	DOCARE WAHIAWA SUBSTATION, OAHU	С	1,000,000	-		20	1,000,000	-			1,000,000	-
		LNR407	D101	WATERSHED PROTECTION AND INITIATIVES, STATEWIDE	A	5,000,000	5,000,000			5,000,000	5,000,000			5,000,000	5,000,000
	1	LNR407	D102	WEST MAUI TREE SNAIL PREDATOR PROOF FENCE, MAUI	A	350,000	350,000			350,000	350,000			350,000	350,000
		LNR407	D227	PUA LOKE BASEYARD ELECTRICAL, GAS TANK, AND ROOF REPAIRS, KAUAI	А	200,000	-			200,000	-			200,000	-
	1	LNR407	D107	KOOLAU ENDANGERED TREE SNAIL PREDATOR PROOF FENCE, OAHU	А	150,000	-			150,000	-			150,000	-
	1	LNR801	P24233	ALA WAI SMALL BOAT HARBOR, OAHU	С	4,300,000	-			4,300,000	-			4,300,000	-
		LNR801	P24234	KIKIAOLA SBH SAND BYPASSING, KAUAI	С	2,100,000	-			2,100,000	-			2,100,000	-
	1	LNR801	P24235	LAHAINA HARBOR PIER, MAUI	С	4,000,000	-			4,000,000	-			4,000,000	-
	1	LNR801	P24236	MALA WHARF AND RAMP, MAUI	С	3,200,000	-			3,200,000	-			3,200,000	-
	1	LNR801	P24237	POKAI BAY JETTY WALL IMPROVEMENTS, OAHU	С	5,750,000	-			5,750,000	-			5,750,000	-
	1	LNR801	P24238	WAILOA SMALL BOAT HARBOR, HAWAII	С	3,200,000	-			3,200,000	-			3,200,000	-
	1	LNR801	B99B	LUMP SUM IMPROVEMENTS AT BOATING AND OCEAN RECREATION FACILITIES PART- 1, STWD	В	2,000,000	2,000,000			2,000,000	2,000,000			2,000,000	2,000,000
	1	LNR801	B99B	LUMP SUM IMPROVEMENTS AT BOATING AND OCEAN RECREATION FACILITIES PART- 1, STWD	N	-	100,000			-	100,000			-	100,000
		LNR801	B04	POHOIKI BOAT RAMP DREDGING OF VOLCANIC DEBRIS, HAWAII	А	5,400,000	-			5,400,000	-			5,400,000	-
	1	LNR801	B04	POHOIKI BOAT RAMP DREDGING OF VOLCANIC DEBRIS, HAWAII	N	1,000	-			1,000	-			1,000	-
	- 	LNR804	P24228	WAIMANALO PATHWAYS, OAHU	А	-	2,500,000			-	2,500,000			-	2,500,000

									DEPARTMENT	T REQUESTS			GOVERNOR'	'S DECISION	
PART	B:					ACT 164, S	SLH 2023	NEW REC	QUESTS	SUPPLEMENT	AL TOTALS	NEW REC	UESTS	SUPPLEMENT	AL TOTALS
Req Cat	Dept Pri Pro	og ID	Proj No.	Project Title	MOF	FY 24	FY 25	FY 24	FY 25	FY 24	FY 25	FY 24	FY 25	FY 24	FY 25
		IR804	D126	ALAKAI SWAMP BOARDWALK REPAIR, KAUAI	A	200,000	-			200,000	-			200,000	-
	LN	IR806	P24229	DIAMOND HEAD STATE MONUMENT, OAHU	С	700,000	-			700,000	-			700,000	-
	LN	IR806	P24230	DIAMOND HEAD STATE MONUMENT, FACILITY AND ACCESSIBILITY IMPROVEMENTS, OAHU	С	-	1,000,000			-	1,000,000			-	1,000,000
	LN	IR806	P24231	SAND ISLAND STATE RECREATION AREA, OAHU	С	5,000,000	-			5,000,000	-			5,000,000	-
	LN	IR806	P24232	FRIENDS OF IOLANI PALACE, STATE OF HAWAII MUSEUM OF MONARCHY HISTORY, OAHU	A	150,000	-			150,000	-			150,000	-
	LN	IR806	H66B	STATE PARKS HAZARD MITIGATION IMPROVEMENTS, LUMP SUM, WAIMEA CANYON LOOKOUTS, KAUAI	С	1,000,000	1,000,000			1,000,000	1,000,000			1,000,000	1,000,000
	LN	IR806	H67B	STATE PARKS INFRASTRUCTURE IMPROVEMENTS, LUMP SUM, STATEWIDE (FF) - PART 1	С	2,000,000	2,000,000			2,000,000	2,000,000			2,000,000	2,000,000
	LN	IR806	H67B	STATE PARKS INFRASTRUCTURE IMPROVEMENTS, LUMP SUM, STATEWIDE (FF) - PART 1	N	500,000	500,000			500,000	500,000			500,000	500,000
		•		TOTAL - NEW REQUESTS BY MOF	<u> </u>	82,496,000	20,251,000	-	148,478,000	82,496,000	168,729,000	- [32,925,000	82,496,000	53,176,000
	Category: Vildfires Recov	/erv		General Fund Special Funds General Obligation Bonds GO Bonds Reimbursable Revenue Bonds Federal Funds Other Federal Funds	B C D E N	26,135,000 2,000,000 45,860,000 8,000,000 501,000	13,650,000 2,000,000 4,000,000 - - 601,000	- - - - -	2,440,000 145,038,000 - - 1,000,000	26,135,000 2,000,000 45,860,000 8,000,000 501,000	13,650,000 4,440,000 149,038,000 - - 1,601,000	- - - - -	500,000 32,425,000 - - -	26,135,000 2,000,000 45,860,000 8,000,000 501,000	13,650,000 2,500,000 36,425,000 - - 601,000
M M C C C H H	lajor R&M for propertion of Collealth & Safety Consent Dec	public or edu Ongoing CIP	Project ers, al Mandates rvation Improv.	Private Contributions County Funds Trust Funds Interdepartmental Transfers Federal Stimulus Funds Revolving Funds	R S T U V W	- - - - -	- - - -	- - - - -	- - - -	- - - - -	- - - - -	- - - - -	- - - -	- - - - -	- - - -
		-		Other Funds TOTAL	Χ	82,496,000	20,251,000		148,478,000	82,496,000	168,729,000	<u>-</u>	32,925,000	82,496,000	53,176,000

Form S - FY 25 Supplemental
Date Prepared/Revised: 11/28/2023

FY 25 SUPPLEMENTAL BUDGET DEPARTMENT SUMMARY OF PROPOSED CIP LAPSES AND NEW CIP REQUESTS **UNIVERSITY OF HAWAI'I**

PART	PART A: PROPOSED LAPSES Amount										
Dept Pri	Act/Yr	Item No.	Proj No.	Project Title and Reason for Lapsing	MOF	FY 24	FY 25				
6	88/2022	G-112	456A	UH, Hilo, Renew, Improve and Modernize, Hawaii; allotment request returned without action.	V	8,700,000					
16	88/2022	G-120		Proof Of Concept For Maui Health System, Maui; not planning to request the release of funds	С	500,000					
				TOTAL		9 200 000	_				

BY MOF			
General Fund	Α	-	-
Special Funds	В	-	-
General Obligation Bonds	С	500,000	-
GO Bonds Reimbursable	D	-	-
Revenue Bonds	Ε	-	-
Federal Funds	Ν	-	-
Other Federal Funds	Р	-	-
Private Contributions	R	-	-
County Funds	S	-	-
Trust Funds	Т	-	-
Interdepartmental Transfers	U	-	-
Federal Stimulus Funds	V	8,700,000	-
Revolving Funds	W	-	-
Other Funds	Χ	-	
TOTAL		9,200,000	-

1	GOVERNOR'S	DECISION	
FY 24	FY 25	FY 24	FY 25
	8,700,000		8,700,000
	500,000		500,000
-	9,200,000	-	9,200,000
- - -	500,000	- - -	500,000
- -	-	-	•
-	-	-	,
-	-	-	
-	-	-	,
-	-	-	,
- -	-	-	
-	8,700,000	-	8,700,00
_	-	-	

9,200,000

9,200,000

									DEPARTMEN	T REQUESTS		GOVERNOR'S DECISION			
PAR	ГВ:					ACT 164, \$	SLH 2023	NEW RE	QUESTS	SUPPLEMEN	TAL TOTALS	NEW RE	EQUESTS	SUPPLEMENT	TAL TOTALS
Req Cat	Dept Pri	Prog ID	Proj No.	Project Title	MOF	FY 24	FY 25	FY 24	FY 25	FY 24	FY 25	FY 24	FY 25	FY 24	FY 25
М	1	UOH100	584	WAIKĪKĪ AQUARIUM UPGRADES (ADDITIONAL FUNDING FOR DISCHARGE SYSTEM AND RELATED FACILITY IMPROVEMENTS)	С				9,000,000	-	9,000,000		9,000,000	-	9,000,000
	2	UOH900	560	SYSTEM, RENEW, IMPROVE, AND MODERNIZE, STATEWIDE	Α	30,000,000	30,000,000			30,000,000	30,000,000		(30,000,000)	30,000,000	-
		UOH900	560	SYSTEM, RENEW, IMPROVE, AND MODERNIZE, STATEWIDE	С								30,000,000		30,000,000
М	2	UOH900	560	SYSTEM, RENEW, IMPROVE, AND MODERNIZE, STATEWIDE	С				100,000,000	-	100,000,000		20,000,000	-	20,000,000
М	2A	UOH100		UHM, RIM STUDENT HOUSING, OAHU	С										
М	2B	UOH100		UHM, RENOVATE HALE NOELANI, OAHU	С										
	3	UOH100	R30	COCONUT ISLAND, SEWER LINE REPLACEMENT/UPGRADES, OAHU	А	750,000	5,000,000			750,000	5,000,000		(5,000,000)	750,000	-
М	3	UOH100	R30	COCONUT ISLAND, SEWER LINE REPLACEMENT/UPGRADES, OAHU	С	4,250,000	-		3,000,000	4,250,000	3,000,000		8,000,000	4,250,000	8,000,000
	4	UOH210	456	HILO, RENEW, IMPROVE, AND MODERNIZE, HAWAII	Α	6,000,000	16,200,000			6,000,000	16,200,000		(16,200,000)	6,000,000	-
М	4	UOH210	456	HILO, RENEW, IMPROVE, AND MODERNIZE, HAWAII	С	8,500,000	4,800,000		7,300,000	8,500,000	12,100,000		23,500,000	8,500,000	28,300,000
	5	UOH800	552	CCS, CAPITAL RENEWAL AND DEFERRED MAINTENANCE, STATEWIDE	А	25,000,000	25,000,000			25,000,000	25,000,000		(25,000,000)	25,000,000	-
		UOH800	552	CCS, CAPITAL RENEWAL AND DEFERRED MAINTENANCE, STATEWIDE	С								25,000,000		25,000,000
	6	UOH800	555	CCS, MINOR CIP FOR THE COMMUNITY COLLEGES, STATEWIDE	Α	25,000,000	25,000,000			25,000,000	25,000,000		(25,000,000)	25,000,000	-
		UOH800	555	CCS, MAJOR R&M FOR THE COMMUNITY COLLEGES, STATEWIDE	С								25,000,000		25,000,000

										T REQUESTS			GOVERNOR'		FY 25 00 8,000,00						
PART	B:					ACT 164,	SLH 2023	NEW RE	EQUESTS	SUPPLEMEN.	TAL TOTALS	NEW RE	QUESTS	SUPPLEMEN	TAL TOTALS						
Req Cat	Dept Pri	Prog ID	Proj No.	Project Title	MOF	FY 24	FY 25	FY 24	FY 25	FY 24	FY 25	FY 24	FY 25	FY 24	FY 25						
М	7	UOH100	l28	UHM, HOLMES HALL, OAHU	С	1,500,000	-		8,000,000	1,500,000	8,000,000		8,000,000	1,500,000	8,000,000						
	8	UOH800	566	UH CC, VARIOUS REPAIRS AND DEFERRED MAINTENANCE, OAHU	С	35,000,000	-			35,000,000	-			35,000,000	-						
	9	UOH800	B48	KAPIOLANI CC, 6930 OHELO, REPLACE AC SYSTEM AND FIRE SUPPRESSION SYSTEM, OAHU	С	15,000,000	-			15,000,000	-			15,000,000	-						
	10	UOH210	358	HAWAII ASTRONOMY ENGINEERING AND INSTRUMENT DEVELOPMENT HUB, HAWAII	С	2,000,000	-			2,000,000	-			2,000,000	-						
	11	UOH100	310	UNIVERSITY OF HAWAII, MANOA CAMPUS, ATHLETIC FACILITY IMPROVEMENTS, OAHU	А	4,500,000	-			4,500,000	-			4,500,000							
М	11	UOH100	310	UNIVERSITY OF HAWAII, MANOA CAMPUS, ATHLETIC FACILITY IMPROVEMENTS, OAHU	С	14,000,000	-			14,000,000	-			14,000,000	-						
	12	UOH800	W52	WINDWARD COMMUNITY COLLEGE, 5988 IMILOA, REPAIR/REPLACE HEATING AND AC SYSTEM, OAHU	С	11,000,000	-			11,000,000	-			11,000,000	-						
	13	UOH800	B47	KAPIOLANI CC, 6920 KOKIO, BUILDING RENOVATION, OAHU	С	2,000,000	10,000,000			2,000,000	10,000,000			2,000,000	10,000,000						
$\neg \uparrow$	14	UOH800	A37	HONOLULU CC, TECHNOLOGY RENOVATIONS, OAHU	С	-	3,000,000		†	-	3,000,000			-	3,000,000						
	15	UOH800	K87	KAUAI CC, PV RFTPS/CANOPIES, STORAGE BATTERIES & VAR ENERGY EFFICIENCY PROJ, KAUAI	С	15,000,000	-			15,000,000	-			15,000,000	-						
	16	UOH800	K72	KAUAI CC, STUDENT DORMS AND FACULTY/STAFF HOUSING, KAUAI	А	250,000	-			250,000	-			250,000	,						
		UOH100	R31	HAWAII INSTITUTE OF MARINE BIOLOGY, OAHU	С	-	63,517,000			-	63,517,000			-	63,517,00						
		UOH800	P24222	CTAHR, WAIAKEA RESEARCH STATION, HAWAII	С	2,625,000	-			2,625,000	-			2,625,000	<u> </u>						
М	17	UOH700	888	UH, WEST OAHU, RENEW, IMPROVE, AND MODERNIZE, OAHU	С				5,000,000	-	5,000,000		5,000,000	-	5,000,00						
E	18	UOH100		UHM, PV ROOFTOP AND CANOPIES AND VARIOUS ENERGY EFFICIENCY PROJECTS, OAHU	С				30,000,000	-	30,000,000		-	-							
М	19	UOH100		UHM, ASSESSMENT & FEASIBILITY OF HAMILTON LIBRARY, OAHU	С				6,500,000	-	6,500,000		-	-							
Р	20	UOH700		UH, WEST OAHU, ROAD B ENTRY PLAZA, OAHU	С				5,200,000	-	5,200,000		-	-	,						
С	21	UOH100		UHM, MINI MASTER PLAN PHASE 3 – KUYKENDALL HALL, OAHU	С				5,000,000	-	5,000,000		5,000,000	-	5,000,000						
Р	22	UOH100		UHM, ADMIN OFFICE & PARKING, OAHU	С				8,000,000	-	8,000,000			-							
Н	23	UOH100		UHM, WAIKIKI AQUARIUM SEAWALL REPAIR, OAHU	С				3,000,000	-	3,000,000		3,000,000	-	3,000,00						
Е	24	UOH100		ESCO-RELATED IMPROVEMENTS	С				10,000,000	-	10,000,000			-							
М	25	UOH110		JABSOM KAKAAKO BUILDINGS ROOF REPLACEMENT	С				6,250,000	-	6,250,000		6,250,000	-	6,250,000						
Е	26	UOH100		UH, WEST OAHU, CAMPUS PHOTOVOLTAIC CARPORT FACILITIES	С				5,000,000	-	5,000,000			-							
				TOTAL - NEW REQUESTS	느	202,375,000	182,517,000	_	211,250,000	202,375,000	393,767,000	-	66,550,000	202,375,000	249,067,00						
				BY MOF	•																
				General Fund Special Funds		91,500,000	101,200,000	-	-	91,500,000	101,200,000	-	(101,200,000)	91,500,000							
				General Obligation Bonds GO Bonds Reimbursable	C	110,875,000	81,317,000	-	211,250,000	110,875,000	292,567,000	-	167,750,000	110,875,000	249,067,00						
				Revenue Bonds		-	_	-	_	-	_	-	-	-							
Request	Category:			Federal Funds	s N	-	-	-	-	-	-	-	-	-							
	W Wildfires Recovery			Other Federal Funds		-	-	-	-	-	-	-	-	-							
	,			Private Contributions		-	-	-	-	-	-	-	-	-							
		of Ongoing C	-	County Funds		-	-	-	-	-	-	-	-	-							
l H H		afety, Court Or	ders, eral Mandates	Trust Funds Interdepartmental Transfers		-	-	-	-	-	-	-	-	-							
E F			servation Imprv.	Federal Stimulus Funds		-	-	-	-	-	-	-	- -	-							
		structure Impr		Revolving Funds		-	-	_	-	-	-	-	-	-							
		•		Other Funds		-	_	-	-	-	-	-	-	-							
				TOTAL		202,375,000	182,517,000	_	211,250,000	202,375,000	393,767,000	_	66,550,000	202,375,000	249,067,00						

State of Hawaii



The FY 2025 Executive Supplemental Budget

Budget in Brief

Prepared by the Department of Budget and Finance December 18, 2023

EXECUTIVE CHAMBERS State Capitol Honolulu, Hawai'i 96813

GOVERNOR'S MESSAGE TO THE 32nd STATE LEGISLATURE OF HAWAI'I MEETING IN THE REGULAR SESSION OF 2024

In compliance with Article VII, Section 9, of the Hawai'i State Constitution, I hereby submit to the State Legislature the Executive Supplemental Budget for Fiscal Biennium (FB) 2023-25 and the updated Program and Financial Plan for the Period 2023-29.

OVERVIEW

On August 8, 2023, we lost 100 of our loved ones and the lives of thousands more were forever changed. The heavy winds brought on by Hurricane Dora transformed brush fires on the islands of Maui and Hawai'i into deadly wildfires in what is now the worst natural disaster in the state's history. Disaster proclamations by the County of Maui and by our Administration were soon followed by the federal declaration by President Biden.

Words cannot adequately describe the devastation caused by the wildfires that scorched thousands of acres and destroyed nearly all of Lahaina. This extraordinary event directly impacted the island of Maui and deeply affected our entire state and many across the world.

Together, we responded compassionately. Communities across the state quickly joined to support those on Maui who had survived the unfathomable events that left many with nothing.

State agencies, including the Hawai'i Emergency Management Agency (HI-EMA), the Department of Education (DOE), the

Department of Health (DOH), and the Department of Human Services (DHS), are working tirelessly with the County of Maui and the Federal Emergency Management Agency (FEMA), as well as other state, federal and community partners to provide necessities such as meals, temporary housing, and school accommodations, as well as support services for disaster relief, financial recovery, medical, and mental health. Donation drives were mobilized and tens of millions of dollars were donated from all parts of the globe to Maui relief efforts through the American Red Cross, Hawai'i Community Foundation, Maui United Way, and other organizations.

We continue to actively work with our partners to provide short-term and long-term solutions and understand that, after such great loss, the process must be collaborative and respectful to the needs of the community.

While the road to recovery will be long, strength and resilience can be found with the support of others. Healing will take time and courage, but we will get there together as we continue to help each other as one community, as one 'ohana.

Budgeting for Wildfire Recovery

We commit to support recovery efforts and have set aside half a billion dollars to support payments of costs. As the situation evolves, we will continue to assess our resources and must remain flexible in our budgeting to ensure that adequate funding is available when it is needed.

We have been able to address initial response and recovery expenses without cutting positions and departmental budgets. Eligible costs have been directed to the HI-EMA Major Disaster Fund (MDF), with most costs qualifying for FEMA

reimbursement. Other costs have been paid out of the respective department's FY 24 operating budgets.

In addition, pursuant to the Seventh Emergency Proclamation Relating to Wildfires, dated September 8, 2023, and Executive Memorandum No. 23-08, we redirected \$164.1 million, after adjustments, from selected general fund operating appropriations from Act 164, SLH 2023, that were intended for specific purposes and capital improvement program (CIP) projects, to the Department of Budget and Finance (B&F) to address immediate 2023 wildfire funding needs.

These selected operating appropriations were made when there was a significant general fund surplus expected for FY 24, reflective of the state's economic recovery from the COVID-19 pandemic. While the appropriations were for worthwhile purposes, we needed to reprioritize those general fund resources to help those in crisis.

To continue the work of these important state projects, the FY 25 Executive Supplemental Budget proposes to reauthorize \$160.2 million of the general funded CIP operating appropriations as general obligation (G.O.) bond funded appropriations in the CIP budget. This approach to convert general funded appropriations to G.O. bond funded CIP appropriations, where appropriate, frees up valuable general funds for wildfire recovery costs, while supporting the continuation of these projects and providing a longer implementation period by including them in the CIP budget.

Sixty-five million of the \$164.1 million transferred to B&F was disbursed to the MDF while the remaining \$99.1 million has been set aside for the state's share of non-congregate housing and debris clean-up costs, the full costs of which will be paid initially by FEMA. In total, we provided \$100 million in general fund appropriations to the MDF pursuant to Section 127A-16, HRS, and the emergency proclamations for wildfires, as follows:

- 1. \$5 million from the Department of Defense's (DOD) FY 24 operating appropriation from Act 164, SLH 2023, pursuant to Section 127A-16(a), HRS.
- 2. \$30 million from B&F's \$200 million appropriation pursuant to Section 5 of Act 164, SLH 2023.
- 3. \$65 million from \$164.1 million transferred to B&F for 2023 wildfires, as previously noted.

We will request, through separate legislation, to extend the lapse dates of the \$99.1 million as well as the balance of the MDF from June 30, 2023, to June 30, 2024, due to the uncertain timing of the payments that will need to be made for non-congregate housing and debris clean-up.

The following FY 25 operating budget requests totaling \$452.2 million (\$237.9 million in general funds, \$1.5 million in special funds, \$12.8 million in federal funds, and \$200 million in revolving funds) related to the state's response to the Maui wildfires and statewide wildfire mitigation and response have also been proposed:

2023 Wildfire Recovery

- \$200 million revolving fund ceiling increase for the Risk Management Revolving Fund to allow the expenditure of anticipated insurance claim payments related to the 2023 wildfires.
- \$186.2 million in general funds for B&F as a set-aside to ensure that additional funds are available for recovery costs for the 2023 wildfires as they arise, to be disbursed to the appropriate departments with my approval.
- 3.00 full-time equivalent (FTE) permanent positions and \$182,238 in general funds for the Department of Business, Economic Development and Tourism (DBEDT), Statewide

Planning and Coordination Special Plans Branch, for Maui recovery efforts.

- \$125,000 in general funds for temporary libraries for Makawao and Lahaina.
- 6.00 FTE federal fund temporary positions, \$13.4 million in general funds, and \$12.8 million in federal funds for emergency management related to the Maui wildfires for DHS.
- \$521,473 in special funds for the Department of Land and Natural Resources (DLNR), Division of Conservation and Resources Enforcement (DOCARE), for Maui wildfire recovery.

Statewide Wildfire Mitigation and Response

- 20.00 FTE permanent positions and \$653,082 in general fund for brushfire positions for HI-EMA.
- \$1 million for the Public Utilities Commission (PUC)
 Special Fund ceiling for consultant contracts for utility dockets.
- \$20 million in general funds for wildfire response, recovery, and prevention measures for the Department of Hawaiian Home Lands (DHHL).
- \$7.4 million in general funds for fire response and rehabilitation and fuels reduction contracts for DLNR's Division of Forestry and Wildlife (DOFAW).
- \$10,000,000 in general funds for fire and emergency response equipment for DLNR's DOFAW.
 In addition, we have requested \$35.4 million (\$2.4 million in G.O. bond funds, \$6.6 million in revenue bonds and \$26.4 million in federal funds) in the CIP budget for recovery of

state facilities and to improve our wildfire mitigation capabilities on Maui:

- \$2.4 million in G.O. bond funds for West Maui and Upcountry fire prevention, erosion control, and fire suppression dip tanks on Maui.
- \$6.6 million in revenue bond funds and \$26.4 million in federal funds for major repairs, rehabilitation, or reinstallation of state highway facilities in Lahaina due to the 2023 wildfires.

The Executive Supplemental Budget also includes requests to convert the following general funded FY 25 CIP appropriations from Act 164, SLH 2023, to G.O. bond funds:

- \$25 million for the University of Hawai'i (UH), Community Colleges, Capital Renewal and Deferred Maintenance.
- \$30 million for UH, Systemwide, to renew, improve and modernize.
- \$50 million for the Hawai'i Housing Finance and Development Corporation's (HHFDC) Dwelling Unit Revolving Fund (DURF) infusion.
- \$180 million for HHFDC's Rental Housing Revolving Fund (RHRF) infusion.

We also propose to convert \$100 million of the \$200 million general fund appropriation for the School Facilities Authority (SFA) from Act 257, SLH 2022, as amended by Act 175, SLH 2023, to G.O. bond funds through separate legislation. The G.O. bond funds would be transferred to the SFA special fund for the construction or renovation of pre-kindergarten facilities.

Looking forward, \$100 million has been set aside each year in FY 26 and FY 27 in the general fund financial plan for potential recovery costs. Thus, the proposed conversions are intended to cover the current recovery costs and set asides for future costs in the general fund financial plan.

Investing in Hawai'i's Future

Our Administration's primary concern will always be the health and welfare of all of Hawai'i's families. As we support recovery efforts on Maui, we must continue to address our state priorities and invest in Hawai'i's future.

It remains a high priority of our Administration to address Hawai'i's cost of living. Hawai'i's families struggle to make ends meet and more are living paycheck to paycheck than before the pandemic, despite working multiple jobs.

It is critical to move forward with the phased implementation of the Green Affordability Plan (GAP) to relieve some of the tax burden on Hawai'i's people. The 2023 Legislature passed the Phase I tax relief package that prioritizes working families by doubling the earned income tax credit and the food tax credit and improving the existing child and dependent care tax credit. This was an important first step and the Administration will continue to pursue Phase II of the GAP that will propose, through separate legislation, to increase the childcare tax credit and index the state's tax code. This is one of the most direct ways to support residents and provide relief from inflation.

Affordable housing continues to be one of our biggest challenges. The affordable housing crisis not only impacts low-income families who typically qualify for subsidized public housing, but also greatly affects Hawaii's middle-class residents, a gap group who may earn too much to qualify for public housing but too little to afford to buy or rent market-rate housing. It is concerning that the gap group is expanding, as

potential homebuyers are being squeezed out of the market with 30-year fixed mortgage rates hovering around 7 percent, higher than they have been in years, while median home prices have remained high.

We have been pressing forward to find solutions by working with stakeholders to help bring more affordable housing projects online faster. Since signing the Emergency Proclamation Relating to Housing on July 17, 2023, and the Emergency Proclamation Relating to Affordable Housing on September 15, 2023, we have cleared some major hurdles.

There have already been multiple groundbreakings that will provide a diverse range of affordable rental housing solutions for families and kūpuna across the state. Eight hundred units expected to be completed soon is just the beginning of a wave of thousands of low-income and workforce apartments that are expected to become available within the next two or three years. On October 24, 2023, I issued the Second Proclamation Relating to Affordable Housing that will help us build on this momentum and continue to pave the way for the advancement and expedited production of affordable housing projects.

It is urgent that we address the state's housing crisis as it contributes to other issues such as homelessness, the cost of living, and workforce shortages. Shortly after coming into office, I issued an Emergency Proclamation Relating to Homelessness, on January 23, 2023, which was followed by subsequent proclamations until the most recent. The Seventh Proclamation Relating to Homelessness, on November 9, 2023, was issued due to the continuing and significant need for permanent affordable housing, supportive housing, transitional housing, and shelter space to protect the health, safety, and welfare of individuals experiencing homelessness and for all residents of the state

The June 2023 Point-In-Time Count, a census of people experiencing homelessness, found that 6,223 people were homeless in Hawai'i. The state's rate of homelessness of about 43 of every 10,000 people is more than double the national rate of about 18 per 10,000 people. At the time of the census, all counties, except for Maui, had experienced slight increases in the number of people experiencing homelessness since 2022. Unfortunately, Maui has likely since experienced an uptick as an impact of the wildfires.

We have been working closely with the Statewide Office on Homelessness and Housing Solutions (SOHHS) to develop policies and programs to end homelessness. Together, we are focused on a permanent solution by creating affordable spaces for our people to be housed and healed. SOHHS works with our community partners, the counties, and other government agencies to design, test, and evaluate innovative approaches to address homelessness in Hawai'i, such as kauhale.

Kauhale are communal areas, with modest housing units for individual households, and shared space for cooking and eating, recreation, growing food or engaging in industrious activities together. The 2023 Legislature appropriated \$15 million for FY 24 and \$33 million for FY 25 for kauhale projects. Since then, many organizations - and even private landowners - have stepped forward to propose kauhale projects throughout the state.

The current proclamation will provide more time for the construction of dwelling units for the houseless and to relocate individuals and families to completed dwelling units. There is a lot more to be done but it must be done in a way that is respectful to our environment, our history, and our *iwi kūpuna*.

Having served the community for more than 20 years as a rural emergency room physician providing direct care, health care will always be a high priority. As the state's COVID-19

liaison, I found that the state has considerable needs in this sector.

Mental health support is important, especially during hard times. Consequently, the Executive Supplemental Budget includes significant operating requests to provide in-patient and temporary health care workers at the Hawai'i State Hospital (HSH) and purchase-of-service contracts for the Child and Adolescent Mental Health Services Division (CAMHSD).

Additionally, to increase nursing enrollment, we have also requested funding for a collaborative program between UH Mānoa and UH West Oʻahu. Our CIP request also supports a bed expansion at the Guensberg and Bishop buildings at HSH and the construction of a consolidated health care unit at Hālawa Correctional Facility (HCF).

Our commitment to take care of each other must extend to all communities. As caretakers for future generations, we are committed to pursuing climate change strategies that are equitable, culturally responsive, and resilient. This includes looking at the resiliency of the power grid, renewable energy, sustainable transportation, land use planning, sea level rise, health, natural and cultural resource impacts, and more.

As I have long advocated, Hawai'i must continue to invest in sustainable, renewable energy and reduce our dependence on fossil fuels. We have taken action, but Hawai'i cannot do it alone. Thus, I am a member of the U.S. Climate Alliance, a bipartisan coalition of 25 governors securing America's net-zero future by advancing state-led, high-impact climate action.

We believe that the responsibility to protect Hawai'i's unique natural environment should be broadened to include visitors to Hawai'i. A visitor climate fee could provide the needed resources to protect our environment and to increase awareness of the impacts of climate change. We are also

working with the Hawai'i Tourism Authority (HTA) to move toward a more sustainable visitor industry with less social and environmental impact and more demonstrable benefits to the people of Hawai'i.

It is tragic that Native Hawaiians are more likely to experience chronic disease ten years earlier and have shorter life expectancies compared to others in Hawai'i. We must right past injustices and address ongoing disparities that impact the Native Hawaiian community, including working with DHHL to expedite the provision of homestead lands to the thousands of Native Hawaiian beneficiaries. DHHL is committed to addressing these ongoing disparities and is finding community-based solutions.

Our commitment to public education was demonstrated this past April when we successfully negotiated a new four-year contract with the Hawai'i State Teachers Association and the 13,500 teachers it represents. The contract, which provides substantial pay raises for new hires and bonuses for experienced professionals, has paid dividends with more teaching positions being filled and fewer teachers leaving the educational field.

Investing in education will help to increase the success of our keiki. As such, we have requested more than \$125 million to support Hawai'i's public schools, including substantial funding for DOE's food service and student transportation programs.

Our Administration is tackling historic challenges head-on. We will fulfill our commitments to you, to our islands and to future generations.

Budget and Fiscal Considerations

In developing the Executive Supplemental Budget, we considered the state's current and anticipated fiscal health and the potential impact of all proposed budget requests. To the

extent possible, we considered potential stressors to the state's economy which could impact the state's revenues and fiscal well-being.

Administrative Directive No. 22-01, State Reserve Policy, requires that for each year of the six-year planning period, the state shall endeavor to attain a minimum fund balance as a percentage of the preceding year's general fund revenues as follows:

- 1. 5 percent unassigned general fund carryover balance;
- 2. 10 percent Emergency and Budget Reserve Fund (EBRF); and
- 3. 25 percent combined state reserves or 20 percent combined state reserves, if the EBRF fund balance objective has been met.

The balance of the EBRF is the highest it has ever been. With a current balance of \$1.476 billion, the EBRF is now 14.5 percent of FY 23 general fund revenues, which provides a strong reserve for the future.

The state's major unfunded liabilities pertain to pension obligations and other post-employment benefits, or health benefits, it owes its retirees. Funding these liabilities continues to pose significant demands on the state's resources. With the support of the Legislature, however, we have made substantial progress addressing our unfunded liabilities.

The state's progress in addressing its liabilities is considered by credit rating agencies that rate the state's G.O. bonds. The state's current G.O. bond ratings are "AA" (stable outlook) by Fitch Ratings, "Aa2" (stable outlook) by Moody's Investors Service, and "AA+" (stable outlook) by S&P Global Ratings, because of, among other things, the state's strong budget and

fiscal policies. High credit ratings mean lower borrowing costs for the state.

Preliminary actual general fund tax revenue growth for the first four months of FY 24 was 7.6 percent. Although this exceeds the Council of Revenue's (COR) projection of 1.3 percent for FY 24, General Excise and Use Tax (GET) and Transient Accommodations Tax revenue growth for the same period were 0.0 percent and -7.7 percent, respectively.

The flattening of GET collections, which is the largest category of tax collections and an indicator of the state's economic health, is concerning. Further, the current growth is primarily due to the increase in Individual Income Tax (IIT) collections of 29.7 percent, which is inflated due to the \$315 million in constitutional IIT refunds that were paid out in the first half of FY 23.

Actions taken by Congress may impact Hawai'i. Congress has not yet passed a budget for federal FY 24, and the federal government is operating on a second continuing resolution that has two expiration dates.

The first expiration date, January 19, 2024, applies to 4 of the 12 federal appropriation bills that make up the federal budget including those for housing and transportation; and the second expiration date, February 2, 2024, applies to the remaining 8 appropriation bills including those for defense, education, labor, health, and human services. Operating on continuing resolutions can cause uncertainty for federally funded programs, leaving them unable to plan.

However, even if Congress passes a federal FY 24 budget, it could affect federal funds coming into the state and the stability of federal grant programs. With constant discussions of federal reductions, the state must be prepared to assume costs for services which the state deems critical should the

federal government reduce or discontinue funding. Reduced funding could also have economic impacts.

Recent events such as the pandemic and the 2023 wildfires have made it abundantly clear how quickly things can change. We are cautiously optimistic about Hawai'i's economy but many potential challenges remain. As such, we must be prepared to handle fiscal challenges that come our way and will be closely monitoring general fund revenues in the months to come.

The Economy

The rapid return of visitors to the islands combined with the significant influx of federal funds helped Hawai'i's economy surge after the initial impact of the COVID-19 pandemic. High expectations of growth earlier this calendar year were tempered by inflation as the state's economy stabilized and returned to moderate levels of growth.

Hawai'i's visitor industry was growing at moderate levels, with July 2023 visitor spending, measured in nominal dollars, up by 2.8 percent compared to July 2022 and 20.7 percent compared to July 2019, the benchmark year prior to the COVID-19 pandemic. Total visitor arrivals had increased by 1.2 percent over July 2022 and recovered to 93.7 percent compared to July 2019.

Visitor arrivals to Maui, which had 31 percent of the state's visitor arrivals in July 2023, have understandably dropped significantly since the wildfires. West Maui played a significant part in Hawai'i's tourism industry. With West Maui closed to tourism since August 8, it was expected that the impact from the wildfires would significantly impact Maui's economy as well as the overall state economy.

It was a difficult decision to allow hotels to reopen while many who had been impacted by the wildfires still lacked permanent or longer-term temporary housing. Many were concerned that the reopening was too soon, and many others believed that moving toward recovery would be helpful.

In conjunction with the County of Maui, we began a phased reopening of West Maui on October 8. Currently, historic Lahaina Town and the surrounding affected areas remain closed out of respect for the residents and due to continuing relief efforts, but the rest of West Maui is fully open.

The visitor industry continues to feel the impact of the wildfires as both visitor arrivals and visitor spending in October 2023 declined for the third straight month compared to 2022. Visitor arrivals were down 3.2 percent compared to October 2022 but, compared to pre-pandemic 2019, there was a 92.3 percent recovery in total visitor arrivals from October 2019. As measured in nominal dollars, total visitor spending decreased by 2 percent from October 2022 but increased by 13.8 percent compared to October 2019.

Hawai'i's unemployment rate, which had spiked to 22.6 percent at the beginning of the COVID-19 pandemic, had decreased and stabilized at 2.8 percent in July through September 2023, the lowest rate since the pandemic. Although the unemployment rate has slightly increased to 2.9 percent in October 2023, there has also been a decrease of about 2,400 in the labor force since July 2023.

Revenue Projections

At its September 7, 2023 meeting, the COR reduced its projection for general fund tax revenue growth for FY 24 from 4 percent to 1.3 percent, while it increased FY 25 from 3.5 percent to 5.2 percent. The COR's forecasts for FY 26 through FY 30 were maintained at 3.5 percent for each fiscal year.

The COR has indicated that the decrease for FY 24 accounts for the economic impacts of the Maui wildfires and its impact on tourism revenues and other economic activity. However, the COR expects that the recovery efforts and the large influx of federal assistance will mitigate some of the immediate impacts of the fires and their repercussions.

The 2.7 percent reduction to the FY 24 projection reflects slower tourism spending that was occurring independent of the Maui disaster. The increase to the COR's FY 25 forecast accounts for the spending that will come from the recovery construction in response to the Maui wildfires. The COR is also concerned about the strong competition from international travel destinations due to the strength of the U.S. dollar compared to foreign currencies and that the unfavorable foreign currency exchange rate may deter visitors from Japan.

Constitutional and Statutory Requirements

In preparing the supplemental budget, the Executive Branch is bound by constitutional and statutory requirements, which include, but are not limited to, the following:

- Article VII, Section 9, of the State Constitution provides that "... in each regular session in an even-numbered year, at such time as may be provided by law, the governor may submit to the legislature a bill to amend any appropriation for operating expenditures of the current fiscal biennium, to be known as the supplemental appropriations bill, and bills to amend any appropriations for capital expenditures of the current fiscal biennium ..."
- Section 37-72, Supplemental Budget, HRS, states that the Governor may submit to the Legislature a supplemental budget to amend any appropriation for the current fiscal biennium. The supplemental budget shall reflect the changes being proposed in the state's program and

financial plan and shall be submitted, as applicable, in the manner provided in Section 37-71, The Budget, HRS.

- Section 37-71(b)(4), HRS, prescribes that the information provided in the budget be formatted such that "[p]rogram costs shall include all costs, including research and development, operating and capital, regardless of the means of financing . . ."
- Section 37-71(c)(3), HRS, requires a summary listing of all capital improvement projects by program, at the lowest level of the program structure, which shows for each project, by investment cost elements, the amount of new appropriations and authorizations proposed. Under Section 37-62, Definitions, HRS, "cost elements" means the major subdivisions of a cost category. The category "capital investment" includes plan, land acquisition, design, construction, and equipment and furnishing.

Thus, the Executive Supplemental Budget includes all appropriations from Act 164, SLH 2023, the General Appropriations Act. To meet the requirements of Section 37-71, HRS, we have also designated the funding for CIP projects included in the FY 25 Supplemental Budget by cost element (i.e., plans, land acquisition, design, construction, and equipment). This includes providing cost element breakdowns for CIP projects that were originally appropriated in Act 164, SLH 2023.

THE FY 25 EXECUTIVE SUPPLEMENTAL BUDGET

Budget Approach and Priorities

As managers of the public's funds, it is our responsibility to make the best use of the state's resources, especially during uncertain times. We must strategically plan expenditures and provide for limited expansion of annual recurrent spending to ensure fiscal sustainability.

Pressing demands on state resources have reemphasized the need to be responsible with our finances. We have proposed appropriate general fund appropriations in the Executive Supplemental Budget and have also proposed to realign our current resources to solve our most critical problems and better serve the people of Hawai'i.

Recovery efforts for the 2023 wildfires are our highest priority as the health and welfare of Maui's people must be at the forefront as they heal from the devastation. This will require a great deal of the state's resources, for which we have set-aside half a billion dollars for the state's share of the costs. As the timing of payments for recovery costs is unknown, the Executive Supplemental Budget adds \$186.2 million in general funds for B&F, for response and recovery efforts related to the 2023 wildfires for FY 25.

There are also many other competing demands for state resources. Resources to address our critical needs for health, affordable housing, homelessness, and climate issues are our highest priorities. Programs that strengthen our communities and enhance our quality of life also deserve support.

Mental health services are often overlooked but, in trying times, they are especially important. The Executive Supplemental Budget includes requests totaling \$74.5 million (\$64.7 million in general funds and \$9.8 million in federal funds), including \$20 million for HSH, \$10.8 million for Child and Adolescent Mental Health contract increases, and \$6.7 million for the Behavioral Health Crisis Center and Supportive Housing services to be located at the lwilei Resource Center, which will also support those experiencing homelessness.

Further health care support is provided in the CIP budget, which includes \$45 million in additional G.O. bond funds for the Consolidated Healthcare Unit at HCF. We have also

requested \$4.2 million in G.O bond funds for a bed expansion at the Guensberg and Bishop buildings at HSH.

Housing costs in Hawai'i are among the most expensive in the nation and there is an increased need for affordable housing, including rentals. The Hawai'i Public Housing Authority (HPHA) School Street Campus project will provide 250 elderly affordable rental housing units; as such, we have requested \$22 million in G.O. bond funds for increased construction costs to allow for project completion. We have also requested the conversion of \$45 million in operating general funds for teacher housing from Act 164, SLH 2023, to G.O. bond funds.

Homelessness is often directly related to the availability of affordable housing. While we are working diligently on providing more affordable housing, the costs of our existing programs to support the people experiencing homelessness are increasing; thus, DHS' FY 25 operating requests include \$1.3 million in general funds for the Homeless Programs Office's homeless services contracts and \$400,000 in general funds for HPHA's rent supplement program.

Hawai'i's natural resources are an essential part of our culture and way of life. We have a duty to take care of these precious resources for future generations; however, the impact of climate change is already evident. As such, we have requested 3.00 FTE permanent positions and \$154,000 in general funds to support the Climate Change Mitigation and Adaptation Commission in FY 25.

In addition to submitting Executive Supplemental Budget requests to support our priorities in FY 25, we will be submitting emergency appropriation bills for FY 24 which total \$26.6 million in general funds for DOE's food service operations and the Charter Schools. These appropriations are necessary to provide critical support for the respective programs in FY 24.

The Executive Supplemental Budget contains operating and CIP requests for FY 25 that propose changes and adjustments to Act 164, SLH 2023, including transfers (operating only), which authorized funding for the two-year fiscal period that began on July 1, 2023 and ends on June 30, 2025. We will also be proposing to reinstate standard operating and CIP provisions necessary for effective and efficient implementation of the budget.

	FY 24	FY 24	FY 24
	Appropriations	Adjustments	Reguests
	(\$million)	(\$million)	(\$million)
Operating Budget All Means of Finar (MOF) General Funds	ncing 19,026.8 10,736.6		19,026.8 10,736.6
CIP Budget All MOF General Funds G.O. Bond Funds G.O. Reimbursabl Bond Funds	2,933.0 384.3 887.2 e 9.9		2,933.0 384.3 887.2 9.9
	FY 25 Appropriations (\$million)	FY 25 Adjustments (\$million)	FY 25 Requests (\$million)
Operating Budget All MOF General Funds	18,206.4 9,896.0	1,036.4 326.8	19,242.8 10,222.8
CIP Budget All MOF General Funds G.O. Bond Funds G.O. Reimbursabl	1,354.2 254.9 338.9	2,842.0 -106.2 890.2	4,196.2 148.7 1,229.1

The Operating Budget

The Executive Supplemental Budget includes amendments for FY 25 that total \$1.036 billion from all MOF for operating costs. This represents an increase of 5.7 percent compared to FY 25 appropriations in the FB 2023-25 Executive Budget (Act 164, SLH 2023). There were no amendments for FY 24.

Significant requests include the following (FY 25 general funds unless otherwise noted; most positions funded for six-months). Additional information on funding distribution by MOF and department may be found in the forthcoming sections.

Wildfire Recovery, Mitigation and Response

2023 Wildfire Recovery

- Adds \$200,000,000 in revolving funds to increase the Risk Management Revolving Fund appropriation to allow the expenditure of anticipated insurance claim payments related to the 2023 wildfires.
- Adds \$186,160,000 as set-aside for response and recovery efforts related to the 2023 wildfires under B&F.
- Adds 3.00 FTE permanent positions and \$182,238 for DBEDT, Statewide Planning and Coordination's Special Plans Branch, for Maui recovery efforts.
- Adds \$125,000 for temporary libraries for Makawao and Lahaina.
- Adds 6.00 federal fund temporary positions, \$13,370,000 in general funds, and \$12,751,554 in federal funds for emergency management related to the Maui wildfires for DHS.
- Adds \$521,473 in special fund ceiling for DLNR, DOCARE, for Maui wildfire recovery.

Statewide Wildfire Mitigation and Response

 Adds 20.00 FTE permanent positions and \$653,082 for brushfire positions for HI-EMA.

- Adds \$1,000,000 for the PUC Special Fund ceiling for consultant contracts for utility dockets.
- Adds \$20,000,000 for wildfire response, recovery, and prevention measures for DHHL.
- Adds \$7,425,000 for fire response and rehabilitation and fuels reduction contracts for DLNR's DOFAW.
- Adds \$10,000,000 for fire and emergency response equipment for DLNR's DOFAW.

Health

- Adds \$500,000 for vision services to reduce learning barriers for DOE.
- Adds \$20,000,000 for contracts for psychiatric in-patient services for HSH.
- Adds \$13,000,000 for contracts for temporary health care workers for HSH.
- Adds \$10,800,000 for purchase-of-service contracts for CAMHSD.
- Adds \$6,657,400 for behavioral health crisis center and supportive housing services for Adult Mental Health Division.
- Adds \$4,962,487 for early intervention services for Family Health Services Division.
- Adds \$2,512,751 for collective bargaining increases for emergency medical services for the counties of Maui, Kaua'i, and Hawai'i.

- Adds 1.00 FTE permanent and 1.00 FTE temporary positions and \$2,220,328 in special funds for a statewide multi-media campaign to provide information related to cannabis use and misuse.
- Adds \$1,000,000 for In-Community Youth Programs to support youth mental health services.
- Adds \$5,750,000 in general funds and \$9,775,000 in federal funds for Medicaid health care payments pursuant to a recent rate study.
- Adds 9.50 FTE permanent positions and \$1,390,853 for a UH Mānoa and UH West Oʻahu collaboration to increase nursing enrollment.

Housing

- Converts \$230,000,000 in operating general funds for deposit in the RHRF (\$180,000,000) and DURF (\$50,000,000) to G.O. bond funds in the CIP budget.
- Adds 6.00 FTE temporary positions and \$194,533 in federal funds to support the Native American Housing Assistance and Self-Determination Act.

<u>Homelessness</u>

- Adds \$1,320,000 for Homeless Services to provide increased support for homeless services contracts.
- Adds \$400,000 for the State Rent Supplement Program.
- Adds \$5,000,000 for stored property and debris removal services.

Climate

- Adds \$700,000 in special funds for two grants: Advance Assistance 2.0 that will provide resources to develop energy hazard mitigation strategies, etc.; and Integrating Resilience Strategies for Zero Emission Vehicle infrastructure.
- Adds 1.25 FTE temporary positions and \$388,065 in special funds and 1.75 FTE temporary positions and \$430,565 in other federal funds for Solar for All grant and to assist with existing Hawai'i Green Infrastructure Authority operations, including the new HI-CAP loan program.
- Adds 3.00 FTE permanent positions and \$154,000 to support the Hawai'i Climate Change Mitigation and Adaptation Commission.

Environment

- Adds \$7,500,000 for forest and resource management improvements.
- Adds \$2,000,000 in special funds for equipment and motor vehicles to support State Parks.

Education

Lower Education

- Adds \$15,000,000 for electricity costs.
- Adds \$21,000,000 to support operations for the School Food Service Program in support of the federal meal program.

- Adds \$18,377,674 to fund salary increases for public school Educational Assistants and Vice Principals pursuant to an agreement with Hawai'i Government Employees Association.
- Adds \$18,266,346 to fund school bus contracts.
- Adds \$10,000,000 for workers' compensation (WC) to cover shortfalls to pay for statutorily mandated benefits.
- Adds \$10,000,000 for Active Shooter Door Locks/Door Blockers.
- Adds \$8,000,000 for nighttime security.
- Adds \$3,600,000 for work-based learning for students with severe disabilities.
- Adds \$12,463,882 for Charter Schools to equalize the per pupil funding based on the proposed FY 25 operating budget and projected enrollment for DOE.
- Adds \$1,605,000 for Charter Schools to cover salary increases for Educational Assistants and Vice Principals.
- Adds \$1,090,160 for per pupil funding for Kulia Academy, a new charter school.
- Transfers \$6,000,000 from Cash Support for Child Care to General Support for Self-Sufficiency Services to facilitate the use of Temporary Assistance for Needy Families funds for Preschool Open Doors subsidy payments.

Higher Education

 Adds \$17,526,848 to restore funding reductions from Act 88, SLH 2021, for various UH programs, statewide.

- Adds \$3,600,000 for athletic program subsidies.
- Adds 4.00 FTE permanent positions and \$1,208,020 in special funds to comply with campus safety training as established by Act 76, SLH 2023.
- Adds \$3,700,000 to continue the Hawaii Promise Scholarship program for the Community Colleges.

Public Library System

Adds \$550,000 for security services at various libraries.

Human Services

 Increases the Spouse and Child Abuse Special Fund ceiling by \$5,000,000 for Child Protective Services to fund operations and services necessary to comply with the Family First Prevention Services Act.

Economy

 Adds \$60,000,000 and \$25,000,000 in special funds to fold the HTA into the base budget.

<u>Agriculture</u>

- Adds \$1,000,000 for the DA BUX Program for the General Administration for Agriculture Program.
- Adds \$720,000 for the Farm to Foodbank Program for the Agricultural Development and Marketing Program.
- Adds \$733,076 in special funds for upgrades to the Animal Information System for the Rabies Quarantine Program.

Public Safety

- Adds \$2,456,750 for the Career Criminal Prosecution and Victim-Witness Assistance programs.
- Transfers \$3,956,927 in federal funds and \$9,405,469 in other federal funds appropriation ceilings to reflect federal awards anticipated to be transferred from DOD to the Department of Law Enforcement (DLE).
- Adds non-recurring funds amounting to \$6,919,624 in general funds and \$24,700,000 in other federal funds for hazard mitigation and emergency operations center projects under HI-EMA.
- Adds \$1,500,000 for training equipment and supplies, including firearms and ammunition for DLE.
- Adds \$2,600,000 for security guard services and security camera monitoring at the State Capitol.
- Trades-off \$3,730,000 in Federal Detention Center inmate housing costs from Non-State Facilities to cover WC costs for various correctional centers.

Transportation

- Adds \$13,200,000 in special funds for additional security equipment for Daniel K. Inouye International (DKII) Airport at Honolulu, Kahului Airport, Hilo International Airport, Ellison Onizuka Kona International Airport at Keāhole, and Līhu'e Airport.
- Adds \$10,000,000 in special funds for special maintenance contract for security for Airports Administration.
- Adds \$6,659,493 in special funds for various other current expenses for Honolulu Harbor.

- Adds \$3,000,000 in special funds for repair and maintenance for O'ahu highways.
- Adds \$2,000,000 in special funds for guardrail repair for island of Hawai'i highways.

Effective, Efficient, and Open Government

- Adds \$1,134,322 for increased electricity and utility costs for state buildings on O'ahu and the island of Hawai'i managed by the Department of Accounting and General Services (DAGS).
- Adds \$1,650,000 for support of the Enterprise Financial System project in the Accounting System Development and Maintenance program.
- Decreases state employee health premium payments by \$17,107,909.
- Adds \$13,356,628 to provide additional matching funds for broadband deployment grants.
- Increases the Mass Transit Special Fund ceiling by \$49,730,000 to facilitate disbursements.
- Increases the Unclaimed Property Trust Fund ceiling by \$4,000,000 to facilitate payment of claims.
- Increases the Department of Commerce and Consumer Affairs (DCCA) General Support Program's special fund ceiling by \$2,500,000 for department website redesign and call center.
- Increases DCCA's Insurance Regulatory Services
 Program's special fund ceiling by \$1,175,000 for captive
 insurance examination and marketing costs.

- Adds 5.00 FTE permanent positions and \$730,080 for state employee and intern recruitment, job fairs, and multi-media public outreach by the Department of Human Resources Development's Work Force Attraction, Selection, Classification, and Effectiveness Program.
- Adds \$2,200,000 for net increase in appropriation ceiling for federal and other federal funds to align with anticipated federal awards in Workforce Development and Unemployment Insurance programs.

Culture and Recreation

 Adds \$49,500,000 in special funds to provide the Stadium Development Special Fund with expenditure ceiling in FY 25.

The Capital Improvement Program Budget

The Executive Supplemental Budget includes amendments for FY 25 that total \$2.842 billion from all MOF for CIP costs. This represents an increase of 209.9 percent compared to FY 25 appropriations from Act 164, SLH 2023. There were no amendments for FY 24.

Significant requests for priority areas include the following (FY 25 G.O. bond funds unless otherwise noted). Additional information on funding distribution by MOF and department may be found in the forthcoming sections.

Wildfire Recovery, Mitigation and Response

2023 Wildfire Recovery

 Adds \$2,360,000 for West Maui and Upcountry fire prevention, erosion control, and fire suppression dip tanks on Maui. Adds \$6,600,000 in revenue bond funds and \$26,400,000 in federal funds for major repairs, rehabilitation, or reinstallation of state highway facilities in Lahaina due to the 2023 wildfires.

Health

- Adds \$9,960,000 for Kamā'ule'ule, Replace Air Handler Units, Exhaust Fans and Related Improvements, O'ahu.
- Adds \$4,200,000 for HSH, Bed Expansion for Guensberg and Bishop Buildings, O'ahu.
- Adds \$2,750,000 for Kalaupapa Settlement, Municipal Solid Waste Landfill Cover and Related Improvements, Moloka'i.
- Adds \$2,000,000 for Kamā'ule'ule, Biosafety Level 3 Laboratory, O'ahu.
- Adds \$25,500,000 for various projects for the Hawai'i Health Systems Corporation, statewide.
- Adds \$1,500,000 for various projects for the Kahuku Medical Center, O'ahu.

Housing

- Converts \$230,000,000 in operating general funds for deposit in the RHRF (\$180,000,000) and DURF (\$50,000,000) to G.O. bond funds.
- Converts \$45,000,000 in general funds from the operating budget to G.O. bond funds for SFA for teacher housing.
- Adds \$22,000,000 for School Street, Development of Elderly Housing, O'ahu.

- Adds \$10,000,000 for HPHA Lump Sum, Site and Building Improvements, Health and Safety Improvements, statewide.
- Adds \$25,000,000 for UH West O'ahu Infrastructure, On-Site Infrastructure, Phase 2, Kapolei, O'ahu.
- Adds \$10,000,000 for lwilei-Kapālama TOD Infrastructure Design, Oʻahu.

Environment

- Adds \$15,000,000 for renovations, repairs and maintenance, and improvements at State Parks, statewide.
- Adds \$700,000 for Shangri La Breakwater Removal, Oʻahu.
- Adds \$8,000,000 for Kawaihae North Small Boat Harbor, Hawai'i.

Education

Lower Education

- Adds \$26,000,000 for Lump Sum Compliance, statewide, to bring DOE in compliance with the Americans with Disabilities Act, including architectural barrier removal, and gender equity requirements.
- Adds \$49,000,000 for Lump Sum Project Completion, statewide, for construction management costs, purchase orders, utilities charges, change orders, and all other costs associated with the completion of a project.
- Adds \$10,000,000 for sewer system replacement at King Kekaulike High School, Maui.

 Adds \$3,500,000 for Youth Challenge Academy Buildings 1786 and 1787, Upgrades and Improvements, Oʻahu.

Higher Education

- Adds \$20,000,000 for UH System, Renew, Improve, and Modernize, statewide.
- Adds \$3,000,000 for Coconut Island, Sewer Line Replacement/Upgrades, Oʻahu.
- Adds \$7,300,000 for UH Hilo, Renew, Improve, and Modernize, Hawai'i.
- Adds \$8,000,000 for UH Mānoa, Holmes Hall, Oʻahu.
- Adds \$5,000,000 for UH West O'ahu, Renew, Improve, and Modernize, O'ahu.
- Adds \$5,000,000 for UH Mānoa, Mini Master Plan Phase 3, Kuykendall Hall, Oʻahu.
- Adds \$6,250,000 for John A. Burns School of Medicine Kaka'ako Buildings, Roof Replacement, O'ahu.
- Adds a total of \$101,200,000 to convert the MOF for various projects with general fund appropriations in FY 25 to G.O. bond funds.
- Adds \$3,000,000 for UH Mānoa, Waikīkī Aquarium Seawall Repair, Oʻahu.
- Adds \$9,000,000 for Waikīkī Aquarium Upgrades, Oʻahu.

Public Library System

 Adds \$10,000,000 for New Waikoloa Public Library, Hawai'i.

Effective, Efficient, and Open Government

- Adds \$4,750,000 for No. 1 Capitol District Building, Site and Accessibility Improvements, O'ahu.
- Adds \$5,000,000 for Enterprise Financial System, statewide.
- Adds \$1,000,000 for Decommissioning of the Kalanimoku Data Center, Oʻahu.

Human Services

- Adds \$20,000,000 in G.O. bond funds and \$20,000,000 in federal funds for Information Technology Modernization for the Comprehensive Child Welfare Information System, statewide.
- Adds \$1,628,000 for the Kawailoa Youth and Family Wellness Center (KYFWC) Replace Emergency Generators and Other Improvements. O'ahu.
- Adds \$683,000 for KYFWC Air Conditioning Systems Replacement and Related Improvements, O'ahu.

Economy

- Adds \$5,000,000 for Natural Energy Laboratory of Hawai'i Authority (NELHA), Potable Water Well, Hawai'i.
- Adds \$17,932,000 for NELHA, Construction of Two New Roads, Hawaii.

- Adds \$99,205,000 to restore funding for projects that had their FY 24 general fund appropriation partially or completely transferred to cover recovery costs for the Maui wildfires.
- Adds \$6,100,000 for Demolition and Removal of Existing Improvements (Uncle Billy's), Hilo, Hawai'i.

Agriculture

- Adds \$23,000,000 for State Irrigation System Reservoir Safety Improvements, Statewide, for the Agricultural Resource Management Program (ARMP).
- Adds \$6,000,000 for tar deposit remediation for the Hālawa Animal Industries Facility, Oʻahu, for the General Administration for Agriculture Program.
- Adds \$3,500,000 for Kahuku Agricultural Park Miscellaneous Improvements, O'ahu, for ARMP.
- Adds \$2,000,000 for Moloka'i Irrigation System Improvements, Moloka'i, for ARMP.
- Adds \$4,500,000 for Agricultural Warehouses, statewide.
- Adds \$6,470,000 for Kekaha Irrigation System Improvements, Kaua'i.
- Adds \$2,500,000 for Kekaha Bridge, Kaua'i.

Public Safety

 Adds \$20,000,000 for the Department of Public Safety (PSD)/Department of Corrections and Rehabilitation (DCR) New Kaua'i Community Correctional Center and Community Transitional Center, Kaua'i.

- Adds \$18,000,000 for HCF Perimeter Security Fence and Related Structural Repairs and Improvements, O'ahu.
- Adds \$3,500,000 for the Maui Community Correctional Center Perimeter Security Fence and Related Repairs, Maui.
- Adds \$3,000,000 for PSD/DCR New West Hawai'i Jail and Community Transitional Center, Hawai'i.
- Changes the expending agency of \$5,000,000 in FY 24 for Hālawa Correctional Facility – Consolidated Healthcare Unit, Oʻahu, from PSD to DAGS; and adds \$45,000,000 in FY 25 for the same project.
- Trades-off \$1,500,000 in FY 24 from the Women's Community Correctional Center (WCCC) Laundry Expansion and Related Improvements, O'ahu, to the WCCC Kitchen Expansion and Related Improvements, O'ahu.

Transportation

- Adds \$621,924,000 (\$500,224,000 in revenue bonds and \$121,700,000 in federal funds) for DKII Airport, Airport Improvements. O'ahu.
- Adds \$270,435,000 (\$103,751,000 in revenue bonds and \$166,684,000 in federal funds) for Airfield Improvements, statewide.
- Adds \$44,000,000 in revenue bonds for Honolulu Harbor Improvements, Oʻahu.
- Adds \$26,000,000 in revenue bonds for Hilo Harbor Improvements, Hawai'i.

- Adds \$294,300,000 (\$9,000,000 in special funds, \$63,700,000 in revenue bonds, and \$221,600,000 in federal funds) for Highway System Preservation Improvements, statewide.
- Adds \$139,774,000 (\$42,586,000 in revenue bonds and \$97,188,000 in federal funds) for Highway Traffic Operational Improvements, statewide.

THE STRENGTH OF COMMUNITY

We will never forget the day that took and changed the lives of so many on Maui. The devastating wildfires on August 8 took the lives of 100 loved ones and left thousands to deal with the devastation of their homes, the lives they once knew and the town of Lahaina, that was so dearly loved.

Through heartbreaking tragedy, the community rose. The local community came together and worked to provide food, shelter, and other necessities. The worldwide community showed its love and support to Maui through donations from far and wide. And, our community of state employees worked diligently with our county, federal and non-profit partners to support the state's response and wildfire victims.

We are fully committed to Maui's people and their recovery. The Executive Supplemental Budget proposes a plan to allow the state to address recovery costs over several years and, while there are still many unknowns, we will do our best to meet the challenges ahead.

The people of Maui have shown remarkable strength in the face of adversity. The days ahead may not be easy and they will continue to need our support. We will be there to support the community for the long term.

There is much to be done, and it is a high priority to support the health and welfare of Hawai'i's people. We will continue to fight to improve our cost of living and to make affordable housing available for all who need it. We must take every opportunity to invest in Hawai'i's future, to make our state a place we all, and especially our keiki, have opportunities to succeed.

With the support of the Legislature, we have already made major investments in our state and for our residents. We will continue to work hard and look forward to working with the Legislature during the 2024 Legislative Session for the people of Hawaii.

Sincerely,

JOSH GREEN, M.D. Governor of Hawaii

ah Mreen.D.

APPENDIX TO THE GOVERNOR'S MESSAGE

A. THE FY 25 EXECUTIVE SUPPLEMENTAL BUDGET RECOMMENDATIONS

THE OPERATING BUDGET

General Funds

For **FY 24**, there were no proposed general fund adjustments to the operating budget. The current appropriation level and recommended general fund amount for FY 24 is \$10.737 billion.

For **FY 25**, total proposed general fund adjustments to the operating budget amount to a net increase of \$326.8 million, or 3.3% more than the current appropriation level of \$9.896 billion. The recommended general fund amount for FY 25 is \$10.223 billion.

All Means of Financing

For **FY 24**, there were no proposed adjustments to the operating budget. The current appropriation level and recommended amount for all means of financing (MOF) for FY 24 is \$19.027 billion.

For **FY 25**, total proposed adjustments to the operating budget for all MOF amount to a net increase of \$1.036 billion, or 5.7% more than the current appropriation level of \$18.206 billion for all MOF. The recommended amount for all MOF for FY 25 is \$19.243 billion.

Breakdowns by MOF are as follows:

Means of Financing	FY 24 Act 164/2023 Appropriation (\$)	FY 24 Proposed <u>Adjustment</u> (\$)	FY 24 Recommended Appropriation (\$)
General Funds Special Funds Federal Funds Other Federal Funds Private Contributions County Funds Trust Funds Interdept. Transfers Revolving Funds Other Funds	10,736,611,097 3,560,088,942 3,212,210,398 367,837,341 903,067 209,721 476,371,973 90,143,176 561,717,926 20,677,825	 	10,736,611,097 3,560,088,942 3,212,210,398 367,837,341 903,067 209,721 476,371,973 90,143,176 561,717,926 20,677,825
Total	19,026,771,466		19,026,771,466
Means of <u>Financing</u>	FY 25 Act 164/2023 Appropriation (\$)	FY 25 Proposed <u>Adjustment</u> (\$)	FY 25 Recommended Appropriation (\$)
General Funds Special Funds Federal Funds Other Federal Funds Private Contributions County Funds Trust Funds Interdept. Transfers Revolving Funds Other Funds	9,896,004,553 3,615,327,915 3,240,138,088 359,433,118 903,067 209,721 423,675,825 91,564,699 557,925,299 21,216,288	326,769,171 212,854,564 214,996,641 77,855,535 (209,721) 4,372,878 (193,516) 199,952,841	10,222,773,724 3,828,182,479 3,455,134,729 437,288,653 903,067 428,048,703 91,371,183 757,878,140 21,216,288
Total	18,206,398,573	1,036,398,393	19,242,796,966

The distribution by department and the significant changes in the Operating Supplemental Budget by department are presented in the sections that follow.

THE CAPITAL IMPROVEMENT PROGRAM BUDGET

General Obligation Bond Funds

For **FY 24**, there were no proposed capital improvement program (CIP) adjustments for general obligation (G.O.) bond funds. The current G.O. bond fund and G.O. reimbursable (G.O.R.) bond fund appropriation level amount for FY 24 is \$887.2 million and \$9.9 million, respectively.

For **FY 25**, total proposed CIP adjustments for G.O. bond funds amount to a net increase of \$890.2 million, or 262.72% more than the total of the current G.O. bond fund appropriation level of \$338.9 million. The recommended G.O. bond fund amount for FY 25 is \$1.229 billion. There was no G.O.R. bond fund adjustment or appropriation for FY 25.

All Means of Financing

For **FY 24**, there were no proposed CIP adjustments for all MOF. The current appropriation level amount for FY 24 is \$2.933 billion.

For **FY 25**, total proposed CIP adjustments for all MOF amount to a net increase of \$2.842 billion, or 209.9% of the current level for all MOF of \$1.354 billion. The recommended amount for all MOF for FY 25 is \$4.196 billion.

Breakdowns by MOF are as follows:

Means of <u>Financing</u>	FY 24 Act 164/2023 Appropriation (\$)	FY 24 Proposed <u>Adjustment</u> (\$)	FY 24 Recommended <u>Appropriation</u> (\$)
General Funds Special Funds G.O. Bonds G.O.R. Bonds Revenue Bonds Federal Funds Other Federal Funds Private Contributions County Funds Trust Funds Interdept. Transfers Revolving Funds Other Funds	384,265,000 22,335,000 887,237,000 9,900,000 1,008,919,000 405,973,000 20,000 40,775,000 65,231,000		384,265,000 22,335,000 887,237,000 9,900,000 1,008,919,000 405,973,000 20,000 40,775,000 65,231,000
Total	2,933,046,000		2,933,046,000
Means of <u>Financing</u>	FY 25 Act 164/2023 Appropriation (\$)	FY 25 Proposed <u>Adjustment</u> (\$)	FY 25 Recommended Appropriation (\$)
Financing General Funds Special Funds G.O. Bonds	Act 164/2023 Appropriation	Proposed <u>Adjustment</u>	Recommended Appropriation
Financing General Funds Special Funds	Act 164/2023 <u>Appropriation</u> (\$) 254,877,000 15,456,000	Proposed <u>Adjustment</u> (\$) (106,200,000) 14,103,000	Recommended <u>Appropriation</u> (\$) 148,677,000 29,559,000

The distribution by department and the highlights of the CIP program by department are presented in the sections that follow.

B. THE GENERAL FUND EXPENDITURE CEILING

By law, general fund appropriations must comply with the expenditure ceiling requirements that are set forth in Section 9 of Article VII of the Hawai'i State Constitution and Section 37-92 of the Hawai'i Revised Statutes (HRS).

At the aggregate level that includes all branches of government, the total proposed appropriations from the general fund exceed the FY 24 expenditure ceiling but is within the expenditure ceiling for FY 25.

For the Executive Branch, the total proposed appropriations from the general fund (which include the Executive Supplemental Budget for FB 2023-25 and other specific appropriation measures to be submitted) exceeds the appropriation ceiling by \$163 million (or 1.5%) in FY 24 but is within the appropriation ceiling for FY 25. In FY 24, the excess was deemed necessary to support education services and other public interests.

C. TAX REFUND OR CREDIT AND DEPOSIT TO THE EMERGENCY AND BUDGET RESERVE FUND

Article VII, Section 6, of the Hawai'i State Constitution, requires that whenever the State general fund balance at the close of each of two successive fiscal years exceeds 5% of general fund revenues for each of the two fiscal years, the Legislature must provide for a tax refund or tax credit to the taxpayers of the State or make a deposit into one or more emergency funds, as provided by law.

Section 328L-3, HRS, provides that whenever general fund revenues for each of two successive fiscal years exceed revenues for each of the preceding fiscal years by 5%, 5%


of the general fund balance shall be deposited into the Emergency and Budget Reserve Fund.


For FY 22 and FY 23, general fund balances were greater than 5% of general fund revenues. However, it is important to note that the FY 22 and FY 23 general fund balances were adjusted to include certain transactions that were authorized for FY 22 and FY 23 but processed in the subsequent fiscal year. Due to a combination of timing issues with the enactment of the authorizing legislation and accounting system limitations, those transactions were processed in FY 23 and FY 24 but, for the purposes of the general fund financial plan, have been reflected as authorized in FY 22 and FY 23, respectively.

Although the general fund balance exceeded 5% of general fund revenues for FY 22 and FY 23, FY 22 and FY 23 total (tax and non-tax) general fund revenues did not exceed the respective previous year's revenues by 5% or more. Accordingly, the 2024 Legislature must provide for a tax refund or tax credit or make a deposit into one or more funds that serve as temporary supplemental sources of funding in times of emergency, economic downturn, or unforeseen reduction in revenues, or appropriate general funds for the prepayment of either or both of 1) debt service or 2) pension or other post-employment benefit liabilities.

D. THE DEBT LIMIT

Section 13 of Article VII of the Hawai'i State Constitution places a debt limit on G.O. bonds that may be issued by the State. It has been determined that the total amount of principal and interest calculated on: a) all bonds issued and outstanding; b) all bonds authorized and unissued; and c) all bonds proposed in the Executive Supplemental Budget (including State guaranties) will not cause the debt limit to be exceeded at the time of each bond issuance.






BUDGET IN BRIEF The FY 2025 Executive Supplemental Budget

Table of Contents

	P	age	Э
Governor's Message	i	-	xxii
The Operating and Capital Investment Budget - Statewide Summaries	1	-	26
The Operating and Capital Budget - Department Summaries and Highlights			
Plan of Organization	29		
Department of Accounting and General Services	30	-	33
Department of Agriculture	34	-	37
Department of the Attorney General	38	-	41
Department of Budget and Finance	42	-	45
Department of Business, Economic Development, and Tourism	46	-	49
Department of Commerce and Consumer Affairs	50	-	53
Department of Defense	54	-	57
Department of Education	58	-	65
Office of the Governor	66	-	69
Department of Hawaiian Home Lands	70	-	73
Department of Health			81
Department of Human Resources Development			85
Department of Human Services			89
Department of Labor and Industrial Relations			93
Department of Land and Natural Resources			97
Department of Law Enforcement			103
Office of the Lieutenant Governor	_		107
Department of Public Safety / Corrections and Rehabilitation			113
Department of Taxation			117
Department of Transportation			123
University of Hawaii	124	-	128
Historical Information	129	-	140





The Operating and Capital Budget Statewide Summaries

MULTI-YEAR FINANCIAL SUMMARY GENERAL FUND FISCAL YEARS 23 - 29

(in millions of dollars)

	Adj. Act.*	Estimated	Estimated	Estimated	Estimated	Estimated	Estimated
	FY 23	<u>FY 24</u>	<u>FY 25</u>	<u>FY 26</u>	<u>FY 27</u>	<u>FY 28</u>	FY 29
REVENUES:							
Executive Branch:	-1.7%	1.3%	5.2%	3.5%	3.5%	3.5%	3.5%
Tax revenues	9,200.3	9,319.9	9,804.5	10,147.7	10,502.9	10,870.5	11,250.9
Nontax revenues	965.4	841.2	852.7	872.3	877.9	901.1	917.2
Judicial Branch revenues	26.6	26.7	26.7	26.7	27.0	27.0	27.0
Other revenues	(0.1)	0.9	(68.3)	(86.2)	(114.1)	(141.2)	(95.7)
TOTAL REVENUES	10,192.2	10,188.7	10,615.6	10,960.5	11,293.8	11,657.4	12,099.5
EXPENDITURES							
Executive Branch:							
Operating	9,184.3	10,736.6	10,222.8	10,032.9	10,096.0	10,243.7	10,315.7
CIP	0.5	215.7	(136.3)	0.0	0.0	0.0	0.0
Specific appropriation/CB	1,567.6	377.6	203.0	259.6	292.3	300.4	300.3
Other expenditures/adjustments	4.4	51.2	235.6	148.9	148.9	48.9	48.9
Sub-total - Exec Branch	10,756.8	11,381.1	10,525.1	10,441.3	10,537.2	10,593.0	10,664.8
Legislative Branch	46.3	46.6	46.6	46.6	46.6	46.6	46.6
Judicial Branch	174.1	189.5	193.0	193.0	193.0	193.0	193.0
ОНА	2.3	3.3	3.0	3.0	3.0	3.0	3.0
Counties	0.1	-	-	-	-	-	-
Lapses	(347.3)	(80.0)	(80.0)	(80.0)	(80.0)	(80.0)	(80.0)
TOTAL EXPENDITURES	10,632.3	11,540.5	10,687.6	10,603.9	10,699.8	10,755.5	10,827.4
REV. OVER (UNDER) EXPEND.	(440.1)	(1,351.8)	(72.0)	356.6	594.0	901.9	1,272.1
CARRY-OVER BALANCE (DEFICIT)							
Beginning	2,619.0	2,178.9	827.0	755.0	1,111.6	1,705.7	2,607.6
Ending	2,178.9	827.0	755.0	1,111.6	1,705.7	2,607.6	3,879.7
EBRF (adds \$500M in FY23, Act 115/22; adds \$500M in FY24, Act							
164/23)	973.7	1,512.9	1,570.7	1,629.4	1,690.1	1,752.8	1,817.8
EBRF fund balance as % of prior yr revenues	9.5%	14.8%	15.4%	15.2%	15.3%	15.4%	15.4%

^{*} unaudited

Note: Due to rounding, details may not add to totals

The budgetary General Fund resources, expenditures and balances above are presented on a modified cash-basis. The State's normal practice is to utilize this modified cash-basis methodology for budgetary and financial planning purposes. Due to a combination of timing issues with enactment of various laws and accounting system limitations, certain transactions authorized for a fiscal year were recorded in the following fiscal year by the Department of Accounting and General Services. However, the financial plan records appropriations in the fiscal year for which the appropriation was authorized. In contrast, the State's audited financial statements are prepared on a modified accrual basis. Consequently, the modified cash basis information presented in this table is not directly comparable to the modified accrual basis information presented in the State's audited financial statements, and the difference in reporting may vary substantially

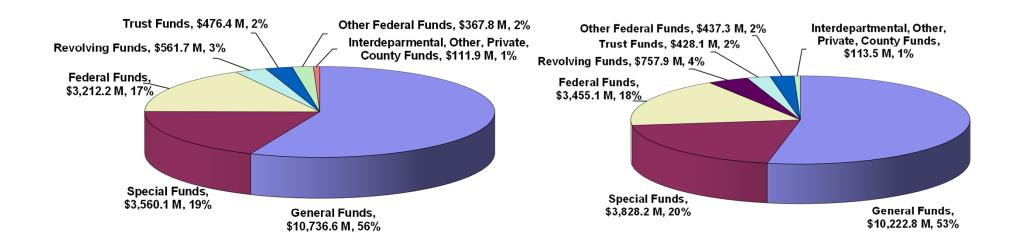
FY 25 Supplemental Operating Budget Statewide Totals by Means of Financing

		Act 164/2023	% of	Act 164/2023	% of	FY 2024	FY 2025	Total	% of	Total	% of
		FY 2024	Total	FY 2025	Total	Adjustments	Adjustments	FY 2024	Total	FY 2025	Total
	perm	36,951.80		36,727.30		-	152.50	36,951.80		36,879.80	
	temp	2,666.47		2,663.97		-	(24.00)	2,666.47		2,639.97	
General Funds	\$	10,736,611,097	56.4%	9,896,004,553	54.4%	-	326,769,171	10,736,611,097	56.4%	10,222,773,724	53.1%
	perm	7,260.33		7,241.33		-	10.46	7,260.33		7,251.79	
	temp	112.25		112.25		-	(0.75)	112.25		111.50	
Special Funds	\$	3,560,088,942	18.7%	3,615,327,915	19.9%	-	212,854,564	3,560,088,942	18.7%	3,828,182,479	19.9%
	perm	2,336.15		2,333.15		-	12.64	2,336.15		2,345.79	
	temp	342.38		337.38		-	6.70	342.38		344.08	
Federal Funds	\$	3,212,210,398	16.9%	3,240,138,088	17.8%	-	214,996,641	3,212,210,398	16.9%	3,455,134,729	18.0%
	perm	435.00		434.60		-	1.40	435.00		436.00	
	temp	263.30		261.80		-	(1.45)	263.30		260.35	
Other Federal Funds	\$	367,837,341	1.9%	359,433,118	2.0%	-	77,855,535	367,837,341	1.9%	437,288,653	2.3%
	perm	-		-		-	-	-		-	
	temp	-		-		-	-	-		-	
Private Contributions	\$	903,067	0.0%	903,067	0.0%	-	-	903,067	0.0%	903,067	0.0%
	perm	-		-		-	-	-		-	
	temp	3.00		3.00		-	(3.00)	3.00		-	
County Funds	\$	209,721	0.0%	209,721	0.0%	-	(209,721)	209,721	0.0%	-	0.0%
•	perm	92.00		92.00		-	- /	92.00		92.00	
	temp	10.00		10.00		-	-	10.00		10.00	
Trust Funds	\$	476,371,973	2.5%	423,675,825	2.3%	-	4,372,878	476,371,973	2.5%	428,048,703	2.2%
	perm	357.20		273.60		-	(2.00)	357.20		271.60	
	temp	44.60		34.10		-	` - ´	44.60		34.10	
Interdepartmental Transfers	\$	90,143,176	0.5%	91,564,699	0.5%	-	(193,516)	90,143,176	0.5%	91,371,183	0.5%
·	perm	-		-		-	- /	-		-	
	temp	_		-		-	-	-		-	
Am Rescue Plan Funds	\$	_	0.0%	-	0.0%	-	-	-	0.0%	-	0.0%
	perm	405.60		397.60		-	(1.75)	405.60		395.85	
	temp	124.50		124.50		-	(4.50)	124.50		120.00	
Revolving Funds	\$	561,717,926	3.0%	557,925,299	3.1%	_	199,952,841	561,717,926	3.0%	757,878,140	3.9%
ğ	perm	116.00		116.00		_	-	116.00		116.00	
	temp	-		-		-	-	-		-	
Other Funds	\$	20,677,825	0.1%	21,216,288	0.1%	_	_	20,677,825	0.1%	21,216,288	0.1%
	perm	47,954.08		47,615.58		_	173.25	47,954.08		47,788.83	*****
	temp	3,566.50		3,547.00		-	(27.00)	3,566.50		3,520.00	
TOTAL REQUIREMENTS	\$	19,026,771,466	100.0%	18,206,398,573	100.0%	-	1,036,398,393	19,026,771,466	100.0%	19,242,796,966	100.0%

FY 25 Supplemental Operating Budget Statewide Totals by Means of Financing

FY 2024 Supplemental Budget

FY 2025 Supplemental Budget



Total \$19.0 B

Total \$19.2 B

FY 25 Supplemental Operating Budget Statewide Totals By Department - All Funds

		Act 164/2023	% of	Act 164/2023	% of	FY 2024	FY 2025	Total	% of	Total	% of
		FY 2024	Total	FY 2025	Total	Adjustments	Adjustments	FY 2024	Total	FY 2025	Total
	perm	808.50		808.50		-	21.00	808.50		829.50	
	temp	27.00		27.00		-	(15.00)	27.00		12.00	
Accounting and General Services	\$	239,821,332	1.3%	210,305,745	1.2%	-	203,994,316	239,821,332	1.3%	414,300,061	2.2%
	perm	328.00		328.00		-	3.50	328.00		331.50	
	temp	14.50		14.50		-	(6.50)	14.50		8.00	
Agriculture	\$	64,469,653	0.3%	57,640,628	0.3%	-	2,334,785	64,469,653	0.3%	59,975,413	0.3%
-	perm	733.28		724.28		-	7.00	733.28		731.28	
	temp	58.50		47.50		-	-	58.50		47.50	
Attorney General	\$	124,947,791	0.7%	118,308,376	0.6%	-	2,888,143	124,947,791	0.7%	121,196,519	0.6%
•	perm	203.00		203.00		-	30.00	203.00		233.00	
	temp	138.00		138.00		-	3.00	138.00		141.00	
Business, Econ. Dev. & Tourism	\$	552,699,622	2.9%	408,471,500	2.2%	-	(92,881,918)	552,699,622	2.9%	315,589,582	1.6%
	perm	387.50		387.50		-	1.00	387.50		388.50	
	temp	_		_		_	_	-		_	
Budget and Finance	\$	4,768,088,452	25.1%	4,268,076,034	23.4%	_	237,223,689	4,768,088,452	25.1%	4,505,299,723	23.4%
3	perm	533.00		533.00		_	1.00	533.00		534.00	
	temp	18.00		18.00		_	_	18.00		18.00	
Commerce and Consumer Affairs	\$	108,044,694	0.6%	109,944,699	0.6%	_	8,255,029	108,044,694	0.6%	118,199,728	0.6%
	perm	299.00		292.00		_	19.00	299.00		311.00	
	temp	220.00		211.50		_	1.00	220.00		212.50	
Defense	\$	128,862,797	0.7%	119,257,487	0.7%	_	19,639,918	128,862,797	0.7%	138,897,405	0.7%
2 0.000	perm	20.473.25	070	20,490.75	070	_	6.00	20,473.25	070	20.496.75	0 70
	temp	2,147.00		2,147.00		_	-	2,147.00		2,147.00	
Education	\$	2,519,605,541	13.2%	2,443,882,394	13.4%	_	111,566,265	2,519,605,541	13.2%	2,555,448,659	13.3%
Education	perm	28.00	10.270	88.00	10.470	_	111,000,200	28.00	10.270	88.00	10.070
	temp	20.00		-		_	_	20.00		-	
Charter Schools	\$	136,065,632	0.7%	147,147,720	0.8%	_	15,709,042	136,065,632	0.7%	162,856,762	0.8%
Gharter Corlocis	perm	566.50	0.770	566.50	0.070	_	10,700,042	566.50	0.770	566.50	0.070
	temp	-		-		_	_	-		-	
Public Libraries	\$	48,558,615	0.3%	50,426,297	0.3%	_	1,434,756	48,558,615	0.3%	51,861,053	0.3%
1 abile Libraries	perm	30.00	0.570	30.00	0.570	_	1,434,730	30.00	0.070	30.00	0.570
	temp	23.00		23.00		_	_	23.00		23.00	
Governor	\$	5,341,153	0.0%	5,426,774	0.0%	_	_	5,341,153	0.0%	5,426,774	0.0%
Covernor	perm	204.00	0.070	204.00	0.070	_	_	204.00	0.070	204.00	0.070
	temp	2.00		2.00		_	6.00	2.00		8.00	
Hawaiian Home Lands	\$	65,311,961	0.3%	65,679,870	0.4%	_	20,194,533	65,311,961	0.3%	85,874,403	0.4%
Hawalian Home Lands	perm	2,954.72	0.570	2,961.72	0.470		30.50	2,954.72	0.070	2,992.22	0.470
	temp	398.25		398.25		_	(15.50)	398.25		382.75	
Health	\$	1,169,504,286	6.1%	1,263,694,001	6.9%	-	47,110,357	1,169,504,286	6.1%	1,310,804,358	6.8%
i icaili i	φ perm	2,835.25	0.1/0	2,835.25	0.5%	_	47,110,357	2,835.25	0.1/0	2,835.25	0.0 /0
	•	2,033.23		2,033.23		_	- 1	2,030.20		2,000.20	
Health - HHSC	temp \$	837,908,325	4.4%	833,443,597	4.6%	_	232,500	837,908,325	4.4%	833,676,097	4.3%
ricalui - rii ioo	φ	001,300,323	7.4 /0	000,440,087	4.0 /0	· -	232,500	001,300,020	7.4 /0	055,070,097	→. J /0

FY 25 Supplemental Operating Budget Statewide Totals By Department - All Funds

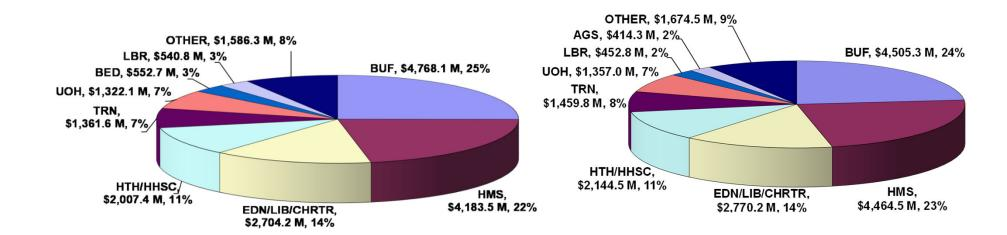
		Act 164/2023	% of	Act 164/2023	% of	FY 2024	FY 2025	Total	% of	Total	% of
	_	FY 2024	Total	FY 2025	Total	Adjustments	Adjustments	FY 2024	Total	FY 2025	Total
	perm	96.00		96.00		-	4.00	96.00		100.00	
	temp	- 		- -		-	-	<u>-</u>			
Human Resources Development	\$	34,142,948	0.2%	32,268,603	0.2%	-	939,892	34,142,948	0.2%	33,208,495	0.2%
	perm	2,312.75		2,312.75		-	11.75	2,312.75		2,324.50	
	temp	89.00		89.00		-	4.00	89.00		93.00	
Human Services	\$	4,183,530,027	22.0%	4,218,499,535	23.2%	-	246,008,520	4,183,530,027	22.0%	4,464,508,055	23.2%
	perm	529.00		529.00		=	1.00	529.00		530.00	
	temp	19.50	0.50/	19.50	0.40/	-	(1.00)	19.50	0.50/	18.50	0.40/
Law Enforcement	\$	87,819,245	0.5%	65,238,306	0.4%	-	17,862,646	87,819,245	0.5%	83,100,952	0.4%
	perm	541.50		541.50		-	-	541.50		541.50	
	temp	64.50	0.00/	64.50	0.50/	-	-	64.50	0.00/	64.50	0.40/
Labor and Industrial Relations	\$	540,786,587	2.8%	450,269,243	2.5%	-	2,500,000	540,786,587	2.8%	452,769,243	2.4%
	perm	1,061.00		1,086.00		-	3.00	1,061.00		1,089.00	
	temp	49.00	4.00/	49.00	4 40/	-	-	49.00	4.00/	49.00	4.00/
Land and Natural Resources	\$	354,764,801	1.9%	253,494,187	1.4%	-	95,325,815	354,764,801	1.9%	348,820,002	1.8%
	perm	17.00		17.00		-	-	17.00		17.00	
	temp	-	0.00/	-	0.00/	-	-	-	0.00/	-	0.00/
Lieutenant Governor	\$	2,619,967	0.0%	2,665,231	0.0%	-	-	2,619,967	0.0%	2,665,231	0.0%
	perm	3,030.60		2,615.60		-	- (0.00)	3,030.60		2,615.60	
	temp	46.00		46.00		-	(3.00)	46.00		43.00	
Public Safety	\$	325,147,637	1.7%	318,718,244	1.8%	-	225,143	325,147,637	1.7%	318,943,387	1.7%
	perm	-		-		-	-	-		-	
	temp	-		-		-	-	-		-	
Subsidies	\$	-	0.0%	-	0.0%	-	-	-	0.0%	-	0.0%
	perm	412.00		415.00		-	(1.00)	412.00		414.00	
	temp	99.00		99.00		-	1.00	99.00		100.00	
Taxation	\$	44,993,119	0.2%	42,029,076	0.2%	-	538,831	44,993,119	0.2%	42,567,907	0.2%
	perm	2,770.00		2,750.00		-	1.00	2,770.00		2,751.00	
	temp	35.00		35.00		-	(1.00)	35.00		34.00	
Transportation	\$	1,361,602,667	7.2%	1,394,341,502	7.7%	-	65,468,327	1,361,602,667	7.2%	1,459,809,829	7.6%
	perm	6,800.23		6,800.23		-	34.50	6,800.23		6,834.73	
	temp	118.25		118.25		-	-	118.25		118.25	
University of Hawaii	\$	1,322,134,614	6.9%	1,327,169,524	7.3%	-	29,827,804	1,322,134,614	6.9%	1,356,997,328	7.1%
	perm	47,954.08		47,615.58		-	173.25	47,954.08		47,788.83	
	temp	3,566.50		3,547.00		-	(27.00)	3,566.50		3,520.00	
TOTAL REQUIREMENTS	\$ __	19,026,771,466	100.0%	18,206,398,573	100.0%	-	1,036,398,393	19,026,771,466	100.0%	19,242,796,966	100.0%

This page is intentionally left blank

FY 25 Supplemental Operating Budget Statewide Totals by Department - All Funds

FY 2024 Supplemental Budget

FY 2025 Supplemental Budget



Total \$19.0 B

Total \$19.2 B

FY 25 Supplemental Operating Budget Statewide Totals By Department - General Funds

		Act 164/2023 FY 2024	% of Total	Act 164/2023 FY 2025	% of Total	FY 2024 Adjustments	FY 2025 Adjustments	Total FY 2024	% of Total	Total FY 2025	% of Total
	perm	677.50		677.50		-	20.00	677.50		697.50	
	temp	22.00		22.00		-	(13.00)	22.00		9.00	
Accounting and General Services	\$	162,509,241	1.5%	132,626,685	1.3%	-	4,083,821	162,509,241	1.5%	136,710,506	1.3%
-	perm	204.68		204.68		-	4.50	204.68		209.18	
	temp	-		-		-	-	-		-	
Agriculture	\$	27,151,916	0.3%	20,005,346	0.2%	-	2,092,876	27,151,916	0.3%	22,098,222	0.2%
•	perm	392.94		389.94		-	8.00	392.94		397.94	
	temp	18.51		18.51		-	0.50	18.51		19.01	
Attorney General	\$	48,767,486	0.5%	45,149,158	0.5%	-	3,167,452	48,767,486	0.5%	48,316,610	0.5%
	perm	120.46		120.46		-	28.00	120.46		148.46	
	temp	46.00		46.00		-	-	46.00		46.00	
Business, Econ. Dev. & Tourism	\$	395,480,200	3.7%	254,542,344	2.6%	-	(169,720,664)	395,480,200	3.7%	84,821,680	0.8%
	perm	200.50		200.50		-	· - ′	200.50		200.50	
	temp	-		-		-	-	-		-	
Budget and Finance	\$	4,248,411,310	39.6%	3,750,588,858	37.9%	-	183,049,795	4,248,411,310	39.6%	3,933,638,653	38.5%
-	perm	-		-		-	-	-		-	
	temp	-		-		-	-	-		-	
Commerce and Consumer Affairs	\$	2,940,000	0.0%	2,940,000	0.0%	-	-	2,940,000	0.0%	2,940,000	0.0%
	perm	176.00		172.00		-	20.00	176.00		192.00	
	temp	96.25		93.75		-	-	96.25		93.75	
Defense	\$	35,002,382	0.3%	31,473,765	0.3%	-	8,302,314	35,002,382	0.3%	39,776,079	0.4%
	perm	19,702.75		19,720.25		-	6.00	19,702.75		19,726.25	
	temp	2,007.50		2,007.50		-	-	2,007.50		2,007.50	
Education	\$	2,124,901,834	19.8%	2,049,077,753	20.7%	-	111,566,265	2,124,901,834	19.8%	2,160,644,018	21.1%
	perm	21.12		81.12		-	-	21.12		81.12	
	temp	-		-		-	-	-		-	
Charter Schools	\$	129,223,632	1.2%	140,305,720	1.4%	-	15,709,042	129,223,632	1.2%	156,014,762	1.5%
	perm	566.50		566.50		-	-	566.50		566.50	
	temp	-		-		-	-	-		-	
Public Libraries	\$	43,193,371	0.4%	45,061,053	0.5%	-	800,000	43,193,371	0.4%	45,861,053	0.4%
	perm	30.00		30.00		-	-	30.00		30.00	
	temp	23.00		23.00		-	-	23.00		23.00	
Governor	\$	5,341,153	0.0%	5,426,774	0.1%	-	-	5,341,153	0.0%	5,426,774	0.1%
	perm	200.00		200.00		-	-	200.00		200.00	
	temp	=		=		-	-	=		=	
Hawaiian Home Lands	\$	26,428,191	0.2%	26,796,100	0.3%	-	20,000,000	26,428,191	0.2%	46,796,100	0.5%
	perm	94.00		94.00		-	4.00	94.00		98.00	
	temp	=		-		-	-	=		-	
Human Resources Development	\$	28,269,622	0.3%	26,390,623	0.3%	-	939,892	28,269,622	0.3%	27,330,515	0.3%

FY 25 Supplemental Operating Budget Statewide Totals By Department - General Funds

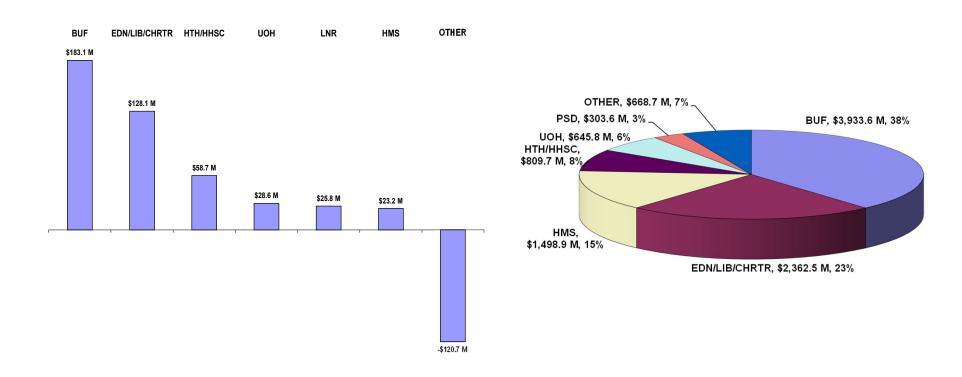
		Act 164/2023 FY 2024	% of Total	Act 164/2023 FY 2025	% of Total	FY 2024 Adjustments	FY 2025 Adjustments	Total FY 2024	% of Total	Total FY 2025	% of Total
	perm	1,240.73		1,240.73		-	8.00	1,240.73		1,248.73	
	temp	15.50		15.50		-	(1.00)	15.50		14.50	
Human Services	\$	1,440,535,123	13.4%	1,475,717,885	14.9%	-	23,178,227	1,440,535,123	13.4%	1,498,896,112	14.7%
	perm	2,458.62		2,462.62		-	21.50	2,458.62		2,484.12	
	temp	189.50		189.50		-	(11.50)	189.50		178.00	
Health	\$	542,045,218	5.0%	565,500,389	5.7%	-	58,477,572	542,045,218	5.0%	623,977,961	6.1%
	perm	-		-		-	-	-		-	
	temp	-		-		-	-	-		-	
Health - HHSC	\$	204,275,303	1.9%	185,458,303	1.9%	-	232,500	204,275,303	1.9%	185,690,803	1.8%
	perm	415.00		415.00		-	-	415.00		415.00	
	temp	8.50		8.50		-	-	8.50		8.50	
Law Enforcement	\$	72,977,198	0.7%	41,499,479	0.4%	-	4,500,250	72,977,198	0.7%	45,999,729	0.4%
	perm	194.73		194.73		-	-	194.73		194.73	
	temp	14.96		14.96		-	-	14.96		14.96	
Labor and Industrial Relations	\$	67,138,283	0.6%	26,686,049	0.3%	-	-	67,138,283	0.6%	26,686,049	0.3%
	perm	719.25		744.25		-	3.00	719.25		747.25	
	temp	26.50		26.50		-	-	26.50		26.50	
Land and Natural Resources	\$	168,046,621	1.6%	109,708,744	1.1%	-	25,796,350	168,046,621	1.6%	135,505,094	1.3%
	perm	17.00		17.00		-	-	17.00		17.00	
	temp	-		-		-	-	-		-	
Lieutenant Governor	\$	2,319,967	0.0%	2,365,231	0.0%	-	-	2,319,967	0.0%	2,365,231	0.0%
	perm	2,936.60		2,609.60		-	-	2,936.60		2,609.60	
	temp	-		-		-	-	-		-	
Public Safety	\$	302,597,771	2.8%	303,134,846	3.1%	-	434,864	302,597,771	2.8%	303,569,710	3.0%
	perm	-		-		-	-	-		-	
	temp	-		-		-	-	-		-	
Subsidies	\$	-	0.0%	-	0.0%	-	-	-	0.0%	-	0.0%
	perm	412.00		415.00		-	(1.00)	412.00		414.00	
	temp	86.00		86.00		-	1.00	86.00		87.00	
Taxation	\$	41,389,717	0.4%	38,401,456	0.4%	-	538,831	41,389,717	0.4%	38,940,287	0.4%
	perm	-		-		-	-	-		-	
	temp	-		=		-	-	=		=	
Transportation	\$	3,600,000	0.0%	-	0.0%	-	5,000,000	3,600,000	0.0%	5,000,000	0.0%
	perm	6,171.42		6,171.42		-	30.50	6,171.42		6,201.92	
	temp	112.25		112.25		-	-	112.25		112.25	
University of Hawaii	\$	614,065,558	5.7%	617,147,992	6.2%	-	28,619,784	614,065,558	5.7%	645,767,776	6.3%
•	perm	36,951.80		36,727.30		=	152.50	36,951.80		36,879.80	
	temp	2,666.47		2,663.97		-	(24.00)	2,666.47		2,639.97	
TOTAL REQUIREMENTS	\$_	10,736,611,097	100.0%	9,896,004,553	100.0%	-	326,769,171	10,736,611,097	100.0%	10,222,773,724	100.0%

This page is intentionally left blank

FY 25 Supplemental Operating Budget Statewide Totals by Department - General Fund

FY 2025
Supplemental Budget
Adjustments

FY 2025 Supplemental Budget



Total \$326.8 M

Total \$10.2 B

FY 24 Operating Budget
Statewide Position Ceiling Totals By Department By Means of Financing

						Private			Inter-Dept				
		General	Special	Federal	Other Fed	Contrib	County	Trust	Trsfs	Am Rescue	Revolving	Other	Total
		Fund	Funds	Funds	Funds	Funds	Funds	Funds	Funds	PIn Funds	Funds	Funds	by Dept
	Perm	677.50	32.00	5.00	-	-	-	=	44.00	-	50.00	=	808.50
	Temp	22.00	3.00	1.00	-	-	-	1.00	-	-	-	-	27.00
Accounting & General Services	Total	699.50	35.00	6.00	-	-	-	1.00	44.00	-	50.00	-	835.50
	Perm	204.68	92.82	0.75	3.25	-	-	1.00	-	-	25.50	-	328.00
	Temp	-	-	-	6.00	-	-	-	-	-	8.50	-	14.50
Agriculture	Total	204.68	92.82	0.75	9.25	-	-	1.00	-	-	34.00	-	342.50
	Perm	392.94	31.40	-	159.64	-	-	1.00	118.20	-	30.10	-	733.28
	Temp	18.51	1.00	5.73	1.66	-	-	-	29.60	-	2.00	-	58.50
Attorney General	Total	411.45	32.40	5.73	161.30	-	-	1.00	147.80	-	32.10	-	791.78
	Perm	120.46	45.50	6.00	8.04	-	-	-	-	-	23.00	-	203.00
	Temp	46.00	24.00	7.00	10.00	-	-	-	-	-	51.00	-	138.00
Business, Econ. Dev. & Tourism	Total	166.46	69.50	13.00	18.04	-	-	-	-	-	74.00	-	341.00
	Perm	200.50	-	-	-	-	-	71.00	-	-	-	116.00	387.50
	Temp	-	-	-	-	-	-	-	-	-	-	-	-
Budget and Finance	Total	200.50	-	-	-	-	-	71.00	-	-	-	116.00	387.50
	Perm	-	525.00	-	-	-	-	8.00	-	-	-	-	533.00
	Temp	-	14.00	-	-	-	-	4.00	-	-	-	-	18.00
Commerce & Consumer Affairs	Total	-	539.00	-	-	-	-	12.00	-	-	-	-	551.00
	Perm	176.00	-	4.00	119.00	-	-	-	-	-	-	-	299.00
	Temp	96.25	-	5.00	116.75	-	-	-	-	-	2.00	-	220.00
Defense	Total	272.25	-	9.00	235.75	-	-	-	-	-	2.00	-	519.00
	Perm	19,702.75	23.00	720.50	-	-	-	-	-	-	27.00	-	20,473.25
	Temp	2,007.50	-	136.50	1.00	-	-	-	-	-	2.00	-	2,147.00
Education	Total	21,710.25	23.00	857.00	1.00	-	-	-	-	-	29.00	-	22,620.25
	Perm	21.12	-	6.88	-	-	-	-	-	-	-	-	28.00
	Temp	-	-	-	-	-	-	-	-	-	-	-	-
Charter Schools	Total	21.12	-	6.88	-	-	-	-	-	-	-	-	28.00
	Perm	566.50	-	-	-	-	-	-	-	-	-	-	566.50
	Temp	-	-	-	-	-	-	-	-	-	-	-	-
Public Libraries	Total	566.50	-	-	-	-	-	-	-	-	-	-	566.50
	Perm	30.00	-	-	-	-	-	-	-	-	-	-	30.00
	Temp	23.00	-	-	-	-	-	-	-	-	-	-	23.00
Governor	Total	53.00	-	-	-	-	-	-	-	-	-	-	53.00
	Perm	200.00	-	4.00	-	-	-	-	-	-	-	-	204.00
	Temp	-	-	2.00	-	-	-	-	-	-	-	-	2.00
Hawaiian Home Lands	Total	200.00	-	6.00	-	-	-	-	-	-	-	-	206.00
	Perm	1,240.73	1.56	993.46	-	-	-	-	-	-	77.00	-	2,312.75
	Temp	15.50	-	56.50	-	-	-	-	-	-	17.00	-	89.00
Human Services	Total	1,256.23	1.56	1,049.96	_	_	_	-	-	-	94.00	-	2,401.75

FY 24 Operating Budget
Statewide Position Ceiling Totals By Department By Means of Financing

						Private			Inter-Dept				
		General	Special	Federal	Other Fed	Contrib	County	Trust	Trsfs	Am Rescue	Revolving	Other	Total
		Fund	Funds	Funds	Funds	Funds	Funds	Funds	Funds	PIn Funds	Funds	Funds	by Dept
	Perm	94.00	-	=	-	-	-	-	2.00	-	=	=	96.00
	Temp	=	-	-	=	=	-	-	-	-	-	=	-
Human Resources Development	Total	94.00	-	-	-	-	-	-	2.00	-	-	-	96.00
	Perm	2,458.62	153.35	192.55	85.20	-	-	-	11.00	-	54.00	-	2,954.72
	Temp	189.50	16.00	78.90	110.85	-	-	-	3.00	-	-	-	398.25
Health	Total	2,648.12	169.35	271.45	196.05	-	-	-	14.00	-	54.00	-	3,352.97
	Perm	-	2,835.25	-	-	-	-	-	-	-	-	-	2,835.25
	Temp	-	=	-	-	=	-	-	-	-	=	=	-
Health - HHSC	Total	_	2,835.25	-	-	_	_	-	_	-	_	-	2,835.25
	Perm	415.00	1.00	3.00	-	=	-	-	102.00	-	8.00	=	529.00
	Temp	8.50	=	5.00	1.00	=	-	-	5.00	-	=	=	19.50
Law Enforcement	Total	423.50	1.00	8.00	1.00	_	_	-	107.00	_	8.00	-	548.50
	Perm	194.73	=	263.70	53.07	=	-	11.00	-	-	19.00	=	541.50
	Temp	14.96	=	38.00	6.54	=	-	5.00	-	-	=	=	64.50
Labor and Industrial Relations	Total	209.69	-	301.70	59.61	_	_	16.00	_	-	19.00	-	606.00
	Perm	719.25	285.00	47.75	6.00	-	-	-	-	-	3.00	-	1,061.00
	Temp	26.50	5.25	1.75	8.50	=	-	-	7.00	-	=	=	49.00
Land and Natural Resources	Total	745.75	290.25	49.50	14.50	_	_	-	7.00	-	3.00	-	1,110.00
	Perm	17.00	=	-	-	=	-	-	-	-	=	=	17.00
	Temp	-	-	-	-	-	-	-	-	-	-	-	-
Lieutenant Governor	Total	17.00	-	-	-	-	-	-	-	-	-	-	17.00
	Perm	2,936.60	4.00	-	-	-	-	-	80.00	-	10.00	-	3,030.60
	Temp	-	-	-	1.00	-	3.00	-	-	-	42.00	-	46.00
Public Safety	Total	2,936.60	4.00	-	1.00	-	3.00	-	80.00	-	52.00	-	3,076.60
	Perm	-	-	-	-	-	-	-	-	-	-	-	-
	Temp	-	-	-	-	-	-	-	-	-	-	-	-
Subsidies	Total		_	-	-	_	-	_	-	_	-	_	
	Perm	412.00	-	-	-	-	-	-	-	-	-	-	412.00
	Temp	86.00	13.00	-	-	-	-	-	-	-	-	-	99.00
Taxation	Total	498.00	13.00			_	_	-	-	_	-	-	511.00
	Perm	-	2,762.20	7.00	0.80	-	-	-	-	-	=	=	2,770.00
	Temp	-	34.00	1.00	-	-	-	-	-	-	-	-	35.00
Transportation	Total	-	2,796.20	8.00	0.80	_	-	-	-	-	-	-	2,805.00
	Perm	6,171.42	468.25	81.56	-	-	-	-	-	-	79.00	-	6,800.23
	Temp	112.25	2.00	4.00	-	-	-	-	-	-	-	-	118.25
University of Hawaii	Total	6,283.67	470.25	85.56	-	_	_	-	-	-	79.00	-	6,918.48
	Perm	36,951.80	7,260.33	2,336.15	435.00	-	-	92.00	357.20	-	405.60	116.00	47,954.08
TOTAL POOLTION OF UNIO	Temp	2,666.47	112.25	342.38	263.30	-	3.00	10.00	44.60	-	124.50	-	3,566.50
TOTAL POSITION CEILING	Total	39,618.27	7,372.58	2,678.53	698.30	-	3.00	102.00	401.80	-	530.10	116.00	51,520.58

FY 25 Operating Budget
Statewide Position Ceiling Totals By Department By Means of Financing

						Private			Inter-Dept				
		General	Special	Federal	Other Fed	Contrib	County	Trust	Trsfs	Am Rescue	Revolving	Other	Total
		Fund	Funds	Funds	Funds	Funds	Funds	Funds	Funds	PIn Funds	Funds	Funds	by Dept
	Perm	697.50	34.00	5.00	-	-	-	-	43.00	-	50.00	-	829.50
	Temp	9.00	1.00	1.00	-	-	-	1.00	-	-	-	-	12.00
Accounting & General Services	Total	706.50	35.00	6.00	-	-	-	1.00	43.00	-	50.00	-	841.50
	Perm	209.18	92.82	0.75	3.25	-	-	-	-	-	25.50	-	331.50
	Temp	-	-	-	6.00	-	-	-	-	-	2.00	-	8.00
Agriculture	Total	209.18	92.82	0.75	9.25	-	-	-	-	-	27.50	-	339.50
	Perm	397.94	29.40	-	159.24	-	-	1.00	113.60	-	30.10	-	731.28
	Temp	19.01	1.00	5.23	1.16	-	-	-	19.10	-	2.00	-	47.50
Attorney General	Total	416.95	30.40	5.23	160.40	-	-	1.00	132.70	-	32.10	-	778.78
	Perm	148.46	45.50	6.00	8.04	-	-	-	-	-	25.00	-	233.00
	Temp	46.00	25.25	7.00	11.75	-	-	-	-	-	51.00	-	141.00
Business, Econ. Dev. & Tourism	Total	194.46	70.75	13.00	19.79	-	-	-	-	-	76.00	-	374.00
	Perm	200.50	-	-	-	-	-	72.00	-	-	-	116.00	388.50
	Temp	-	-	-	-	-	-	-	-	-	-	-	-
Budget and Finance	Total	200.50	-	-	-	-	-	72.00	-	-	-	116.00	388.50
	Perm	-	526.00	-	-	-	-	8.00	-	-	-	-	534.00
	Temp	-	14.00	-	-	-	-	4.00	-	-	-	-	18.00
Commerce & Consumer Affairs	Total	-	540.00	-	-	-	-	12.00	-	-	-	-	552.00
	Perm	192.00	-	-	119.00	-	-	-	-	-	-	-	311.00
	Temp	93.75	-	1.00	115.75	-	-	-	-	-	2.00	-	212.50
Defense	Total	285.75	-	1.00	234.75	-	-	-	-	-	2.00	-	523.50
	Perm	19,726.25	23.00	720.50	-	-	-	-	-	-	27.00	-	20,496.75
	Temp	2,007.50	-	136.50	1.00	-	-	-	-	-	2.00	-	2,147.00
Education	Total	21,733.75	23.00	857.00	1.00	-	-	-	-	-	29.00	-	22,643.75
	Perm	81.12	-	6.88	-	-	-	-	-	-	-	-	88.00
	Temp	-	-	-	-	-	-	-	-	-	-	-	-
Charter Schools	Total	81.12	-	6.88	-	-	-	-	-	-	-	-	88.00
	Perm	566.50	-	-	-	-	-	-	-	-	-	-	566.50
	Temp	-	-	-	-	-	-	-	-	-	-	-	-
Public Libraries	Total	566.50	-	-	-	-	-	-	-	-	-	-	566.50
	Perm	30.00	-	-	-	-	-	-	-	-	-	-	30.00
	Temp	23.00	-	-	-	-	-	-	-	-	-	-	23.00
Governor	Total	53.00	-	-	-	-	-	-	-	-	-	-	53.00
	Perm	200.00	-	4.00	-	-	-	-	-	-	-	-	204.00
	Temp	-	-	8.00	-	-	-	-	-	-	-	-	8.00
Hawaiian Home Lands	Total	200.00	-	12.00	-	-	-	-	-	-	-	-	212.00
	Perm	1,248.73	1.87	1,000.90	-	-	-	-	-	-	73.00	-	2,324.50
	Temp	14.50	-	59.50	-	-	-	-	-	=	19.00	=	93.00
Human Services	Total	1,263.23	1.87	1,060.40	_	-	_	_	-	_	92.00	-	2,417.50

FY 25 Operating Budget
Statewide Position Ceiling Totals By Department By Means of Financing

						Private			Inter-Dept				
		General	Special	Federal	Other Fed	Contrib	County	Trust	Trsfs	Am Rescue	Revolving	Other	Total
		Fund	Funds	Funds	Funds	Funds	Funds	Funds	Funds	PIn Funds	Funds	Funds	by Dept
	Perm	98.00	-	-	-	-	-	-	2.00	-	-	-	100.00
	Temp	-	-	-	-	-	-	-	-	-	-	-	-
Human Resources Development	Total	98.00	-	-	-	-	-	-	2.00	-	-	-	100.00
	Perm	2,484.12	158.50	197.75	86.60	-	-	-	11.00	-	54.25	-	2,992.22
	Temp	178.00	17.00	77.10	107.65	-	-	-	3.00	-	-	-	382.75
Health	Total	2,662.12	175.50	274.85	194.25	_	-	-	14.00	-	54.25	-	3,374.97
	Perm	-	2,835.25	-	-	=	-	-	-	=	-	=	2,835.25
	Temp	-	-	-	-	-	-	-	-	=	-	-	-
Health - HHSC	Total	-	2,835.25	-	-	-	-	-	-	-	-	-	2,835.25
	Perm	415.00	1.00	4.00	-	-	-	-	102.00	=	8.00	-	530.00
	Temp	8.50	-	4.00	1.00	-	-	-	5.00	=	-	-	18.50
Law Enforcement	Total	423.50	1.00	8.00	1.00	-	-	-	107.00	-	8.00	-	548.50
	Perm	194.73	=	263.70	53.07	=	-	11.00	-	=	19.00	=	541.50
	Temp	14.96	-	38.00	6.54	-	-	5.00	-	=	-	-	64.50
Labor and Industrial Relations	Total	209.69	-	301.70	59.61	-	-	16.00	-	-	19.00	-	606.00
	Perm	747.25	285.00	47.75	6.00	=	-	-	-	-	3.00	=	1,089.00
	Temp	26.50	5.25	1.75	8.50	-	-	-	7.00	=	-	-	49.00
Land and Natural Resources	Total	773.75	290.25	49.50	14.50	-	-	-	7.00	-	3.00	-	1,138.00
	Perm	17.00	-	-	-	-	-	-	-	=	-	-	17.00
	Temp		-	-	-	-	-	-	-	-	-	-	
Lieutenant Governor	Total	17.00		-	-	_	_	-	_	-		_	17.00
	Perm	2,609.60	4.00	-	-	-	-	-	-	-	2.00	-	2,615.60
	Temp	-		-	1.00	-	-	-	-	-	42.00	-	43.00
Public Safety	Total	2,609.60	4.00	-	1.00	_	_	-	_	-	44.00	_	2,658.60
	Perm	-	-	-	-	-	-	-	-	-	-	-	-
	Temp	-	-	-	-	-	-	-	-	-	-	-	-
Subsidies	Total	-	-	-	-	_	_	-	_	-	_	_	
	Perm	414.00	-	-	-	-	-	-	-	-	-	-	414.00
	Temp	87.00	13.00	-	-	-	-	-	-	-	-	-	100.00
Taxation	Total	501.00	13.00			_	-	-	_	-	_	_	514.00
	Perm	-	2,743.20	7.00	0.80	-	-	-	-	-	-	-	2,751.00
	Temp	-	33.00	1.00	-	-	-	-	-	-	-	-	34.00
Transportation	Total	-	2,776.20	8.00	0.80	_	_	-	-	-		-	2,785.00
	Perm	6,201.92	472.25	81.56	-	-	-	-	-	-	79.00	-	6,834.73
	Temp	112.25	2.00	4.00	-	-	-	-	-	-	-	-	118.25
University of Hawaii	Total	6,314.17	474.25	85.56	-	_	-	-		-	79.00	-	6,952.98
	Perm	36,879.80	7,251.79	2,345.79	436.00	-	-	92.00	271.60	-	395.85	116.00	47,788.83
TOTAL BOOLTION OF U.S.	Temp	2,639.97	111.50	344.08	260.35	-	-	10.00	34.10	-	120.00	-	3,520.00
TOTAL POSITION CEILING	Total	39,519.77	7,363.29	2,689.87	696.35	-	-	102.00	305.70	-	515.85	116.00	51,308.83

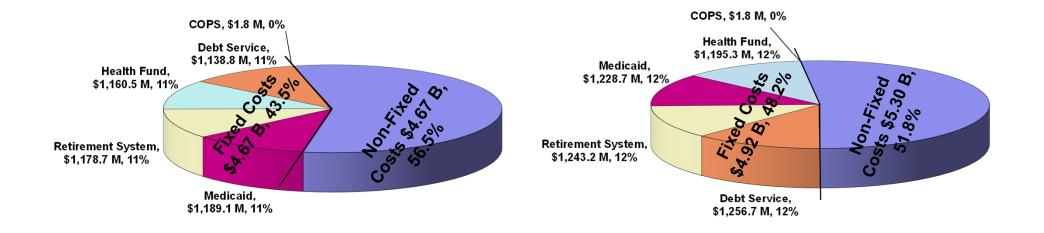
FY 25 Supplemental Operating Budget Statewide Totals by Fixed vs. Non-Fixed General Funds

Fixed:	FY 2024	as % of Ttl	FY 2025	as % of Ttl
Medicaid	1,189,056,099	11.1%	1,228,735,099	12.0%
Health Fund	1,160,450,475	10.8%	1,195,320,896	11.7%
Retirement System	1,178,674,986	11.0%	1,243,228,505	12.2%
Debt Service	1,138,771,074	10.6%	1,256,711,456	12.3%
Certificate of Participation	1,750,000	0.0%	1,750,000	0.0%
Fixed Sub-total:	4,668,702,634	43.5%	4,925,745,956	48.2%
Non-Fixed:	FY 2024	as % of Ttl	FY 2025	as % of Ttl
Accounting & General Svcs	162,509,241	1.5%	136,710,506	1.3%
Agriculture	27,151,916	0.3%	22,098,222	0.2%
Attorney General	48,767,486	0.5%	48,316,610	0.5%
Business, Econ. Dev. & Tourism	395,480,200	3.7%	84,821,680	0.8%
Budget and Finance	770,514,775	7.2%	238,377,796	2.3%
Commerce & Consumer Affairs	2,940,000	0.0%	2,940,000	0.0%
Defense	35,002,382	0.3%	39,776,079	0.4%
Education	2,124,901,834	19.8%	2,160,644,018	21.1%
Charter Schools	129,223,632	1.2%	156,014,762	1.5%
Public Libraries	43,193,371	0.4%	45,861,053	0.4%
Governor	5,341,153	0.0%	5,426,774	0.1%
Hawaiian Home Lands	24,678,191	0.2%	45,046,100	0.4%
Health	542,045,218	5.0%	623,977,961	6.1%
HHSC	204,275,303	1.9%	185,690,803	1.8%
Human Resources Development	28,269,622	0.3%	27,330,515	0.3%
Human Services	251,479,024	2.3%	270,161,013	2.6%
Law Enforcement	72,977,198	0.7%	45,999,729	0.4%
Labor and Industrial Relations	67,138,283	0.6%	26,686,049	0.3%
Land and Natural Resources	168,046,621	1.6%	135,505,094	1.3%
Lieutenant Governor	2,319,967	0.0%	2,365,231	0.0%
Public Safety	302,597,771	2.8%	303,569,710	3.0%
Subsidies	-	0.0%	-	0.0%
Taxation	41,389,717	0.4%	38,940,287	0.4%
Transportation	3,600,000	0.0%	5,000,000	0.0%
University of Hawaii	614,065,558	5.7%	645,767,776	6.3%
Non-Fixed Sub-total:	6,067,908,463	56.5%	5,297,027,768	51.8%
Total Request	10,736,611,097	100.0%	10,222,773,724	100.0%

FY 25 Supplemental Operating Budget Statewide Totals by Fixed vs. Non-Fixed - General Funds

FY 2024 Supplemental Budget

FY 2025 Supplemental Budget



Total \$10.7 B

Total \$10.2 B

^{*}Due to rounding, numbers may not add to total.

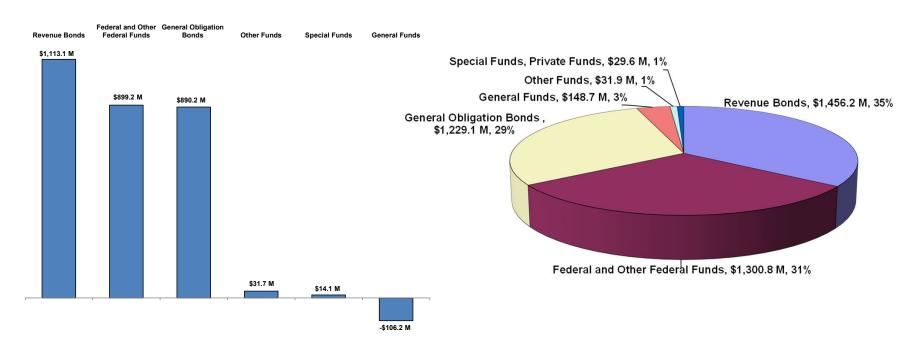
FY 25 Supplemental CIP Budget Statewide Totals by Means of Financing

	Act 164/2023 FY 2024	% of Total	Act 164/2023 FY 2025	% of Total	FY 2024 Adjustments	FY 2025 Adjustments	Total FY 2024	% of Total	Total FY 2025	% of Total
General Funds	384,265,000	13.1%	254,877,000	18.8%	Aujustinents	(106,200,000)		13.1%	148,677,000	3.5%
*	, ,		, ,		-	, , ,	, ,		, ,	
Special Funds	22,335,000	0.8%	15,456,000	1.1%	-	14,103,000	22,335,000	0.8%	29,559,000	0.7%
General Obligation Bonds	887,237,000	30.2%	338,880,000	25.0%	-	890,213,000	887,237,000	30.2%	1,229,093,000	29.3%
General Obligation										
Reimbursable Bonds	9,900,000	0.3%	-	0.0%	-	-	9,900,000	0.3%	-	0.0%
Revenue Bonds	1,008,919,000	34.4%	343,181,000	25.3%	-	1,113,051,000	1,008,919,000	34.4%	1,456,232,000	34.7%
Federal Funds	405,973,000	13.8%	244,846,000	18.1%	-	899,157,000	405,973,000	13.8%	1,144,003,000	27.3%
Other Federal Funds	108,391,000	3.7%	156,765,000	11.6%	-	-	108,391,000	3.7%	156,765,000	3.7%
Private Contributions	20,000	0.0%	28,000	0.0%	-	-	20,000	0.0%	28,000	0.0%
County Funds	40,775,000	1.4%	-	0.0%	-	-	40,775,000	1.4%	-	0.0%
Trust Funds	-	0.0%	-	0.0%	-	-	-	0.0%	-	0.0%
Interdepartmental Transfers	-	0.0%	-	0.0%	-	-	-	0.0%	-	0.0%
Revolving Funds	-	0.0%	-	0.0%	-	-	-	0.0%	-	0.0%
Other Funds	65,231,000	2.2%	157,000	0.0%	-	31,706,000	65,231,000	2.2%	31,863,000	0.8%
TOTAL REQUIREMENTS	2,933,046,000	100.0%	1,354,190,000	100.0%	-	2,842,030,000	2,933,046,000	100.0%	4,196,220,000	100.0%

FY 25 Supplemental CIP Budget Statewide Totals by Means of Financing

FY 2025
Supplemental Budget
Adjustments

FY 2025 Supplemental Budget



Total \$2.8 B

Total \$4.2 B

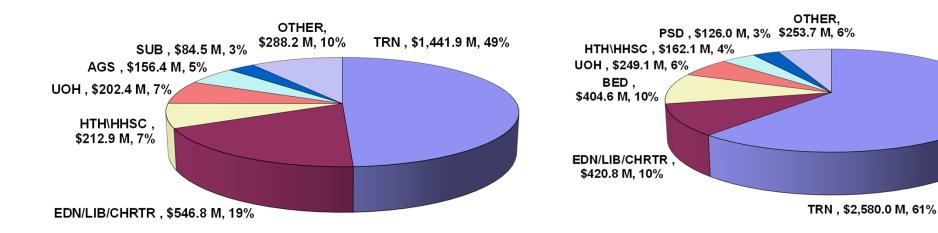
FY 25 Supplemental CIP Budget Statewide Totals By Department - All Funds

	Act 164/2023 FY 2024	% of Total	Act 164/2023 FY 2025	% of Total	FY 2024 Adjustments	FY 2025 Adjustment	Total FY 2024	% of Total	Total FY 2025	% of Total
Accounting and General Services	156,375,000	5.3%	17,700,000	1.3%		15,250,000	156,375,000	5.33%	32,950,000	0.8%
Agriculture	26,100,000	0.9%	-	0.0%	_	38,001,000	26,100,000	0.89%	38,001,000	0.9%
Budget and Finance	-	0.0%	-	0.0%	_	-	-	0.00%	-	0.0%
Business, Econ. Dev. & Tourism	63,000,000	2.1%	7,000,000	0.5%	-	397,607,000	63,000,000	2.15%	404,607,000	9.6%
Defense	23,835,000	0.8%	20,922,000	1.5%	-	3,500,000	23,835,000	0.81%	24,422,000	0.6%
Education	504,271,000	17.2%	270,770,000	20.0%	-	130,000,000	504,271,000	17.19%	400,770,000	9.6%
Charter Schools	6,565,000	0.2%	-	0.0%	-	-	6,565,000	0.22%	-	0.0%
Public Libraries	36,000,000	1.2%	10,000,000	0.7%	-	10,000,000	36,000,000	1.23%	20,000,000	0.5%
Governor	-	0.0%	-	0.0%	-	-	-	0.00%	-	0.0%
Hawaiian Home Lands	20,000,000	0.7%	20,000,000	1.5%	-	-	20,000,000	0.68%	20,000,000	0.5%
Human Services	23,745,000	0.8%	10,800,000	0.8%	-	74,311,000	23,745,000	0.81%	85,111,000	2.0%
Health	82,903,000	2.8%	171,774,000	12.7%	-	(80,130,000)	82,903,000	2.83%	91,644,000	2.2%
HHSC	129,947,000	4.4%	43,500,000	3.2%	-	27,000,000	129,947,000	4.43%	70,500,000	1.7%
Law Enforcement	-	0.0%	-	0.0%	-	-	-	0.00%	-	0.0%
Labor and Industrial Relations	20,000,000	0.7%	-	0.0%	-	-	20,000,000	0.68%	-	0.0%
Land and Natural Resources	82,496,000	2.8%	20,251,000	1.5%	-	32,925,000	82,496,000	2.81%	53,176,000	1.3%
Public Safety	29,000,000	1.0%	36,500,000	2.7%	-	89,500,000	29,000,000	0.99%	126,000,000	3.0%
Subsidies	84,501,000	2.9%	-	0.0%	-	-	84,501,000	2.88%	-	0.0%
Taxation	-	0.0%	-	0.0%	-	-	-	0.00%	-	0.0%
Transportation	1,441,933,000	49.2%	542,456,000	40.1%	-	2,037,516,000	1,441,933,000	49.16%	2,579,972,000	61.5%
University of Hawaii	202,375,000	6.9%	182,517,000	13.5%	-	66,550,000	202,375,000	6.90%	249,067,000	5.9%
TOTAL REQUIREMENTS	2,933,046,000	100.0%	1,354,190,000	100.0%	-	2,842,030,000	2,933,046,000	100.0%	4,196,220,000	100.0%

FY 25 Supplemental CIP Budget Statewide Totals by Department - All Funds

FY 2024 Supplemental Budget

FY 2025 Supplemental Budget



Total \$2.9 B Total \$4.2 B

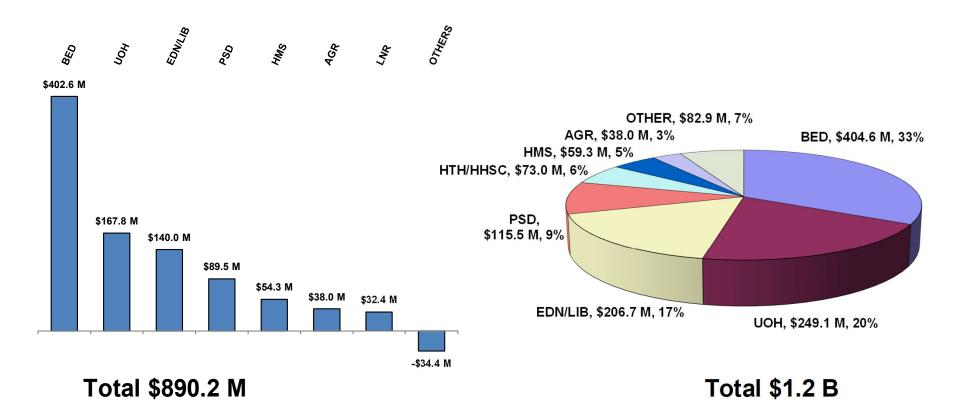
FY 25 Supplemental CIP Budget Statewide Totals By Department - General Obligation (GO) and GO Reimbursable Bonds

, o O.	Act 164/2023	% of	FY 2024	FY 2025	Total	% of	Total	% of
Total	FY 2025	Total	Adjustments	Adjustments	FY 2024	Total	FY 2025	Total
12.8%	2,700,000	0.8%	-	15,250,000	114,875,000	12.8%	17,950,000	1.5%
1.3%	-	0.0%	-	38,000,000	11,700,000	1.3%	38,000,000	3.1%
0.0%	-	0.0%	-	-	-	0.0%	-	0.0%
6.5%	2,000,000	0.6%	-	402,607,000	58,500,000	6.5%	404,607,000	32.9%
0.6%	5,000,000	1.5%	-	3,500,000	5,500,000	0.6%	8,500,000	0.7%
34.5%	66,700,000	19.7%	-	130,000,000	309,956,000	34.5%	196,700,000	16.0%
0.7%	-	0.0%	-	-	6,290,000	0.7%	-	0.0%
2.9%	-	0.0%	-	10,000,000	26,000,000	2.9%	10,000,000	0.8%
0.0%	-	0.0%	-	-	-	0.0%	-	0.0%
2.2%	20,000,000	5.9%	-	-	20,000,000	2.2%	20,000,000	1.6%
2.0%	5,000,000	1.5%	-	54,311,000	17,850,000	2.0%	59,311,000	4.8%
3.0%	112,163,000	33.1%	-	(80,130,000)	26,859,000	3.0%	32,033,000	2.6%
6.2%	14,000,000	4.1%	-	27,000,000	55,647,000	6.2%	41,000,000	3.3%
0.0%	-	0.0%	-	-	-	0.0%	-	0.0%
2.2%	-	0.0%	-	-	20,000,000	2.2%	-	0.0%
6.0%	4,000,000	1.2%	-	32,425,000	53,860,000	6.0%	36,425,000	3.0%
1.2%	26,000,000	7.7%	-	89,500,000	11,000,000	1.2%	115,500,000	9.4%
5.4%	-	0.0%	-	-	48,225,000	5.4%	-	0.0%
0.0%	-	0.0%	-	-	-	0.0%	-	0.0%
0.0%	-	0.0%	-	-	-	0.0%	-	0.0%
12.4%	81,317,000	24.0%	-	167,750,000	110,875,000	12.4%	249,067,000	20.3%
100.0%	338,880,000	100.0%	-	890,213,000	897,137,000	100.0%	1,229,093,000	100.0%
98.9%	338,880,000	100.0%	-	890,213,000	887,237,000	98.9%	1,229,093,000	100.0%
1.1%	_	0.0%	-	-	9,900,000	1.1%	-	0.0%
100.0%	338,880,000	100.0%	-	890,213,000	897,137,000	100.0%	1,229,093,000	100.0%
	12.8% 1.3% 0.0% 6.5% 0.6% 34.5% 0.7% 2.9% 0.0% 2.2% 6.0% 1.2% 5.4% 0.0% 12.4% 100.0%	Total FY 2025 12.8% 2,700,000 1.3% - 0.0% - 6.5% 2,000,000 0.6% 5,000,000 34.5% 66,700,000 0.7% - 2.9% - 0.0% - 2.2% 20,000,000 3.0% 112,163,000 6.2% 14,000,000 0.0% - 2.2% - 6.0% 4,000,000 1.2% 26,000,000 5.4% - 0.0% - 12.4% 81,317,000 100.0% 338,880,000 1.1% -	Total FY 2025 Total 12.8% 2,700,000 0.8% 1.3% - 0.0% 0.0% - 0.0% 6.5% 2,000,000 0.6% 0.6% 5,000,000 1.5% 34.5% 66,700,000 19.7% 0.7% - 0.0% 2.9% - 0.0% 2.0% 5,000,000 5.9% 2.0% 5,000,000 1.5% 3.0% 112,163,000 33.1% 6.2% 14,000,000 4.1% 0.0% - 0.0% 2.2% - 0.0% 6.0% 4,000,000 1.2% 1.2% 26,000,000 7.7% 5.4% - 0.0% 0.0% - 0.0% 0.0% - 0.0% 1.24% 81,317,000 24.0% 100.0% 338,880,000 100.0% 1.1% - 0.0%	Total FY 2025 Total Adjustments 12.8% 2,700,000 0.8% - 1.3% - 0.0% - 0.0% - 0.0% - 6.5% 2,000,000 0.6% - 0.6% 5,000,000 1.5% - 34.5% 66,700,000 19.7% - 0.7% - 0.0% - 2.9% - 0.0% - 2.9% - 0.0% - 2.9% - 0.0% - 2.9% - 0.0% - 2.9% - 0.0% - 2.0% 5,000,000 5.9% - 2.0% 5,000,000 1.5% - 3.0% 112,163,000 33.1% - 6.2% 14,000,000 4.1% - 0.0% - 0.0% - 5.4% - 0.0% - 1.2%	Total FY 2025 Total Adjustments Adjustments 12.8% 2,700,000 0.8% - 15,250,000 1.3% - 0.0% - 38,000,000 0.0% - 0.0% - - 6.5% 2,000,000 0.6% - 402,607,000 0.6% 5,000,000 1.5% - 3,500,000 34.5% 66,700,000 19.7% - 130,000,000 0.7% - 0.0% - - - 2.9% - 0.0% - 10,000,000 0.0% - 0.0% - - - 2.9% - 0.0% - - - 2.9% - 0.0% - - - 2.2% 20,000,000 5.9% - - - 2.0% 5,000,000 1.5% - 54,311,000 3.0% 112,163,000 33.1% - (80,130,00	Total FY 2025 Total Adjustments FY 2024 12.8% 2,700,000 0.8% - 15,250,000 114,875,000 1.3% - 0.0% - 38,000,000 11,700,000 0.0% - 0.0% - - - 6.5% 2,000,000 0.6% - 402,607,000 58,500,000 0.6% 5,000,000 1.5% - 3,500,000 5,500,000 34.5% 66,700,000 19.7% - 130,000,000 309,956,000 0.7% - 0.0% - - 6,290,000 0.9% - 10,000,000 26,000,000 26,000,000 0.0% - - - 20,000,000 2.2% 20,000,000 5.9% - - 20,000,000 2.0% 5,000,000 1.5% - 54,311,000 17,850,000 3.0% 112,163,000 33.1% - (80,130,000) 26,859,000 6.2% <td>Total FY 2025 Total Adjustments Adjustments FY 2024 Total 12.8% 2,700,000 0.8% - 15,250,000 114,875,000 12.8% 1.3% - 0.0% - 38,000,000 11,700,000 1.3% 0.0% - 0.0% - - 0.0% 6.5% 2,000,000 1.5% - 3,500,000 5,500,000 6.5% 0.6% 5,000,000 1.5% - 3,500,000 5,500,000 0.6% 34.5% 66,700,000 19.7% - 130,000,000 309,956,000 34.5% 0.7% - 0.0% - - 6,290,000 0.7% 2.9% - 0.0% - - 6,290,000 2.9% 0.0% - 0.0% - - 20,000,000 2.9% 2.2% 20,000,000 1.5% - 54,311,000 17,850,000 2.0% 3.0% 112,163,000 33.1%<</td> <td>Total FY 2025 Total Adjustments FY 2024 Total FY 2025 12.8% 2,700,000 0.8% - 15,250,000 114,875,000 12.8% 17,950,000 1.3% - 0.0% - 38,000,000 11,700,000 1.3% 38,000,000 0.0% - 0.0% - - 0.0% - - 0.0% - 6.5% 2,000,000 0.6% - 402,607,000 58,500,000 6.5% 404,607,000 0.6% 8,500,000 0.6% 8,500,000 0.6% 8,500,000 0.6% 8,500,000 0.6% 8,500,000 0.6% 8,500,000 0.6% 8,500,000 0.6% 8,500,000 0.6% 8,500,000 0.6% 8,500,000 0.6% 8,500,000 0.6% 8,500,000 0.6% 8,500,000 0.6% 8,500,000 0.6% 8,500,000 0.7% - - 2,000,000 0.7% 10,000,000 0.7% 10,000,000 0.7% - 2,000,000 <</td>	Total FY 2025 Total Adjustments Adjustments FY 2024 Total 12.8% 2,700,000 0.8% - 15,250,000 114,875,000 12.8% 1.3% - 0.0% - 38,000,000 11,700,000 1.3% 0.0% - 0.0% - - 0.0% 6.5% 2,000,000 1.5% - 3,500,000 5,500,000 6.5% 0.6% 5,000,000 1.5% - 3,500,000 5,500,000 0.6% 34.5% 66,700,000 19.7% - 130,000,000 309,956,000 34.5% 0.7% - 0.0% - - 6,290,000 0.7% 2.9% - 0.0% - - 6,290,000 2.9% 0.0% - 0.0% - - 20,000,000 2.9% 2.2% 20,000,000 1.5% - 54,311,000 17,850,000 2.0% 3.0% 112,163,000 33.1%<	Total FY 2025 Total Adjustments FY 2024 Total FY 2025 12.8% 2,700,000 0.8% - 15,250,000 114,875,000 12.8% 17,950,000 1.3% - 0.0% - 38,000,000 11,700,000 1.3% 38,000,000 0.0% - 0.0% - - 0.0% - - 0.0% - 6.5% 2,000,000 0.6% - 402,607,000 58,500,000 6.5% 404,607,000 0.6% 8,500,000 0.6% 8,500,000 0.6% 8,500,000 0.6% 8,500,000 0.6% 8,500,000 0.6% 8,500,000 0.6% 8,500,000 0.6% 8,500,000 0.6% 8,500,000 0.6% 8,500,000 0.6% 8,500,000 0.6% 8,500,000 0.6% 8,500,000 0.6% 8,500,000 0.6% 8,500,000 0.7% - - 2,000,000 0.7% 10,000,000 0.7% 10,000,000 0.7% - 2,000,000 <

FY 25 Supplemental CIP Budget Statewide Totals by Departments - G.O./G.O.R. Bonds

FY 2025
Supplemental Budget
Adjustments

FY 2025 Supplemental Budget



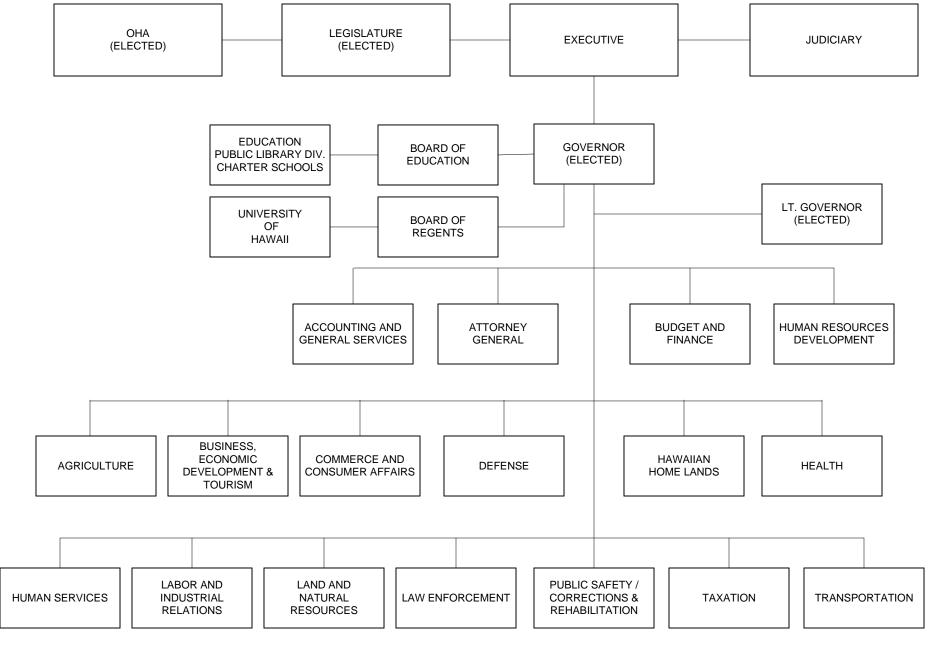
This page is intentionally left blank



The Operating and Capital Budget Department Summaries and Highlights

STATE GOVERNMENT OF HAWAII

PLAN OF ORGANIZATION



DEPARTMENT OF ACCOUNTING AND GENERAL SERVICES Department Summary

Mission Statement

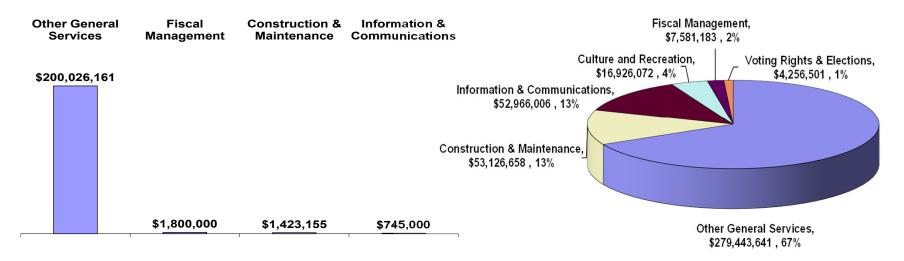
To attain maximum value for the state taxpayers in providing physical, financial, and technical infrastructure support for state departments and agencies so they may accomplish their missions.

Department Goals

To strive for quality and consistency in the delivery of essential support services to other State departments and agencies. The department's activities reflect a continuing commitment towards cost efficiency, productivity, relevancy and timeliness of services.

FY 2025 Supplemental Operating Budget Adjustments by Major Program

FY 2025 Supplemental Operating Budget



DEPARTMENT OF ACCOUNTING AND GENERAL SERVICES MAJOR FUNCTIONS

- Maintains the State's accounting systems; records the State's financial transactions; verifies expenditures before payments; audits fiscal records of State agencies; and preparation of the State's Annual Comprehensive Financial Report.
- Coordinates and directs engineering, architectural, office leasing, and centralized services that include public building and school repair and maintenance (neighbor islands), custodial services, and grounds maintenance.
- Develops, implements, and manages statewide information technology governance, State information technology strategic plans, and technology standards.
- Administers the statewide information processing and telecommunication services and programs.
- Performs land survey work for government agencies.

- Preserves government records and historical material.
- Administers the State's risk management activities.
- Manages the State's motor pool and parking activities.
- Coordinates procurement activities under Chapter 103D and 103F, HRS.
- Guides and promotes culture, the arts, history and humanities.
- Directs the statewide elections systems; ensures full disclosure of campaign contributions and expenditures.
- Provides legal guidance and assistance on the open records law (HRS Chapter 92F (UIPA)), and the open meetings law (Part 1 of HRS Chapter 92 (Sunshine Law)) and encourages government agencies to post open data online.

MAJOR PROGRAM AREAS

The Department of Accounting and General Services has programs in the following major program areas:

Formal Education

AGS 131 Enterprise Technology Services

Formai E	aucation				
AGS 807	School Repair & Maintenance,	AGS 203	State Risk Management and	AGS 232	Central Services – Grounds
	Neighbor Island Districts		Insurance Administration		Maintenance
Culture a	nd Recreation	AGS 211	Land Survey	AGS 233	Central Services - Building
AGS 881	State Foundation on Culture	AGS 221	Public Works – Planning,		Repairs and Alterations
	& the Arts		Design, & Construction	AGS 240	State Procurement
Individua	I Rights	AGS 223	Office Leasing	AGS 244	Surplus Property Management
AGS 105	Enforcement of Information	AGS 231	Central Services – Custodial	AGS 251	Automotive Management – Motor
	Practices		Services		Pool
	ent-Wide Support			AGS 252	Automotive Management –
AGS 101	Accounting Sys Dev & Maintenance				Parking Control
AGS 102	Expenditure Examination			AGS 871	Campaign Spending Commission
AGS 103	Recording and Reporting			AGS 879	Office of Elections
AGS 104	Internal Post Audit			AGS 891	Enhanced 911 Board
AGS 111	Archives – Records			AGS 901	General Administrative Services
	Management				

Department of Accounting and General Services Operating Budget

		Act 164/2023 FY 2024	Act 164/2023 FY 2025	FY 2024 Adjustments	FY 2025 Adjustments	Total FY 2024	Total FY 2025
Funding Sources: Positions	Perm	677.50	677.50		20.00	677.50	697.50
_	Temp	22.00	22.00		(13.00)	22.00	9.00
General Funds	\$	162,509,241	132,626,685		4,083,821	162,509,241	136,710,506
	Perm	32.00	32.00		2.00	32.00	34.00
	Temp	3.00	3.00		(2.00)	3.00	1.00
Special Funds	\$	19,752,774	19,836,992		-	19,752,774	19,836,992
•	Perm	5.00	5.00		-	5.00	5.00
	Temp	1.00	1.00		-	1.00	1.00
Federal Funds	\$	904,994	904,994		-	904,994	904,994
	Perm	-	-		-	-	-
	Temp	1.00	1.00		-	1.00	1.00
Trust Funds	\$	1,113,907	1,113,907		-	1,113,907	1,113,907
	Perm	44.00	44.00		(1.00)	44.00	43.00
	Temp	-	-		-	-	-
Interdepartmental Transfers	\$	16,050,266	16,092,813		(89,505)	16,050,266	16,003,308
	Perm	50.00	50.00		-	50.00	50.00
	Temp	-	-		-	-	-
Revolving Funds	\$	39,490,150	39,730,354		200,000,000	39,490,150	239,730,354
	Perm	808.50	808.50	-	21.00	808.50	829.50
	Temp	27.00	27.00	-	(15.00)	27.00	12.00
Total Requirements	\$	239,821,332	210,305,745	-	203,994,316	239,821,332	414,300,061

Highlights: (general funds and FY 25 unless otherwise noted)

- 1. Adds \$1,650,000 for support of the Enterprise Financial System project in the Accounting System Development and Maintenance program.
- 2. Adds \$200,000,000 to increase the revolving fund appropriation ceiling in the Risk Management Office and Insurance Administration program to reflect anticipated insurance claim payments related to the 2023 Wildfires.
- 3. Adds \$1,134,322 for increased electricity and utility costs for the department's managed State buildings on O'ahu and the island of Hawai'i.
- 4. Adds \$275,000 for the Government Private Hybrid Cloud in the Office of Enterprise Technology Services (ETS).
- 5. Adds \$470,000 for increased maintenance and operating costs of ETS' telecommunications radio sites statewide.
- 6. Adds 9.00 permanent positions and \$367,542 as net change in multiple programs and means of financing to create new West Hawai'i District Office on Island of Hawaii for the School Repair and Maintenance Neighbor Island Districts program.

Department of Accounting and General Services Capital Improvements Budget

	Act 164/2023 FY 2024	Act 164/2023 FY 2025	FY 2024 Adjustments	FY 2025 Adjustments	Total FY 2024	Total FY 2025
Funding Sources:						
General Funds	41,500,000	15,000,000		-	41,500,000	15,000,000
General Obligation Bonds	114,875,000	2,700,000		15,250,000	114,875,000	17,950,000
Total Requirements	156,375,000	17,700,000	-	15,250,000	156,375,000	32,950,000

Highlights: (general obligation bonds and FY 25 unless otherwise noted)

- 1. Adds \$4,750,000 for No. 1 Capitol District Bldg., Site and Accessibility Improvements, O'ahu.
- 2. Adds \$5,000,000 for Enterprise Financial System, Statewide.
- 3. Adds \$1,000,000 for Decommission of the Kalanimoku Data Center, Oʻahu.
- 4. Adds \$4,500,000 for Agricultural Warehouses, Statewide.

DEPARTMENT OF AGRICULTURE Department Summary

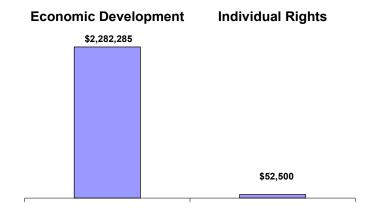
Mission Statement

To further expand the role of Hawaii's agricultural industry to benefit the well-being of our island society by diversifying the economy, protecting resources important for agricultural production, and gaining greater self-sufficiency in food production.

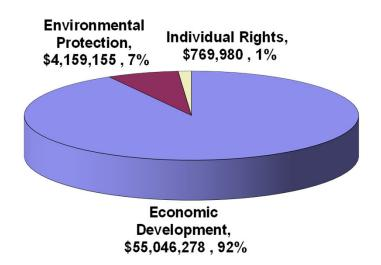
Department Goals

To conserve and develop essential agricultural resources and infrastructure; to gain access to and develop local, domestic, and international markets for Hawaii's agricultural products; to conserve and protect suitable agricultural lands and water; to promote Hawaii's food self-sufficiency; to raise public awareness of the importance of agriculture to the State's economy, environment, and as a profession; to implement programs to safeguard Hawaii's farmers, consumers, and natural resources; and to prevent the introduction and establishment of plants, animals and diseases that are detrimental to Hawaii's agriculture and environment.

FY 2025 Supplemental Operating Budget Adjustments by Major Program



FY 2025 Supplemental Operating Budget



DEPARTMENT OF AGRICULTURE MAJOR FUNCTIONS

- Carries out programs to conserve, develop, and utilize the agricultural resources and infrastructure of the State and facilitates the transition of plantation agriculture to diversified farming.
- Enforces laws and formulates and enforces rules and regulations to further control the management of agricultural resources.
- Reviews and develops agricultural goals and objectives compatible with statewide expansion and diversification of Hawaii's agricultural base.
- Prevents the introduction of plant pests and diseases, provides certification services to facilitate the export of certain plant materials, and controls and eradicates insects and noxious weeds and controls the distribution and usage of pesticides.

- Administers the aquaculture development, State animal health, and agricultural and aquacultural loan programs.
- Maintains official State primary measurement standards; ensures accuracy of commercial measuring devices.
- Establishes and enforces grade standards; ensures food safety compliance for agricultural commodities producers in the State in cooperation with the industry; and achieves stability within the State milk industry by ensuring the availability of an adequate supply of wholesale milk.
- Supports the marketing of various agricultural commodities.

MAJOR PROGRAM AREAS

The Department of Agriculture has programs in the following major program areas:

Economic Development AGR 192 General Administration for Agriculture **AGR 101** Financial Assistance for Agriculture Plant Pest and Disease Control **Environmental Protection AGR 122 AGR 131** Rabies Quarantine **AGR 846 Pesticides AGR 132 Animal Disease Control** Agricultural Resource Management **AGR 141 Individual Rights** Quality and Price Assurance **AGR 151** Measurement Standards AGR 812 Aquaculture Development Program **AGR 153** Agricultural Development and Marketing **AGR 171**

Department of Agriculture Operating Budget

		Act 164/2023	Act 164/2023	FY 2024	FY 2025	Total	Total
		FY 2024	FY 2025	Adjustments	Adjustments	FY 2024	FY 2025
Funding Sources: Positions	Perm	204.68	204.68		4.50	204.68	209.18
	Temp	-	-		-	-	-
General Funds	\$	27,151,916	20,005,346		2,092,876	27,151,916	22,098,222
	Perm	92.82	92.82		-	92.82	92.82
	Temp	=	-		-	=	=
Special Funds	\$	16,502,957	16,924,472		733,076	16,502,957	17,657,548
	Perm	0.75	0.75		-	0.75	0.75
	Temp	=	-		-	=	=
Federal Funds	\$	2,151,568	2,151,568		-	2,151,568	2,151,568
	Perm	3.25	3.25		-	3.25	3.25
	Temp	6.00	6.00		-	6.00	6.00
Other Federal Funds	\$	6,859,322	6,859,322		-	6,859,322	6,859,322
	Perm	1.00	1.00		(1.00)	1.00	=
	Temp	=	-		-	=	=
Trust Funds	\$	847,240	883,978		(71,016)	847,240	812,962
	Perm	=	-		-	=	=
	Temp	=	-		-	=	=
Interdepartmental Transfers	\$	212,095	212,095		-	212,095	212,095
	Perm	25.50	25.50		-	25.50	25.50
	Temp	8.50	8.50		(6.50)	8.50	2.00
Revolving Funds	\$	10,744,555	10,603,847		(420,151)	10,744,555	10,183,696
	Perm	328.00	328.00	=	3.50	328.00	331.50
	Temp	14.50	14.50	-	(6.50)	14.50	8.00
Total Requirements	\$_	64,469,653	57,640,628	-	2,334,785	64,469,653	59,975,413

Highlights: (general funds and FY 25 unless otherwise noted)

- 1. Adds \$1,000,000 for DA BUX Program for the General Administration for Agriculture Program.
- 2. Adds \$720,000 for the Farm to Foodbank Program for the Agricultural Development and Marketing Program.
- 3. Adds \$733,076 in special funds for upgrades to the Animal Information System for the Rabies Quarantine Program.
- 4. Converts 6.50 temporary positions and \$420,151 in revolving funds to 6.50 permanent positions and \$275,160 in general funds for certification services for the Quality and Price Assurance Program.

Department of Agriculture Capital Improvements Budget

	Act 164/2023 FY 2024	Act 164/2023 FY 2025	FY 2024 Adjustments	FY 2025 Adjustments	Total FY 2024	Total FY 2025
Funding Sources:			-			
General Funds	11,400,000	-		-	11,400,000	-
General Obligation Bonds	11,700,000	-		38,000,000	11,700,000	38,000,000
Federal Funds	3,000,000	-		1,000	3,000,000	1,000
Total Requirements	26,100,000	-	-	38,001,000	26,100,000	38,001,000

Highlights: (general obligation bonds and FY 25 unless otherwise noted)

- 1. Adds \$23,000,000 for State Irrigation System Reservoir Safety Improvements, Statewide, for the Agricultural Resource Management Program.
- 2. Adds \$6,000,000 for tar deposit remediation for the Halawa Animal Industries Facility for the General Administration for Agriculture Program.
- 3. Adds \$3,500,000 for Kahuku Agricultural Park Miscellaneous Improvements, Oʻahu, for the Agricultural Resource Management Program.
- 4. Adds \$2,000,000 for Moloka'i Irrigation System Improvements, Moloka'i, for the Agricultural Resource Management Program.

DEPARTMENT OF THE ATTORNEY GENERAL Department Summary

Mission Statement

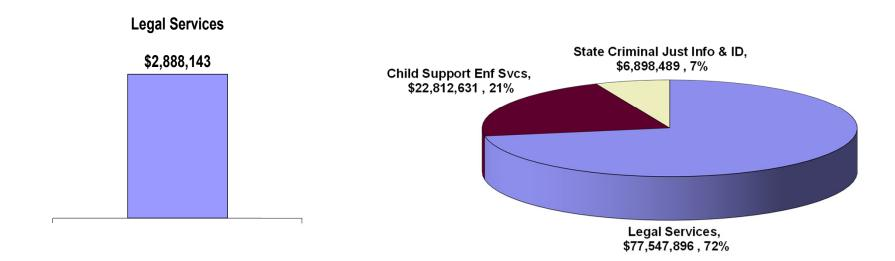
To provide legal and other services to the State, including the agencies, officers, and employees of the executive, legislative, and judicial branches of the Hawaii government.

Department Goals

To safeguard the rights and interests of the people of the State of Hawaii by being the defender of and advocate for the people and undertaking appropriate legal and other actions on their behalf; to protect the State's interest in legal matters by providing timely legal advice and representation to the executive, legislative, and judicial branches; to preserve, protect, and defend the constitution and laws of the State of Hawaii and the United States; to enforce the State's constitution and laws, and to facilitate the enforcement of federal law; and to assist and coordinate statewide programs and activities that improve the criminal justice system and law enforcement.

FY 2025 Supplemental Operating Budget Adjustments by Major Program

FY 2025 Supplemental Operating Budget



DEPARTMENT OF THE ATTORNEY GENERAL MAJOR FUNCTIONS

- Provides legal services, advice, and counsel to State agencies and employees and the Legislature; represents the State in all civil litigation in which the State is a party; conducts civil and criminal investigations; recovers monies owed to the State; and drafts and approves as to form the legality of various documents.
- Prosecutes criminal offenses, such as Medicaid fraud, welfare fraud, tax fraud, unemployment fraud, organized crime, and other crime against the public order; and initiates, develops and performs or coordinates programs, projects, and activities on the subject of crime and crime prevention.
- Oversees the actions of the trustees of charitable trusts and brings any abuse or deviation by the trustees to the attention of the probate court for possible correction.
- Provides administrative support to agencies administratively attached to the Department, including the Hawaiii Correctional System Oversight Commission and the Law Enforcement Standards Board.

- Enforces the federal and State antitrust laws.
- Responsible for the enforcement of the Master Settlement Agreement pursuant to the Hawaii Revised Statutes Chapter 675 (HRS Chapter 675, State's Tobacco Liability Act); and the Cigarette Tax Stamp requirements and prohibition against the sale of Gray Market cigarettes.
- Maintains the automated statewide information system that collects, maintains, and disseminates individual criminal history record information for those arrested and fingerprinted.
- Administers the Child Support Enforcement Program, which involves initiating legal or administrative actions required to secure financial support for children.
- Provides a fair and impartial administrative forum for the expeditious resolution of child support disputes through the Office of Child Support hearings.

MAJOR PROGRAM AREAS

The Department of the Attorney General has programs in the following major program areas:

Social Services

ATG 500 Child Support Enforcement Services

Public Safety

ATG 231 State Criminal Justice Information and Identification

Government-Wide Support

ATG 100 Legal Services

Department of the Attorney General Operating Budget

		Act 164/2023 FY 2024	Act 164/2023 FY 2025	FY 2024 Adjustments	FY 2025 Adjustments	Total FY 2024	Total FY 2025
Funding Sources: Positions	Perm	392.94	389.94	-	8.00	392.94	397.94
_	Temp	18.51	18.51		0.50	18.51	19.01
General Funds	\$	48,767,486	45,149,158		3,167,452	48,767,486	48,316,610
	Perm	31.40	29.40		-	31.40	29.40
	Temp	1.00	1.00		-	1.00	1.00
Special Funds	\$	5,270,492	5,401,844		-	5,270,492	5,401,844
	Perm	-	-		-	-	-
	Temp	5.73	5.73		(0.50)	5.73	5.23
Federal Funds	\$	11,715,410	11,715,410		(73,740)	11,715,410	11,641,670
	Perm	159.64	159.24		-	159.64	159.24
	Temp	1.66	1.16		-	1.66	1.16
Other Federal Funds	\$	26,113,594	22,637,544		-	26,113,594	22,637,544
	Perm	1.00	1.00		-	1.00	1.00
	Temp	-	-		-	-	-
Trust Funds	\$	6,271,855	6,293,690		-	6,271,855	6,293,690
	Perm	118.20	114.60		(1.00)	118.20	113.60
	Temp	29.60	19.10		-	29.60	19.10
Interdepartmental Transfers	\$	19,477,004	19,685,896		(205,569)	19,477,004	19,480,327
	Perm	30.10	30.10		-	30.10	30.10
	Temp	2.00	2.00		-	2.00	2.00
Revolving Funds	\$	7,331,950	7,424,834		-	7,331,950	7,424,834
	Perm	733.28	724.28	-	7.00	733.28	731.28
	Temp	58.50	47.50	-	-	58.50	47.50
Total Requirements	\$_	124,947,791	118,308,376	-	2,888,143	124,947,791	121,196,519

Highlights: (general funds and FY 25 unless otherwise noted)

- 1. Adds 3.00 permanent positions and \$248,568 to provide the Investigations Division with leadership and administrative support positions
- 2. Increases other current expenses by \$2,456,750 for the Career Criminal Prosecution and Victim-Witness Assistance programs.
- 3. Adds 4.00 permanent and \$462,134 for the operations of the Hawai'i Correctional System Oversight Commission.

Department of the Attorney General Capital Improvements Budget

	Act 164/2023 FY 2024	Act 164/2023 FY 2025	FY 2024 Adjustments	FY 2025 Adjustments	Total FY 2024	Total FY 2025
Funding Sources: General Funds General Obligation Bonds						
Total Requirements	_	-	-	-	-	

Highlights: (general obligation bonds and FY 25 unless otherwise noted)

1. None.

DEPARTMENT OF BUDGET AND FINANCE Department Summary

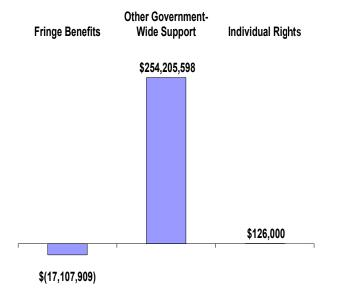
Mission Statement

To enhance long-term productivity and efficiency in government operations by providing quality budget and financial services that prudently allocate and effectively manage available resources.

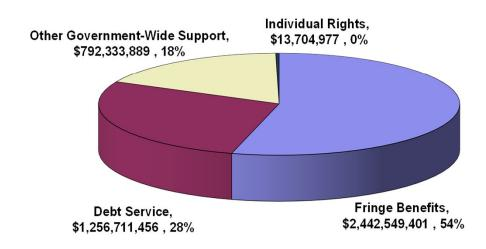
Department Goals

Improve the executive resource allocation process through the following: planning, analysis and recommendation on all phases of program scope and funding; maximizing the value, investment, and use of State funds through planning, policy development, timely scheduling of State bond financing and establishment of appropriate cash management controls and procedures; administering retirement and survivor benefits for State and County members and prudently managing the return on investments; administering health and life insurance benefits for eligible active and retired State and County public employees and their dependents by providing quality services and complying with federal and State legal requirements; and safeguarding the rights of indigent individuals in need of assistance in criminal and related cases by providing statutorily entitled and effective legal representation.

FY 2025 Supplemental Operating Budget Adjustments by Major Program



FY 2025 Supplemental Operating Budget



DEPARTMENT OF BUDGET AND FINANCE MAJOR FUNCTIONS

- Administers the multi-year program and financial plan and executive budget, management improvement, and financial management programs of the State under the general direction of the Governor.
- Coordinates State budget services and prepares the Governor's budget for submission to the legislature; administers the financial affairs of the State.
- Plans, directs, and coordinates the State's investments and financing programs.

- Directs and coordinates a statewide retirement benefits program for State and county government employees.
- Administers health and life insurance benefits for eligible State and county active and retired public employees and dependents.
- Provides comprehensive legal and related services to persons who are financially unable to obtain legal and related services.

MAJOR PROGRAM AREAS

The Department of Budget and Finance has programs in the following major program areas:

Government-Wide Support		Formal Edu	ucation		
BUF 101	Departmental Administration and Budget	BUF 725	Debt Service Payments – DOE		
	Division	BUF 728	Debt Service Payments – UH		
BUF 102	Collective Bargaining – Statewide	BUF 745	Retirement Benefits Payments – DOE		
BUF 103	Vacation Payout – Statewide	BUF 748	Retirement Benefits Payments – UH		
BUF 115	Financial Administration	BUF 765	Health Premium Payments – DOE		
BUF 141	Employees' Retirement System	BUF 768	Health Premium Payments – UH		
BUF 143	Hawaii Employer–Union Trust Fund				
BUF 721	Debt Service Payments – State	Individual I	Rights		
BUF 741	Retirement Benefits Payments – State	BUF 151	Office of the Public Defender		
BUF 761	Health Premium Payments – State				
BUF 762	Health Premium Payments – ARC				

Department of the Budget and Finance Operating Budget

		Act 164/2023 FY 2024	Act 164/2023 FY 2025	FY 2024 Adjustments	FY 2025 Adjustments	Total FY 2024	Total FY 2025
Funding Sources: Positions	Perm	200.50	200.50		-	200.50	200.50
	Temp	-	-		-	-	-
General Funds	\$	4,248,411,310	3,750,588,858		183,049,795	4,248,411,310	3,933,638,653
	Perm	-	-		-	-	-
	Temp	-	-		-	-	-
Special Funds	\$	377,575,000	377,575,000		49,730,000	377,575,000	427,305,000
	Perm	-	-		-	-	-
	Temp	-	-		-	-	-
Other Federal Funds	\$	93,000,000	93,000,000		-	93,000,000	93,000,000
	Perm	71.00	71.00		1.00	71.00	72.00
	Temp	-	-		-	-	-
Trust Funds	\$	24,424,317	21,695,888		4,443,894	24,424,317	26,139,782
	Perm	-	-		-	-	-
	Temp	-	-		-	-	-
Interdepartmental Transfers	\$	4,000,000	4,000,000		-	4,000,000	4,000,000
	Perm	116.00	116.00		-	116.00	116.00
	Temp	-	-		-	-	-
Other Funds	\$	20,677,825	21,216,288		-	20,677,825	21,216,288
	Perm	387.50	387.50	-	1.00	387.50	388.50
	Temp	-	-	-	-	-	-
Total Requirements	\$	4,768,088,452	4,268,076,034	-	237,223,689	4,768,088,452	4,505,299,723

Highlights: (general funds and FY 25 unless otherwise noted)

- 1. Adds \$186,160,000 for response and recovery efforts related to the 2023 wildfires.
- 2. Increases the Mass Transit Special Fund ceiling by \$49,730,000.
- 3. Decreases health premium payments by \$17,107,909.
- 4. Adds \$13,356,628 to provide additional matching funds for broadband deployment grants
- 5. Increases the Unclaimed Property trust fund ceiling by \$4,000,000.
- 6. Increases the Employer-Union Health Benefits Trust Fund's trust fund ceiling by \$300,000 for increased maintenance and operating costs for the benefits system.

Department of Budget and Finance Capital Improvements Budget

	Act 164/2023 FY 2024	Act 164/2023 FY 2025	FY 2024 Adjustments	FY 2025 Adjustments	Total FY 2024	Total FY 2025
Funding Sources: General Funds					-	-
General Obligation Bonds	-	-			-	-
Total Requirements		-	-	-	-	-

Highlights: (general obligation bonds and FY 25 unless otherwise noted)

1. None.

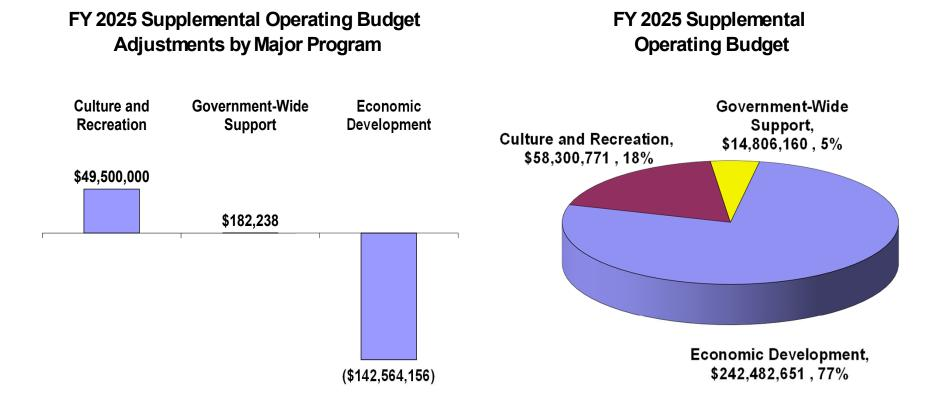
DEPARTMENT OF BUSINESS, ECONOMIC DEVELOPMENT & TOURISM Department Summary

Mission Statement

Achieve a Hawai'i economy that embraces innovation and is globally competitive, dynamic and productive, providing opportunities for all Hawai'i's citizens.

Department Goals

Through its divisions and attached agencies, foster planned community development, create affordable workforce housing units in high-quality living environments, and promote innovation sector job growth.



DEPARTMENT OF BUSINESS, ECONOMIC DEVELOPMENT & TOURISM MAJOR FUNCTIONS

- Facilitates the diversification and rebalancing of Hawai'i's economy by supporting the strategic growth of economic activity.
- Provides economic data and research which contributes to economic development in Hawai'i. Providing economic forecasts for long-term statewide planning, conduct research, and publish the findings through a statewide statistical reporting system.
- Facilitates the growth and development of the commercial high technology industry of Hawaii.
- Improves Hawai'i's business environment by supporting existing and emerging industries, attracting new investment and businesses to create more skilled, quality jobs in the state.
- Plans and develops live-work-play communities to attract and retain a workforce with the skills required for an innovation-driven and globally competitive economy.

- Manages the strategic growth of Hawai'i's visitor industry that is consistent with the State's economic goals, cultural values, preservation of natural resources, and community interests.
- Meets the demand for housing by creating low- and moderate-income homes for Hawai'i's residents.
- Supports statewide economic efficiency, productivity, development, and diversification through the Hawai'i Clean Energy Initiative.
- Supports the growth and development of diversified agriculture by establishing a foundation for the sustainability of farming in Hawai'i.
- Provides Hawai'i residents and visitors with the opportunity to enrich their lives through attendance at spectator events and shows.

MAJOR PROGRAM AREAS

The Department of Business, Economic Development and Tourism has programs in the following major program areas:

Economic Development		BED 146	Natural Energy Laboratory of Hawaiʻi Authority	
BED 100	Strategic Marketing & Support	BED 150	Hawai'i Community Development Authority	
BED 101	Office of International Affairs	BED 160	Hawai'i Housing Finance and Development	
BED 105	Creative Industries Division	Corporation		
BED 107	Foreign Trade Zone	BED 170	Agribusiness Development and Research	
BED 113	Tourism	BED 180	Spectator Events & Shows – Aloha Stadium	
BED 120	Hawai'i State Energy Office			
BED 138	BED 138 Hawaiʻi Green Infrastructure Authority		ent-Wide Support	
BED 142	General Support for Economic Development	BED 130	Economic Planning and Research	
BED 143	Hawai'i Technology Development Corporation	BED 144	Statewide Planning and Coordination	

Department of the Business, Economic Development and Tourism Operating Budget

		Act 164/2023 FY 2024	Act 164/2023 FY 2025	FY 2024 Adjustments	FY 2025 Adjustments	Total FY 2024	Total FY 2025
Funding Sources: Position	s Perm	120.46	120.46		28.00	120.46	148.46
_	Temp	46.00	46.00		-	46.00	46.00
General Funds	\$	395,480,200	254,542,344		(169,720,664)	395,480,200	84,821,680
	Perm	45.50	45.50		-	45.50	45.50
	Temp	24.00	24.00		1.25	24.00	25.25
Special Funds	\$	110,130,603	110,471,753		76,183,065	110,130,603	186,654,818
	Perm	6.00	6.00		-	6.00	6.00
	Temp	7.00	7.00		-	7.00	7.00
Federal Funds	\$	6,216,660	7,049,536		-	6,216,660	7,049,536
	Perm	8.04	8.04		-	8.04	8.04
	Temp	10.00	10.00		1.75	10.00	11.75
Other Federal Funds	\$	5,558,565	5,558,565		430,565	5,558,565	5,989,130
	Perm	-	-		-	-	-
	Temp	-	-		-	-	-
Trust Funds	\$	7,146,250	7,146,250		-	7,146,250	7,146,250
	Perm	23.00	23.00		2.00	23.00	25.00
	Temp	51.00	51.00		-	51.00	51.00
Revolving Funds	\$	28,167,344	23,703,052		225,116	28,167,344	23,928,168
	Perm	203.00	203.00	-	30.00	203.00	233.00
	Temp	138.00	138.00	-	3.00	138.00	141.00
Total Requirements	\$	552,699,622	408,471,500	-	(92,881,918)	552,699,622	315,589,582

Highlights: (general funds and FY 25 unless otherwise noted)

- 1. Adds \$49,500,000 in special funds to provide the Stadium Development Special Fund with expenditure ceiling in FY 25
- 2. Adds 2.00 permanent positions and \$225,116 in revolving funds for the Agribusiness Development Corporation
- 3. Adds \$60,000,000 and \$25,000,000 in special funds to fold the Hawaii Tourism Authority into the base budget
- 4. Adds 3.00 temporary positions and \$388,065 in special funds and \$430,565 in other federal funds for the Hawaii Green Infrastructure Authority
- 5. Adds \$700,000 in special funds for the Hawaii State Energy Office to match federal grants.
- 6. Adds \$120,000 in special funds for the Foreign Trade Zone to purchase equipment.
- 7. Adds \$475,000 in special funds for the Creative Industries Division to collaborate with the Counties.
- 8. Adds 3.00 permanent positions and \$182,238 for the Special Project Branch in the Office of Planning and Sustainable Development.
- 9. Converts \$230,000,000 slated for deposit in the Rental Housing Revolving Fund (\$180,000,000) and Dwelling Unit Revolving Fund (\$50,000,000) to general obligation bond funds in FY 25.

Department of Business, Economic Development and Tourism Capital Improvements Budget

	Act 164/2023 FY 2024	Act 164/2023 FY 2025	FY 2024 Adjustments	FY 2025 Adjustments	Total FY 2024	Total FY 2025
Funding Sources:						
General Funds	-	5,000,000		(5,000,000)	-	-
General Obligation Bonds	56,600,000	2,000,000		402,607,000	56,600,000	404,607,000
GO Bonds Reimbursable	1,900,000	-			1,900,000	-
County Funds	4,500,000	-			4,500,000	-
Total Requirements	63,000,000	7,000,000	-	397,607,000	63,000,000	404,607,000

Highlights: (general obligation bonds and FY 25 unless otherwise noted)

- 1. Adds \$6,470,000 for Kekaha Irrigation System Improvements, Kauai
- 2. Adds \$5,000,000 for NELHA Potable Water Well, Hawaii.
- 3. Adds \$17,932,000 for Construction of Two New Roads, Hawaii.
- 4. Adds \$2,500,000 for Kekaha Bridge, Kauai.
- 5. Adds \$25,000,000 for UH West Oahu Infrastructure, On-Site Infrastructure, Phase 2, Kapolei, Oahu.
- 6. Adds \$10,000,000 for Iwilei-Kapalama TOD Infrastructure Design, Oahu.
- 7. Adds \$1,000,000 for Christian Crossing Bridge, Kalepa, Kauai.
- 8. Adds \$99,205,000 to restore funding for projects that had their FY 24 general fund appropriation partially or completely transferred to cover expenditures incurred from the Maui wildfires.
- 9. Converts \$230,000,000 in general funds appropriated in FY 25 for deposit into the Rental Housing Revolving Fund and Dwelling Unit Revolving Fund to general obligation bond funds.

DEPARTMENT OF COMMERCE AND CONSUMER AFFAIRS Department Summary

Mission Statement

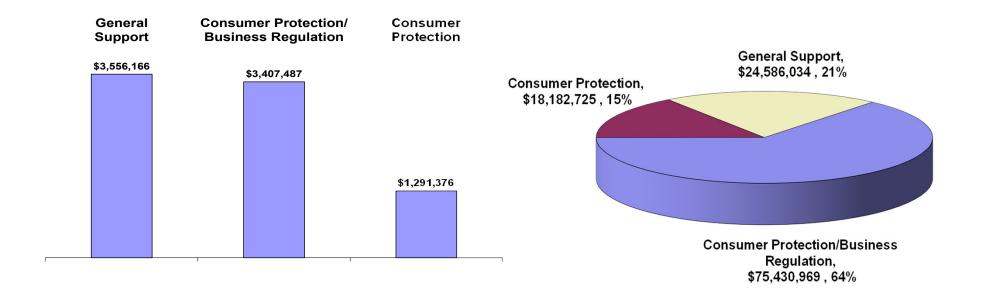
To promote a strong and healthy business environment by upholding fairness and public confidence in the marketplace, and by increasing knowledge and opportunity for our businesses and citizens.

Department Goals

To develop rational business regulation; to achieve fairness and public confidence in the marketplace; and to foster sound consumer practices.

FY 2025 Supplemental Operating Budget Adjustments by Major Program

FY 2025 Supplemental Operating Budget



DEPARTMENT OF COMMERCE AND CONSUMER AFFAIRS MAJOR FUNCTIONS

- Develops standards relating to the licensing of and general supervision over the conduct of the financial services industry, the securities industry, professions, businesses, trades, and insurance companies.
- Coordinates consumer protection activities in the State; conducts investigations, research, and enforces laws, rules, and regulations in the area of consumer protection; provides consumer education services and programs.
- Represents, protects, and advances the interest of consumers of utility and interisland water carrier services; conducts investigations; assists and cooperates with Federal, State, and local agencies to protect the consumer's interests.
- Regulates public utilities to ensure regulated companies efficiently and safely provide customers with adequate and reliable services at just and reasonable rates while providing regulated companies with a fair opportunity to earn a reasonable rate of return.

- Grants or denies the issuance of financial services industry, professional, business and trade licenses and registrations; directs investigations or examinations, holds hearings, and suspends, revokes, or reinstates licenses and registrations; adopts, amends, or repeals such rules as deemed necessary to fully effectuate the provisions of the laws within the Department's scope and jurisdiction.
- Administers the laws of the State relating to corporations; partnerships; companies; trademarks, tradenames; miscellaneous business registrations; the financial services industry; the securities industry; the insurance industry; and provides advice on business formation.
- Ensures that cable subscribers are provided with services that meet acceptable standards of quality, dependability, and fair rates; monitors the operations and management of cable television operators; administers the public access television entities' contracts; and promotes the adoption and deployment of broadband services throughout the State.

MAJOR PROGRAM AREAS

The Department of Commerce and Consumer Affairs has programs in the following major program areas:

Individual Rights		CCA 107	Post-Secondary Education Authorization
CCA 102	Cable Television	CCA 110	Office of Consumer Protection
CCA 103	Consumer Advocate for Communication,	CCA 111	Business Registration and Securities
	Utilities, and Transportation Services		Regulation
CCA 104	Financial Services Regulation	CCA 112	Regulated Industries Complaints Office
CCA 105	Professional and Vocational Licensing	CCA 191	General Support
CCA 106	Insurance Regulatory Services	CCA 901	Public Utilities Commission

Department of the Commerce and Consumer Affairs Operating Budget

		Act 164/2023 FY 2024	Act 164/2023 FY 2025	FY 2024 Adjustments	FY 2025 Adjustments	Total FY 2024	Total FY 2025
Funding Sources:	Positions Perm	-	-		-	-	-
	Temp	-	-		-	-	-
General Funds	\$	2,940,000	2,940,000		-	2,940,000	2,940,000
	Perm	525.00	525.00		1.00	525.00	526.00
	Temp	14.00	14.00		-	14.00	14.00
Special Funds	\$	101,663,835	103,524,655		8,255,029	101,663,835	111,779,684
	Perm	8.00	8.00		-	8.00	8.00
	Temp	4.00	4.00		-	4.00	4.00
Trust Funds	\$	3,440,859	3,480,044		-	3,440,859	3,480,044
	Perm	533.00	533.00	-	1.00	533.00	534.00
	Temp	18.00	18.00	-	-	18.00	18.00
Total Requirements	\$	108,044,694	109,944,699	-	8,255,029	108,044,694	118,199,728

- 1. Adds \$2,500,000 in special funds for department website redesign and call center for the General Support Program.
- 2. Adds \$1,175,000 in special funds for captive insurance examination and marketing costs for the Insurance Regulatory Services Program.
- 3. Adds \$900,000 in special funds for consultant services for the Consumer Advocate for Communication, Utilities, and Transportation Services Program.
- 4. Adds 1.00 permanent position and \$79,608 in special funds for the Professional and Vocational Licensing Program.

Department of Commerce and Consumer Affairs Capital Improvements Budget

	Act 164/2023 FY 2024	Act 164/2023 FY 2025	FY 2024 Adjustments	FY 2025 Adjustments	Total FY 2024	Total FY 2025
Funding Sources: General Funds General Obligation Bonds				-	-	
Total Requirements	_	-	-	-	-	-

Highlights: (general obligation bonds and FY 25 unless otherwise noted)

1. None.

DEPARTMENT OF DEFENSE Department Summary

Mission Statement

To assist authorities in providing for the safety, welfare, and defense of the people of Hawaii.

Department Goals

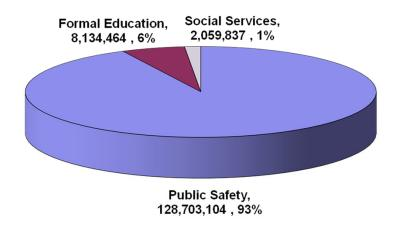
To maintain readiness to respond to the needs of the people in the event of disaster, either natural or human-caused; to administer policies and programs related to veterans and their families and improve our State Veterans' Cemeteries; and to provide at-risk youth with opportunity to obtain their high school diplomas and become productive citizens.

FY 2025 Supplemental Operating Budget Adjustments by Major Program

19,636,894

Public Safety

FY 2025 Supplemental Operating Budget



DEPARTMENT OF DEFENSE MAJOR FUNCTIONS

- Provides for the defense, safety and welfare of the people of Hawaii.
- Maintains its readiness to respond to the needs of the people in the event of war or devastation originating from either natural or human-caused disasters.
- To meet its federal mission as part of the military reserve component, the Hawaii National Guard, consisting of the Army and Air National Guard divisions, is manned, trained, equipped and ready for call to active duty by the President in times of national emergency. To meet its State mission, the Hawaii National Guard responds when necessary to protect life and property, preserve peace, order and public safety as directed by competent State authority.
- Coordinates the emergency management planning of all public and private organizations within the islands, minimizes the loss of life and property damage, restores

- essential public services and expedites the recovery of individuals in the event of natural or human-caused mass casualty situations.
- Administers the Youth Challenge Academy, which serves youth at risk by providing life-transforming experience through training under military-like conditions.
- Office of Veterans Services Responsible for the statewide administration, conduct, and coordination of all functions and activities prescribed under Chapter 363, Veterans Rights and Benefits, HRS, for veterans and their dependents.
- Office of Homeland Security (OHS) Provide a comprehensive program, to protect our people, infrastructure, and government from terrorism and threats of attack as prescribed under Chapter 26, Executive and Administrative Departments, Section 21, Department of Defense.

MAJOR PROGRAM AREAS

The Department of Defense has programs in the following major program areas:

Social Services

DEF 112 Services to Veterans

Formal Education

DEF 114 Hawaii National Guard Youth Challenge Academy

Public Safety

DEF 110 Amelioration of Physical Disasters
DEF 116 Hawaii Army and Air National Guard
DEF 118 Hawaii Emergency Management Agency

NOTE: Act 278, SLH 2022, effective January 1, 2024, transfers OHS to the new Department of Law Enforcement.

Department of the Defense Operating Budget

		Act 164/2023 FY 2024	Act 164/2023 FY 2025	FY 2024 Adjustments	FY 2025 Adjustments	Total FY 2024	Total FY 2025
Funding Sources: Positio	ns Perm	176.00	172.00		20.00	176.00	192.00
	Temp	96.25	93.75		-	96.25	93.75
General Funds	\$	35,002,382	31,473,765		8,302,314	35,002,382	39,776,079
	Perm	-	-		-	-	-
	Temp	-	-		-	-	-
Special Funds	\$	500,000	500,000		-	500,000	500,000
·	Perm	4.00	1.00		(1.00)	4.00	-
	Temp	5.00	-		1.00	5.00	1.00
Federal Funds	\$	8,903,738	8,314,099		(4,137,141)	8,903,738	4,176,958
	Perm	119.00	119.00		-	119.00	119.00
	Temp	116.75	115.75		-	116.75	115.75
Other Federal Funds	\$	83,956,677	78,469,623		15,474,745	83,956,677	93,944,368
	Perm	-	-		-	-	-
	Temp	2.00	2.00		-	2.00	2.00
Revolving Funds	\$	500,000	500,000		-	500,000	500,000
_	Perm	299.00	292.00	-	19.00	299.00	311.00
	Temp	220.00	211.50	-	1.00	220.00	212.50
Total Requirements	\$ <u></u>	128,862,797	119,257,487	-	19,639,918	128,862,797	138,897,405

- 1. Reduces \$3,956,927 in federal funds and \$9,405,469 in other federal funds appropriation ceilings to reflect federal awards anticipated to be transferred to the Department of Law Enforcement.
- 2. Adds non-recurring funds amounting to \$24,700,000 in other federal funds and \$6,919,624 in general funds for hazard mitigation and emergency operations center projects under Hawai'i Emergency Management Agency (HI-EMA).
- 3. Adds 20.00 various permanent full-time equivalent positions and \$653,082 to provide assistance to HI-EMA for the Maui Brushfires, other disasters and emergencies.
- 4. Adds \$139,909 in salary increases for State Warning Point and Communications & Warning Workers under HI-EMA; and adds \$154,425 in salary adjustments for various positions under Amelioration of Physical Disasters, Hawai'i Air National Guard (HIANG), Services to Veterans and HI-EMA
- 5. Adds \$279,624 in payroll funds as housekeeping adjustments under HI-EMA.
- 6. Adds \$155,650 for increased utility expenditures in Hawai'i Army National Guard, HIANG and HI-EMA.

Department of Defense Capital Improvements Budget

	Act 164/2023 FY 2024	Act 164/2023 FY 2025	FY 2024 Adjustments	FY 2025 Adjustments	Total FY 2024	Total FY 2025
Funding Sources:						
General Funds	12,345,000	3,157,000		-	12,345,000	3,157,000
General Obligation Bonds	5,500,000	5,000,000		3,500,000	5,500,000	8,500,000
Other Federal Funds	5,990,000	12,765,000		-	5,990,000	12,765,000
Total Requirements	23,835,000	20,922,000	-	3,500,000	23,835,000	24,422,000

Highlights: (general obligation bonds and FY 25 unless otherwise noted)

^{1.} Adds \$3,500,000 for Youth Challenge Academy Buildings 1786 and 1787, Upgrades and Improvements, Oʻahu.

DEPARTMENT OF EDUCATION Department Summary

Mission Statement

- Public Education System To serve our community by developing the academic achievement, character, and social-emotional well-being of our students to the fullest potential. To work with partners, families, and communities to ensure that all students reach their aspirations from early learning through college, career, and citizenship.
- Public Charter School Commission To authorize high-quality public charter schools throughout the State.
- Hawaii State Public Library System To provide Hawaii's residents, in all walks of life, and at each stage of their lives, with access to education, information, programs and services, and to teach and nurture the love of reading and the habit of life-long learning.
- Executive Office on Early Learning Through collaboration and partnerships, we work to establish a system that ensures a solid foundation of early childhood development and learning for Hawaii's young children (prenatal to age five), meaningful engagement and supports for their families, and a stable, competent, and supported early childhood workforce.

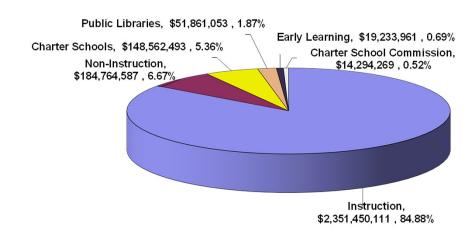
Department Goals

- Public Education System High-Quality Learning for All: All students experience high-quality learning in a safe, nurturing, and culturally responsive environment that results in equitable outcomes. All students graduate high school prepared for college and career success and community and civic engagement; High-Quality Educator Workforce in All Schools: All students are taught by effective teachers who are committed to quality teaching and learning for all. All schools, complex areas and state offices are comprised of effective staff whose work is aligned to support student learning; and Effective and Efficient Operations at All Levels: All school facilities provide a positive and inviting learning environment for students and staff. All operational and management processes are aligned and implemented in an equitable, transparent, effective, and efficient manner. Families and staff are informed of and engaged in planning and decision-making processes affecting students.
- Hawaii State Public Library System Increase access to public library services and collections through innovative and effective methods and technologies; seek additional revenue sources and partnerships and make the best use of existing resources.
- Executive Office on Early Learning Increase access while maintaining high quality in early childhood development and learning programs; Assist schools in building continuity and coherence as children transition from early care and education into elementary settings; and Develop the currently limited workforce of early childhood educators.

FY 2025 Supplemental Operating Budget Adjustments by Major Program

\$111,016,265 \$15,709,042 \$550,000 \$1,434,756

FY 2025 Supplemental Operating Budget



DEPARTMENT OF EDUCATION MAJOR FUNCTIONS

- Under the direction of the Board of Education, the Department of Education manages the statewide system of public schools.
- The scope of educational programs and services of the public schools regularly encompasses grades kindergarten through twelve, and such pre-school programs and community/adult education programs as may be established by law.
- In addition to regular programs of instruction and support services, public schools offer special programs and services for qualified students with disabilities, gifted and talented students, students with limited English language proficiency, and students who are economically and culturally disadvantaged, schoolalienated, or institutionally confined.

EDN 407

Public Libraries

- The Board of Education also oversees the Hawaii State Public Library System. The Hawaii State Public Library System operates the Hawaii State Library, the Library for the Blind and Physically Handicapped, public libraries, community public and school libraries, and bookmobile services.
- The State Public Charter School Commission is placed within the Department of Education for administrative purposes. The Commission has statewide chartering authority and provides oversight of the public charter schools.
- The Executive Office on Early Learning (EOEL) is established within the Department of Education for administrative purposes only. Under the direction of the Early Learning Board, the Office is statutorily responsible for coordination and development of the early learning system (prenatal to age five) and administration of the EOEL Public Prekindergarten Program.

MAJOR PROGRAM AREAS

The Department of Education has programs in the following major program areas:

Formal Educ	cation	EDN 450	School Facilities Authority
EDN 100	School-Based Budgeting	EDN 500	School Community Services
EDN 150	Special Education and Student Support Services	EDN 600	Charter Schools
EDN 200	Instructional Support	EDN 612	Charter Schools Commission and Administration
EDN 300	State Administration	EDN 700	Early Learning
EDN 400	School Support		,

Department of the Education Operating Budget

		Act 164/2023 FY 2024	Act 164/2023 FY 2025	FY 2024 Adjustments	FY 2025 Adjustments	Total FY 2024	Total FY 2025
Funding Sources: Positions	Perm	19,702.75	19,720.25	-	6.00	19,702.75	19,726.25
	Temp	2,007.50	2,007.50		-	2,007.50	2,007.50
General Funds	\$	2,124,901,834	2,049,077,753		111,566,265	2,124,901,834	2,160,644,018
	Perm	23.00	23.00		-	23.00	23.00
	Temp	-	-		-	-	-
Special Funds	\$	56,821,328	56,845,366		-	56,821,328	56,845,366
	Perm	720.50	720.50		-	720.50	720.50
	Temp	136.50	136.50		-	136.50	136.50
Federal Funds	\$	262,837,143	262,837,143		-	262,837,143	262,837,143
	Perm	-	-		-	-	-
	Temp	1.00	1.00		-	1.00	1.00
Other Federal Funds	\$	13,053,793	13,053,793		-	13,053,793	13,053,793
	Perm	-	-		-	-	-
	Temp	-	-		-	-	-
Private Contributions	\$	150,000	150,000		-	150,000	150,000
	Perm	-	-		-	-	-
	Temp	-	-		-	-	-
Trust Funds	\$	13,390,000	13,390,000		-	13,390,000	13,390,000
	Perm	-	-		-	-	-
	Temp	-	-		-	-	-
Interdepartmental Transfers	\$	7,495,605	7,495,605		-	7,495,605	7,495,605
	Perm	27.00	27.00		-	27.00	27.00
	Temp	2.00	2.00		-	2.00	2.00
Revolving Funds	\$	40,955,838	41,032,734		-	40,955,838	41,032,734
	Perm	20,473.25	20,490.75	-	6.00	20,473.25	20,496.75
	Temp	2,147.00	2,147.00	-	-	2,147.00	2,147.00
Total Requirements	\$_	2,519,605,541	2,443,882,394	-	111,566,265	2,519,605,541	2,555,448,659

- 1. Adds \$15,000,000 for electricity costs.
- 2. Adds \$21,000,000 to support operations for the School Food Service Program in support of the federal meal program
- 3. Adds \$18,377,674 to fund salary increases for Hawaii public school Educational Assistants and Vice Principals that were agreed to with the Hawaii Government Employees Association (HGEA).
- 4. Adds \$18,266,346 to fund the bus contracts.
- 5. Adds \$10,000,000 for Workers Compensation to cover shortfalls to pay for statutorily mandated benefits.
- 6. Adds \$10,000,000 for Active Shooter Door Locks/Door Blockers.
- 7. Adds \$8,000,000 for nighttime security.
- 8. Adds \$3,600,000 for work-based learning for students with severe disabilities.
- 9. Adds \$2,722,245 for Applied Behavior Analysis (ABA) position salaries to support students who have significant behavioral and/or social-communication deficits.
- 10. Adds \$1,500,000 to implement long-term mitigation measures for soil contamination at Hawaii Island schools.

Department of Education Capital Improvements Budget

	Act 164/2023 FY 2024	Act 164/2023 FY 2025	FY 2024 Adjustments	FY 2025 Adjustments	Total FY 2024	Total FY 2025
Funding Sources:	-		•	•		
General Funds	91,915,000	60,070,000		-	91,915,000	60,070,000
General Obligation Bonds	309,956,000	66,700,000		130,000,000	309,956,000	196,700,000
Other Federal Funds	102,400,000	144,000,000		-	102,400,000	144,000,000
Total Requirements	504,271,000	270,770,000	-	130,000,000	504,271,000	400,770,000

Highlights: (general obligation bonds and FY 25 unless otherwise noted)

- 1. Adds \$49,000,000 for Lump Sum Project Completion, Statewide, for construction management costs, purchase orders, utilities charges, change orders, and all other costs associated with the completion of a project
- 2. Adds \$45,000,000 for teacher housing.
- 3. Adds \$26,000,000 for Lump Sum Compliance, Statewide, to bring the DOE in compliance with the Americans with Disabilities Act, including architectural barrier removal, and gender equity requirements.
- 4. Adds \$10,000,000 for sewer system replacement at King Kekaulike High School, Maui.

Department of the Education - Charter Schools Operating Budget

			Act 164/2023 FY 2024	Act 164/2023 FY 2025	FY 2024 Adjustments	FY 2025 Adjustments	Total FY 2024	Total FY 2025
Funding Sources:	Positions	Perm	21.12	81.12		-	21.12	81.12
		Temp	-	-		-	-	-
General Funds		\$	129,223,632	140,305,720		15,709,042	129,223,632	156,014,762
		Perm	6.88	6.88		-	6.88	6.88
		Temp	-	-		-	-	-
Federal Funds		\$	6,842,000	6,842,000		-	6,842,000	6,842,000
		Perm	28.00	88.00	-	-	28.00	88.00
		Temp	-	-	-	-	-	-
Total Requirements		\$	136,065,632	147,147,720	-	15,709,042	136,065,632	162,856,762

- 1. Adds \$12,463,882 for Charter Schools (EDN 600) to equalize the per pupil funding based on the Department of Education's FY 25 operating budget and projected enrollment.
- 2. Adds \$1,605,000 to cover salary increases for Educational Assistants and Vice Principals.
- 3. Adds \$1,090,160 for Per Pupil Funding for Kulia Academy, a new Charter School.
- 4. Adds \$550,000 for teacher differentials for eligible Charter Schools.

Department of Education - Charter Schools Capital Improvements Budget

	Act 164/2023 FY 2024	Act 164/2023 FY 2025	FY 2024 Adjustments	FY 2025 Adjustments	Total FY 2024	Total FY 2025
Funding Sources:						
General Funds	275,000	-			275,000	-
General Obligation Bonds	6,290,000	-			6,290,000	-
Total Requirements	6,565,000	-	-	-	6,565,000	<u>-</u>

Highlights: (general obligation bonds and FY 25 unless otherwise noted)

^{1.} None.

Department of the Education - Public Libraries Operating Budget

		Act 164/2023 FY 2024	Act 164/2023 FY 2025	FY 2024 Adjustments	FY 2025 Adjustments	Total FY 2024	Total FY 2025
Funding Sources:	Positions Perm	566.50	566.50		-	566.50	566.50
	Temp	-	-		-	-	-
General Funds	\$	43,193,371	45,061,053		800,000	43,193,371	45,861,053
	Perm	-	-		-	-	-
	Temp	-	-		-	-	-
Special Funds	\$	4,000,000	4,000,000		-	4,000,000	4,000,000
	Perm	-	-		-	-	-
	Temp	-	-		-	-	-
Federal Funds	\$	1,365,244	1,365,244		634,756	1,365,244	2,000,000
	Perm	566.50	566.50	-	-	566.50	566.50
	Temp	-	-	-	-	-	-
Total Requirements	\$	48,558,615	50,426,297	-	1,434,756	48,558,615	51,861,053

- 1. Adds \$550,000 for security services at various libraries.
- 2. Adds \$125,000 to support set-up of a temporary location in Kāne'ohe, O'ahu and Princeville, Kauai.
- 3. Adds \$125,000 to support set-up of a temporary location in Makawao, Maui and Lahaina, Maui.
- 4. Adds \$634,756 in federal funds for an increased grant award amount from the Institute of Museum and Library Services.

Department of Education - Public Libraries Capital Improvements Budget

	Act 164/2023 FY 2024	Act 164/2023 FY 2025	FY 2024 Adjustments	FY 2025 Adjustments	Total FY 2024	Total FY 2025
Funding Sources:						
General Funds	10,000,000	10,000,000		-	10,000,000	10,000,000
General Obligation Bonds	26,000,000	-		10,000,000	26,000,000	10,000,000
Total Requirements	36,000,000	10,000,000	-	10,000,000	36,000,000	20,000,000

Highlights: (general obligation bonds and FY 25 unless otherwise noted)

^{1.} Adds \$10,000,000 for New Waikoloa Public Library, Hawaii

OFFICE OF THE GOVERNOR Department Summary

Mission Statement

To enhance the effectiveness and efficiency of State programs by providing Executive direction, policy development, program coordination, and planning and budgeting.


Department Goals

Improving the economic and social well-being of the citizens of Hawaii as measured by standard benchmarks; lead departments in working cooperatively across departmental divisions to deliver public services at the lowest possible costs; and lead the Executive Branch to successfully shepherd bills through the Legislature that reflect priorities of the Governor's administration.

FY 2025 Supplemental Operating Budget Adjustments by Major Program

No operating budget adjustments.

FY 2025 Supplemental Operating Budget



Office of the Governor, \$5,426,774, 100%

OFFICE OF THE GOVERNOR MAJOR FUNCTIONS

- Restore the public's trust in State government by committing to reforms that increase efficiency, reduce waste, and improve transparency and accountability.
- Communicate the Governor's policies and actions through diverse media.
- Ensure State departments work cooperatively to deliver needed public services to Hawai'i's most vulnerable communities.
- Maximize efforts to expend and pursue additional federal funds to support statewide infrastructure improvements, education, health, and human services programs.

- Develop and maintain intergovernmental relationships by hosting dignitaries and representing Hawai'i at events that advance our State's global reach.
- Recruit outstanding public servants and retain a quality public workforce.
- Settle collective bargaining issues in ways that advance the interests of the people of Hawaii.
- Ensure responsible management of the State's six-year financial plan to maintain the State's financial health.

MAJOR PROGRAM AREAS

The Office of the Governor has a program in the following major program area:

Government-Wide Support

GOV 100 Office of the Governor

Office of the Governor Operating Budget

			Act 164/2023 FY 2024	Act 164/2023 FY 2025	FY 2024 Adjustments	FY 2025 Adjustments	Total FY 2024	Total FY 2025
Funding Sources:	Positions	Perm	30.00	30.00			30.00	30.00
		Temp	23.00	23.00			23.00	23.00
General Funds		\$	5,341,153	5,426,774			5,341,153	5,426,774
		Perm	30.00	30.00	-	-	30.00	30.00
		Temp	23.00	23.00	-	-	23.00	23.00
Total Requirements		\$	5,341,153	5,426,774	-	-	5,341,153	5,426,774

Highlights: (general funds and FY 25 unless otherwise noted)

1. None.

Office of the Governor Capital Improvements Budget

	Act 164/2023 FY 2024	Act 164/2023 FY 2025	FY 2024 Adjustments	FY 2025 Adjustments	Total FY 2024	Total FY 2025
Funding Sources: General Funds General Obligation Bonds						-
Total Requirements	-	-	-	-	-	-

Highlights: (general obligation bonds and FY 25 unless otherwise noted)

1. None.

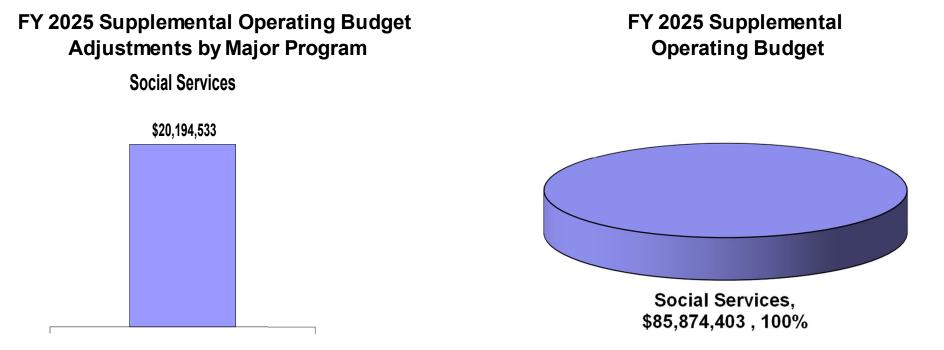
DEPARTMENT OF HAWAIIAN HOME LANDS Department Summary

Mission Statement

To manage the Hawaiian Home Lands Trust (HHLT) effectively and to develop and deliver Hawaiian home lands to native Hawaiians. We will partner with others toward developing self-sufficient and healthy communities.

Department Goals

To effectively manage the Hawaiian Home Lands Trust (HHLT) lands, water, and related resources; to develop and deliver lands for award to beneficiaries on an on-going basis; to develop and deliver program services that meet the housing needs of native Hawaiians; to effectively manage the HHLT financial resources; to effectively manage the department's human resources and to establish better relationships with the native Hawaiian community, governmental agencies, homestead communities, and the community at large.



DEPARTMENT OF HAWAIIAN HOME LANDS MAJOR FUNCTIONS

- Identifying and assessing the needs of beneficiaries of the Hawaiian Homes Commission Act through research and planning; compiling data needed for the development and utilization of Hawaiian Home Lands and other physical resources of the Hawaiian Home Lands Trust; identifying Hawaiian home lands by physical characteristics, land use, and planned use of the lands; and developing and updating regional master plans for designated areas.
- Developing, marketing, disposing of, and managing Hawaiian Home Lands not immediately needed or not suitable for homestead purposes by issuing general leases, revocable permits, licenses, and rights-of-entry to generate income to finance homestead lot development activities.

- Developing Hawaiian Home Lands for homesteading and income-producing purposes by designing and constructing off-site and on-site improvements.
- Developing waiting lists of applicants for homestead leases; awarding homestead leases; providing loans for home building, repair, and replacement and for development of farms and ranches; managing homestead areas on the islands of Oahu, Hawaii, Maui, Molokai, Kauai, and Lanai; and providing for the maintenance, repair, and operation of water systems, roads, and facilities.

MAJOR PROGRAM AREAS

The Department of Hawaiian Home Lands has programs in the following major program areas:

Social Services

HHL 602 Planning and Development for Hawaiian

Homesteads

HHL 625 Administration and Operating Support

Department of the Hawaiian Home Lands Operating Budget

		Act 164/2023 FY 2024	Act 164/2023 FY 2025	FY 2024 Adjustments	FY 2025 Adjustments	Total FY 2024	Total FY 2025
Funding Sources:	Positions Perm	200.00	200.00		-	200.00	200.00
	Temp	-	-		-	-	-
General Funds	\$	26,428,191	26,796,100		20,000,000	26,428,191	46,796,100
	Perm	-	-		-	-	-
	Temp	-	-		-	-	-
Special Funds	\$	4,824,709	4,824,709		-	4,824,709	4,824,709
·	Perm	4.00	4.00		-	4.00	4.00
	Temp	2.00	2.00		6.00	2.00	8.00
Federal Funds	\$	23,318,527	23,318,527		194,533	23,318,527	23,513,060
	Perm	-	-		-	-	-
	Temp	-	-		-	-	-
Trust Funds	\$	3,740,534	3,740,534		-	3,740,534	3,740,534
	Perm	-	-		-	-	-
	Temp	-	-		-	-	-
Revolving Funds	\$	7,000,000	7,000,000		-	7,000,000	7,000,000
· ·	Perm	204.00	204.00	-	-	204.00	204.00
	Temp	2.00	2.00	-	6.00	2.00	8.00
Total Requirements	\$ <u></u>	65,311,961	65,679,870	-	20,194,533	65,311,961	85,874,403

^{1.} Adds \$20,000,000 for wildfire response, recovery, and prevention measures.

^{2.} Adds 6.00 temporary positions and \$194,533 in federal funds to support the Native American Housing Assistance and Self-Determination Act.

Department of Hawaiian Home Lands Capital Improvements Budget

	Act 164/2023 FY 2024	Act 164/2023 FY 2025	FY 2024 Adjustments	FY 2025 Adjustments	Total FY 2024	Total FY 2025
Funding Sources: General Funds	_	_			_	_
General Obligation Bonds	20,000,000	20,000,000		-	20,000,000	20,000,000
Total Requirements	20,000,000	20,000,000	-	-	20,000,000	20,000,000

Highlights: (general obligation bonds and FY 25 unless otherwise noted)

^{1.} None.

DEPARTMENT OF HEALTH Department Summary

Mission Statement

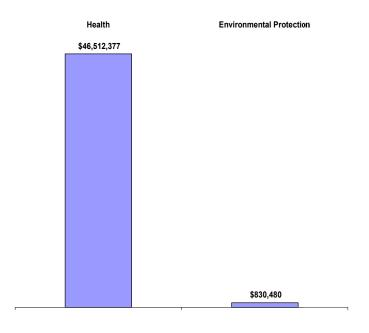
To administer programs designed to protect, preserve, care for, and improve the physical and mental health of the people of the State.

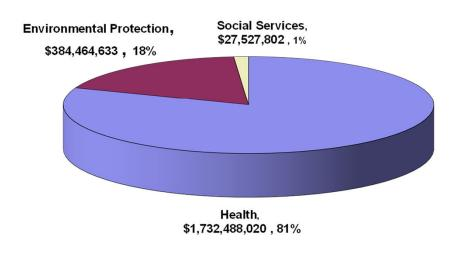
Department Goals

To monitor, protect and enhance the health of all people in Hawaii by providing leadership in assessment, policy development, and assurance to promote health and well-being, to preserve a clean, healthy and natural environment, and to assure basic health care for all.

FY 2025 Supplemental Operating Budget Adjustments by Major Program

FY 2025 Supplemental Operating Budget





DEPARTMENT OF HEALTH MAJOR FUNCTIONS

- Plans, directs and administers statewide programs to protect, preserve and improve the physical, mental and environmental health of Hawaii's residents.
- Administers programs for the prevention, control and treatment of infectious and communicable diseases; coordinates bioterrorism preparedness planning activities and integrating these activities with surveillance and response mechanisms.
- Administers community-based programs that provide and coordinate health intervention services and support for at-risk families, populations and communities who are most likely to experience unhealthy outcomes.
- Provides public health nursing intervention services in the areas of communicable disease, disaster outbreaks care coordination, follow-up and monitoring for at-risk populations and nursing supervision, oversight and intervention in the public schools.
- Plans, coordinates and provides statewide mental health services which include treatment, consultative and preventive components for individuals; also plans, coordinates and implements statewide services relative to alcohol and drug abuse.

- Provides services and support to individuals with developmental disabilities or intellectual disabilities and their families to attain quality of life.
- Plans, provides and promotes health services to mothers, children and youth and family planning services. Also provides basic dental treatment services for the control of oral diseases and abnormalities to institutionalized patients at Hawaii State Hospital, Hale Mohalu, Kalaupapa Settlement and through the four Oahu health centers.
- Implements and maintains the statewide programs for air, water, noise, radiation and indoor air pollution control; noise, safe drinking water, solid waste and wastewater management, and programs which protect consumers from unsafe foods, drugs, cosmetics, and medical devices.
- Administers the statewide emergency medical services system.
- Administers a statewide laboratories program which conducts analysis in support of environmental health and communicable disease monitoring and control activities.
- Implements and administers the medical cannabis dispensary and patient registry systems.

MAJOR PROGRAM AREAS

The Department of Health has programs in the following major program areas:

Environme	ental Protection		
HTH 840	Environmental Management	HTH 710	State Laboratory Services
HTH 849	Environmental Health Administration	HTH 720	Health Care Assurance
		HTH 730	Emergency Medical Services and Injury
Health			Prevention System
HTH 100	Communicable Disease and Public Health	HTH 760	Health Status Monitoring
	Nursing	HTH 905	Developmental Disabilities Council
HTH 131	Disease Outbreak Control	HTH 906	State Health Planning and Development
HTH 210	Hawaiʻi Health Systems Corporation –		Agency
	Corporate Office	HTH 907	General Administration
HTH 211	Kahuku Hospital	HTH 908	Office of Language Access
HTH 212	Hawaiʻi Health Systems Corporation –		
	Regions	Social Se	rvices
HTH 213	Aliʻi Community Care	HTH 520	Disability and Communications Access
HTH 214	Maui Health System, a KFH, LLC		Board
HTH 215	Hawai'i Health Systems Corporation –	HTH 904	Executive Office on Aging
	Oʻahu Region		
HTH 420	Adult Mental Health – Outpatient		
HTH 430	Adult Mental Health – Inpatient		
HTH 440	Alcohol and Drug Abuse Division		
HTH 460	Child and Adolescent Mental Health		
HTH 495	Behavioral Health Administration		
HTH 501	Developmental Disabilities		
HTH 560	Family Health Services		
HTH 590	Chronic Disease Prevention and Health		
	Promotion		
HTH 595	Health Resources Administration		
HTH 596	Office of Medical Cannabis Control and		
	Regulation		
HTH 610	Environmental Health Services		

This page is intentionally left blank

Department of the Health Operating Budget

		Act 164/2023 FY 2024	Act 164/2023 FY 2025	FY 2024 Adjustments	FY 2025 Adjustments	Total FY 2024	Total FY 2025
Funding Sources: Positions	Perm	2,458.62	2,462.62		21.50	2,458.62	2,484.12
_	Temp	189.50	189.50		(11.50)	189.50	178.00
General Funds	\$	542,045,218	565,500,389		58,477,572	542,045,218	623,977,961
	Perm	153.35	156.35		2.15	153.35	158.50
	Temp	16.00	16.00		1.00	16.00	17.00
Special Funds	\$	214,588,013	215,364,247		3,179,205	214,588,013	218,543,452
-	Perm	192.55	192.55		5.20	192.55	197.75
	Temp	78.90	78.90		(1.80)	78.90	77.10
Federal Funds	\$	88,546,653	115,102,504		(13,044,578)	88,546,653	102,057,926
	Perm	85.20	85.20		1.40	85.20	86.60
	Temp	110.85	110.85		(3.20)	110.85	107.65
Other Federal Funds	\$	53,493,952	96,698,217		(1,626,677)	53,493,952	95,071,540
	Perm	11.00	11.00		-	11.00	11.00
	Temp	3.00	3.00		-	3.00	3.00
Interdepartmental Transfers	\$	7,686,306	7,708,172		101,558	7,686,306	7,809,730
	Perm	54.00	54.00		0.25	54.00	54.25
	Temp	-	-		-	-	-
Revolving Funds	\$	263,144,144	263,320,472		23,277	263,144,144	263,343,749
	Perm	2,954.72	2,961.72	-	30.50	2,954.72	2,992.22
	Temp	398.25	398.25	-	(15.50)	398.25	382.75
Total Requirements	\$	1,169,504,286	1,263,694,001	-	47,110,357	1,169,504,286	1,310,804,358

- 1. Adds \$20,000,000 for contracts for psychiatric in-patient services for Hawai'i State Hospital.
- 2. Adds \$13,000,000 for contracts for locum tenens (temporary placement) services for Hawai'i State Hospital.
- 3. Adds \$10,800,000 for purchase of service contracts for Child and Adolescent Mental Health Services Division.
- 4. Adds \$6,657,400 for behavioral health crisis center and supportive housing services for Adult Mental Health Division.
- 5. Adds \$4,962,487 for early intervention services for Family Health Services Division.
- 6. Adds \$2,512,751 for collective bargaining increases for emergency medical services for the Counties of Maui, Kaua'i, and Hawai'i.
- 7. Adds 1.00 permanent FTE, 1.00 temporary FTE and \$2,220,328 in special funds to implement and maintain a statewide multi-media information campaign related to cannabis use and misuse for the Office of Medical Cannabis Control and Regulation.

Department of Health Capital Improvements Budget

	Act 164/2023 FY 2024	Act 164/2023 FY 2025	FY 2024 Adjustments	FY 2025 Adjustments	Total FY 2024	Total FY 2025
Funding Sources:						
General Funds	1,000,000	1,000,000		-	1,000,000	1,000,000
General Obligation Bonds	26,859,000	112,163,000		(80,130,000)	26,859,000	32,033,000
Federal Funds	55,044,000	58,611,000		-	55,044,000	58,611,000
Total Requirements	82,903,000	171,774,000	-	(80,130,000)	82,903,000	91,644,000

Highlights: (general obligation bonds and FY 25 unless otherwise noted)

- 1. Reduces \$100,000,000 for Kinau Hale, Mental Health Crisis Unit and Other Related Improvements, Oʻahu
- 2. Adds \$9,960,000 for Kamauleule, Replace Air Handler Units, Exhaust Fans and Related Improvements, O'ahu.
- 3. Adds \$4,200,000 for Hawai'i State Hospital, Bed Expansion for Guensberg & Bishop Buildings, O'ahu.
- 4. Adds \$2,750,000 for Kalaupapa Settlement, Municipal Solid Waste Landfill Cover & Related Improvements, Moloka'i.
- 5. Adds \$2,000,000 for Kamauleule, Biosafety Level 3 Laboratory, O'ahu.

Department of the Health - Hawaii Health Systems Corporation Operating Budget

		Act 164/2023 FY 2024	Act 164/2023 FY 2025	FY 2024 Adjustments	FY 2025 Adjustments	Total FY 2024	Total FY 2025
Funding Sources:	Positions Perr	n -	-		-	-	-
_	Tem	p -	-		-	-	-
General Funds		\$ 204,275,303	185,458,303		232,500	204,275,303	185,690,803
	Perr	n 2,835.25	2,835.25		-	2,835.25	2,835.25
	Tem	р -	-		-	-	-
Special Funds		\$ 633,633,022	647,985,294		-	633,633,022	647,985,294
	Perr	n 2,835.25	2,835.25	-	-	2,835.25	2,835.25
	Tem	р -	-	-	-	-	-
Total Requirements		\$ 837,908,325	833,443,597	-	232,500	837,908,325	833,676,097

^{1.} Adds \$232,500 for general fund subsidy increase for Kahuku Medical Center.

Department of Hawaii Health Systems Corporation Capital Improvements Budget

	Act 164/2023 FY 2024	Act 164/2023 FY 2025	FY 2024 Adjustments	FY 2025 Adjustments	Total FY 2024	Total FY 2025
Funding Sources:						
General Funds	74,300,000	29,500,000		-	74,300,000	29,500,000
General Obligation Bonds	55,647,000	14,000,000		27,000,000	55,647,000	41,000,000
Total Requirements	129,947,000	43,500,000	-	27,000,000	129,947,000	70,500,000

Highlights: (general obligation bonds and FY 25 unless otherwise noted)

- 1. Adds \$25,500,000 for various projects for the Hawai'i Health Systems Corporation, Statewide.
- 2. Adds \$1,500,000 for various projects for the Kahuku Medical Center, Oʻahu.

DEPARTMENT OF HUMAN RESOURCES DEVELOPMENT Department Summary

Mission Statement

To provide timely and responsive leadership, resources, and services to fully support the State in the recruitment, management, and retention of a high-performing workforce.

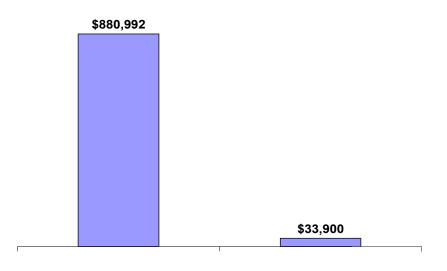
Department Goals

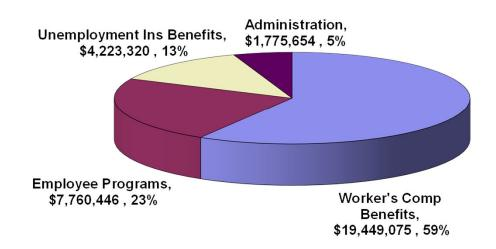
To maximize employee productivity and performance toward excellence in the department; increase the effectiveness and efficiency of the State's Human Resources system to maximize productivity and performance toward excellence; and promote proactive State Workforce Planning.

FY 2025 Supplemental Operating Budget Adjustments by Major Program

FY 2025 Supplemental Operating Budget

Employee Programs Worker's Comp Benefits





DEPARTMENT OF HUMAN RESOURCES DEVELOPMENT MAJOR FUNCTIONS

- Administers the State human resources program, provides administrative support services to statutorily and executively assigned commissions and boards, and represents the State on other commissions and committees.
- Plans, organizes, directs, and coordinates the various activities of the State human resources program in employee training and development, recruitment, examination, position classification, pay administration, workers' compensation payments, and labor relations within the scope of laws, rules, and established policies.
- Develops and administers classification and compensation system(s) for civil service positions including the establishment and maintenance of classes and their experience and training requirements; the pricing of classes; and the assignment of positions to classes, bargaining units and other administrative units.

- Establishes and maintains statewide policies, procedures, programs, and services that provide guidance and support to the line departments of the Executive Branch with regard to employee relations, employee benefits programs; reports on the workforce composition and employment trends; and statewide employee development programs.
- Plans and administers statewide (except for DOE, UH and HHSC) workers' compensation program, claims management, Return to Work Priority Program, and a safety and accident prevention program.
- Conducts statewide staffing and consultative advisory services, including human resources research and development projects to forecast, plan for and effectuate effective staffing strategies before staffing issues become acute or impact public services; implements strategies to attract and retain employees by competitively filling positions, and develops and administers a statewide recruitment program.

MAJOR PROGRAM AREAS

The Department of Human Resources Development has a program in the following major program area:

Government-Wide Support

HRD 102 Work Force Attraction, Selection, Classification, and Effectiveness

HRD 191 Supporting Services - Human Resources Development

Department of the Human Resources Development Operating Budget

		Act 164/2023 FY 2024	Act 164/2023 FY 2025	FY 2024 Adjustments	FY 2025 Adjustments	Total FY 2024	Total FY 2025
Funding Sources: Position	ns Perm	94.00	94.00		4.00	94.00	98.00
	Temp	-	-		-	-	-
General Funds	\$	28,269,622	26,390,623		939,892	28,269,622	27,330,515
	Perm	-	-		-	-	-
	Temp	-	-		-	-	-
Special Funds	\$	700,000	700,000		-	700,000	700,000
	Perm	2.00	2.00		-	2.00	2.00
	Temp	-	-		-	-	-
Interdepartmental Transfe	rs \$	5,173,326	5,177,980		-	5,173,326	5,177,980
	Perm	96.00	96.00	-	4.00	96.00	100.00
	Temp	-	-	-	-	-	-
Total Requirements	\$	34,142,948	32,268,603	-	939,892	34,142,948	33,208,495

- 1. Adds 5.00 permanent positions and \$730,080 for state employee/intern recruitment, job fairs, and multi-media public outreach by the Employee Staffing Division for the Work Force Attraction, Selection, Classification, and Effectiveness Program.
- 2. Adds 1.00 permanent position and \$71,016 for administration of statewide pre-tax employee benefits, telework program guidelines, and benefits program research by the Employee Assistance Office for the Work Force Attraction, Selection, Classification, and Effectiveness Program.
- 3. Adds \$79,896 for full-year funding for 2.00 Human Resources Specialists for the Classification Branch for the Work Force Attraction, Selection, Classification, and Effectiveness Program.

Department of Human Resources Development Capital Improvements Budget

	Act 164/2023 FY 2024	Act 164/2023 FY 2025	FY 2024 Adjustments	FY 2025 Adjustments	Total FY 2024	Total FY 2025
Funding Sources: General Funds General Obligation Bonds				-	-	-
Total Requirements		-	-	-	-	<u>-</u>

Highlights: (general obligation bonds and FY 25 unless otherwise noted)

1. None.

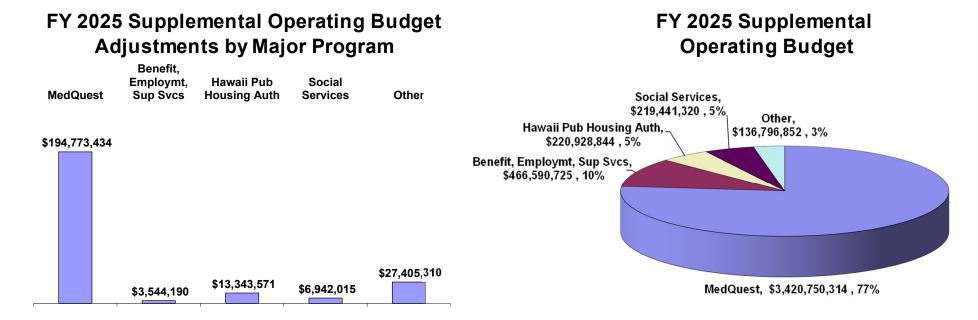
DEPARTMENT OF HUMAN SERVICES Department Summary

Mission Statement

To provide timely, efficient, and effective programs, services and benefits for the purpose of achieving the outcome of empowering Hawaii's most vulnerable people; and to expand their capacity for self-sufficiency, self-determination, independence, healthy choices, quality of life, and personal dignity.

Department Goals

Through a multi-generational approach, align programs, services and benefits to provide recipients with access to an array of needed services; modernize the service delivery model through business process transformation and sharing of critical information internally and externally to improve outcomes of individuals and communities in which they live; improve individual and departmental outcomes through data driven decisions; leverage and invest in technology to increase operational efficiency and reduce administrative burden; and strengthen public-private partnerships to develop a modern integrated health and human services delivery system.



DEPARTMENT OF HUMAN SERVICES MAJOR FUNCTIONS

- Provides employment-related services, childcare services, and economic assistance to eligible families and individuals.
- Provides medical assistance programs to eligible families and individuals.
- Provides child welfare and adult protective and community services to eligible families and individuals.

- Administers programs of vocational rehabilitation, independent living rehabilitation, services for the blind, and disability determination.
- Provides a continuum of prevention, rehabilitation, and treatment services and programs for at-risk youth.
- Serves as a catalyst to provide Hawaii residents with affordable housing and shelter.

MAJOR PROGRAM AREAS

The Department of Human Services has programs in the following major program areas:

Employmen HMS 802	t Vocational Rehabilitation	HMS 236 HMS 237	Case Management for Self- Sufficiency Employment and Training	HMS 605	Community-Based Residential and Medicaid Facility Support
Social Servi	ces	HMS 238	Disability Determination	HMS 777	Office on Homelessness
HMS 202	Aged, Blind and Disabled	HMS 301	Child Protective Services		and Housing Solutions
	Payments	HMS 302	General Support for Child	HMS 901	General Support for Social
HMS 204	General Assistance		Care		Services
	Payments	HMS 303	Child Protective Services	HMS 902	General Support for Health
HMS 206	Federal Assistance		Payments		Care Payments
	Payments	HMS 305	Cash Support for Child	HMS 903	General Support for Self-
HMS 211	Cash Support for Families-		Care		Sufficiency Services
	Self-Sufficiency	HMS 401	Health Care Payments	HMS 904	General Administration
HMS 220	Rental Housing Services	HMS 501	In-Community Youth		(DHS)
HMS 222	Rental Assistance Services		Programs		•
HMS 224	Homeless Services	HMS 503	Hawaii Youth Correctional	Individual R	Rights
HMS 229	Hawaii Public Housing		Facility (HYCF)	HMS 888	Commission on the Status
	Authority Administration	HMS 601	Adult Protective and Community Services		of Women

Department of the Human Services Operating Budget

		Act 164/2023 FY 2024	Act 164/2023 FY 2025	FY 2024 Adjustments	FY 2025 Adjustments	Total FY 2024	Total FY 2025
Funding Sources: Positions	Perm	1,240.73	1,240.73	•	8.00	1,240.73	1,248.73
-	Temp	15.50	15.50		(1.00)	15.50	14.50
General Funds	\$	1,440,535,123	1,475,717,885		23,178,227	1,440,535,123	1,498,896,112
	Perm	1.56	1.56		0.31	1.56	1.87
	Temp	-	-		-	-	-
Special Funds	\$	7,048,451	7,055,397		5,049,458	7,048,451	12,104,855
	Perm	993.46	993.46		7.44	993.46	1,000.90
	Temp	56.50	56.50		3.00	56.50	59.50
Federal Funds	\$	2,695,782,214	2,695,478,208		217,356,961	2,695,782,214	2,912,835,169
	Perm	-	-		-	-	-
	Temp	-	-		-	-	-
Other Federal Funds	\$	18,460,916	18,460,916		299,275	18,460,916	18,760,191
	Perm	-	-		-	-	-
	Temp	-	-		-	-	-
Private Contributions	\$	10,000	10,000		-	10,000	10,000
	Perm	-	-		-	-	-
	Temp	-	-		-	-	-
Interdepartmental Transfers	\$	7,169,481	7,169,481		-	7,169,481	7,169,481
	Perm	77.00	77.00		(4.00)	77.00	73.00
	Temp	17.00	17.00		2.00	17.00	19.00
Revolving Funds	\$	14,523,842	14,607,648		124,599	14,523,842	14,732,247
	Perm	2,312.75	2,312.75	-	11.75	2,312.75	2,324.50
	Temp	89.00	89.00	-	4.00	89.00	93.00
Total Requirements	\$_	4,183,530,027	4,218,499,535	-	246,008,520	4,183,530,027	4,464,508,055

Highlights: (general funds and FY 25 unless otherwise noted)

- 1. Adds 6.00 federal fund temporary positions, \$13,370,000 in general funds, and \$12,751,554 in federal funds for emergency management related to the Maui wildfires.
- 2. Transfers \$6,000,000 from Cash Support for Child Care to General Support for Self-Sufficiency Services to facilitate the use of Temporary Assistance for Needy Families funds for Preschool Open Doors subsidy payments.
- 3. Increases the Spouse and Child Abuse Special Fund ceiling by \$5,000,000 for Child Protective Services to fund operations and services necessary to comply with the Family First Prevention Services Act.
- 4. Adds \$1,320,000 for Homeless Services to provide increased support for homeless services contracts.
- 5. Adds \$1,000,000 for In-Community Youth Programs to support youth mental health services.
- 6. Adds \$288,177 in general funds and \$255,500 in federal funds for General Support for Self-Sufficiency Services for increased costs to maintain and operate the new Benefits Eligibility Solution system.
- 7. Adds \$490,000 for Case Management for Self-Sufficiency to provide second-year funding for lease costs at the Pohulani processing center.

Department of Human Services Capital Improvements Budget

	Act 164/2023 FY 2024	Act 164/2023 FY 2025	FY 2024 Adjustments	FY 2025 Adjustments	Total FY 2024	Total FY 2025
Funding Sources:						
General Funds	5,895,000	5,800,000		-	5,895,000	5,800,000
General Obligation Bonds	17,850,000	5,000,000		54,311,000	17,850,000	59,311,000
Federal Funds		-		20,000,000	-	20,000,000
Total Requirements	23,745,000	10,800,000	-	74,311,000	23,745,000	85,111,000

Highlights: (general obligation bonds and FY 25 unless otherwise noted)

- 1. Adds \$20,000,000 in general obligation bond funds and \$20,000,000 in federal funds for Information Technology Modernization for the Comprehensive Child Welfare Information System, Statewide.
- 2. Adds \$22,000,000 for School Street, Development of Elderly Housing, Oʻahu
- 3. Adds \$10,000,000 for Hawai'i Public Housing Authority Lump Sum, Site and Building Improvements, Health and Safety Improvements, Statewide.
- 4. Adds \$1,628,000 for the Kawailoa Youth and Family Wellness Center Replace Emergency Generators and Other Improvements, O'ahu.
- 5. Adds \$683,000 for the Kawailoa Youth and Family Wellness Center Air Conditioning Systems Replacement and Related Improvements, Oʻahu.

DEPARTMENT OF LABOR AND INDUSTRIAL RELATIONS Department Summary

Mission Statement

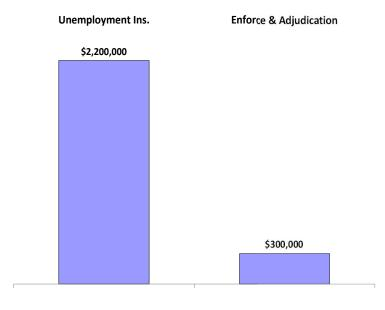
To increase the economic security, physical and economic well-being and productivity of workers and ensure the growth and development of industry.

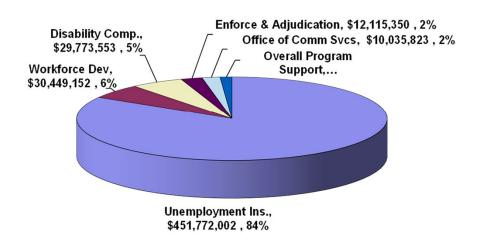
Department Goals

To promote access to employment and assess the needs and skills of the workforce; to alleviate the economic hardship of workers during periods of disability or temporary unemployment; to protect the employment rights of workers and assure a safe and healthy workplace; to develop, deliver and coordinate information to meet labor market supply and demand; and to promote the harmonious working relationship between business, labor, educators, and government agencies.

FY 2025 Supplemental Operating Budget Adjustments by Major Program

FY 2025 Supplemental Operating Budget





DEPARTMENT OF LABOR AND INDUSTRIAL RELATIONS **MAJOR FUNCTIONS**

- Administers federal and State programs designed to improve the economic security, occupational safety and health, working conditions, and productivity of workers, and maintain favorable labor-management relationships throughout the State.
- Administers comprehensive employment and training services to both job seekers and employers through a system of employment offices located statewide.
- Administers the State Unemployment Insurance program. Ensures that fair hearings before impartial appeals referees are provided to employers and claimants with respect to determinations made by the department regarding unemployment insurance benefits, disaster unemployment insurance, and other security decisions.

- Administers and enforces the State's occupational safety and health laws.
- Administers all activities pertinent to the management of the Workers' Compensation, Temporary Disability Insurance, and Prepaid Health Care laws and programs.
- Administers and enforces State labor laws dealing with wages and other compensation, hours, child labor, family leave, and related rules and regulations.

MAJOR PROGRAM AREAS

The Department of Labor and Industrial Relations has programs in the following major program areas:

Employment

LBR 111	Workforce Development	LBR 183	Disability Compensation Program
LBR 143	Hawaii Occupational Safety and Health	LBR 812	Labor and Industrial Relations Appeals Board
	Program	LBR 902	General Administration
LBR 152	Wage Standards Program	LBR 903	Office of Community Services
LBR 153	Hawaii Civil Rights Commission		
LBR 161	Hawaii Labor Relations Board		
LBR 171	Unemployment Insurance Program		

Department of the Labor and Industrial Relations Operating Budget

		Act 164/2023 FY 2024	Act 164/2023 FY 2025	FY 2024	FY 2025	Total FY 2024	Total FY 2025
Funding Sources: Positions	Perm	194.73	194.73	Adjustments	Adjustments	194.73	194.73
Funding Sources: Positions	Temp	14.96	14.96		-	14.96	14.96
General Funds					-		
General Funds	\$	67,138,283	26,686,049		-	67,138,283	26,686,049
	Perm	-	-		-	-	-
0	Temp	7 7 10 100	7.740.400		-	7 740 400	-
Special Funds	\$	7,743,402	7,743,402		300,000	7,743,402	8,043,402
	Perm	263.70	263.70		-	263.70	263.70
	Temp	38.00	38.00		-	38.00	38.00
Federal Funds	\$	38,067,000	38,067,000		2,400,000	38,067,000	40,467,000
	Perm	53.07	53.07		-	53.07	53.07
	Temp	6.54	6.54		-	6.54	6.54
Other Federal Funds	\$	6,636,941	6,636,941		(200,000)	6,636,941	6,436,941
	Perm	11.00	11.00		-	11.00	11.00
	Temp	5.00	5.00		-	5.00	5.00
Trust Funds	\$	415,615,992	365,550,515		-	415,615,992	365,550,515
	Perm	-	<u>-</u>		_	-	-
	Temp	_	_		_	-	-
Interdepartmental Transfers	\$	2,891,173	2,891,173		_	2,891,173	2,891,173
·	Perm	19.00	19.00		-	19.00	19.00
	Temp	_	_		_	_	_
Revolving Funds	\$	2,693,796	2,694,163		-	2,693,796	2,694,163
	Perm	541.50	541.50	-	-	541.50	541.50
	Temp	64.50	64.50	-	-	64.50	64.50
Total Requirements	\$ <u></u>	540,786,587	450,269,243	-	2,500,000	540,786,587	452,769,243

Highlights: (general funds and FY 25 unless otherwise noted)

^{1.} Adds \$2,200,000 for net increase in appropriation ceiling for federal and other federal funds to align with anticipated federal awards in Workforce Development and Unemployment Insurance programs.

^{2.} Adds \$300,000 to establish special fund appropriation ceiling in Wage Standards program for Labor Law Enforcement Special Fund.

Department of Labor and Industrial Relations Capital Improvements Budget

	Act 164/2023 FY 2024	Act 164/2023 FY 2025	FY 2024 Adjustments	FY 2025 Adjustments	Total FY 2024	Total FY 2025
Funding Sources: General Funds					-	-
General Obligation Bonds	20,000,000	-			20,000,000	-
Total Requirements	20,000,000	-	-	-	20,000,000	

Highlights: (general obligation bonds and FY 25 unless otherwise noted)

1. None

DEPARTMENT OF LAND AND NATURAL RESOURCES Department Summary

Mission Statement

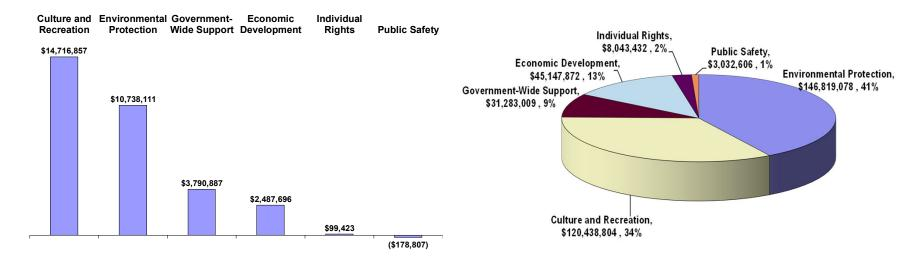
To enhance, protect, conserve, and manage Hawaii's unique and limited natural, cultural and historic resources held in public trust for current and future generations for the people of Hawaii nei, and its visitors, in partnership with others in the public and private sectors.

Department Goals

To seek, develop and implement cost-effective strategies for the long-term sustainable management, maintenance, protection and utilization of existing and potential, ocean, land, natural and cultural resources of the State of Hawaii in an integrated manner and in partnership with others from the public and private sectors. Additionally, prevent the establishment of invasive species detrimental to native habitats, while promoting responsible use, understanding, and respect for Hawaii's resources.

FY 2025 Supplemental Operating Budget Adjustments by Major Program

FY 2025 Supplemental Operating Budget



DEPARTMENT OF LAND AND NATURAL RESOURCES MAJOR FUNCTIONS

- Implements programs to conserve, protect, develop, and utilize the State's natural and cultural resources.
- Preserves and enhances native and indigenous fish and other aquatic species and their habitats for residents and visitors.
- Promotes the safe and responsible use of Hawaii's natural resources through firm, fair and effective law enforcement.
- Provides accurate, timely and permanent system of registering and recording land title and related documents and maps.

- Manages the conservation, protection, planning, and utilization of the State's water resources for social, economic, and environmental requirements.
- Provides safe and enjoyable recreation opportunities.
- Develops and maintains a comprehensive program of historic preservation to promote the use and conservation of historical and cultural sites.
- Collects and disseminates data relating to natural resources. Partners with public and private agencies to maximize funding leverage.

MAJOR PROGRAM AREAS

The Department of Land and Natural Resources has programs in the following major program areas:

Economic Dev	velopment	Culture and R	ecreation
LNR 141	Water and Land Development	LNR 801	Ocean-Based Recreation
LNR 172	Forestry-Resource Management and Development	LNR 802	Historic Preservation
		LNR 804	Forest and Outdoor Recreation
Environmenta	l Protection	LNR 806	Parks Administration and Operation
LNR 401	Ecosystem Protection, Restoration, and Fisheries		
	Management	Public Safety	
LNR 402	Native Resources and Fire Protection Program	LNR 810	Prevention of Natural Disasters
LNR 404	Water Resources		
LNR 405	Conservation and Resources Enforcement	Individual Rig	hts
LNR 407	Natural Area Reserves and Watershed	LNR 111	Conveyances and Recordings
	Management		
LNR 906	LNR-Natural and Physical Environment	Government \	Nide Support
LNR 907	Aha Moku Advisory Committee	LNR 101	Public Lands Management
LNR 908	Kaho'olawe Island Reserve Commission	LNR 102	Legacy Land Conservation Program
LNR 909	Mauna Kea Stewardship and Oversight Authority		_

Department of Land and Natural Resources Operating Budget

		Act 164/2023 FY 2024	Act 164/2023 FY 2025	FY 2024 Adjustments	FY 2025 Adjustments	Total FY 2024	Total FY 2025
Funding Sources: Positions	Perm	719.25	744.25	•	3.00	719.25	747.25
_	Temp	26.50	26.50		-	26.50	26.50
General Funds	\$	168,046,621	109,708,744		25,796,350	168,046,621	135,505,094
	Perm	285.00	285.00		-	285.00	285.00
	Temp	5.25	5.25		-	5.25	5.25
Special Funds	\$	117,995,590	117,036,997		8,333,776	117,995,590	125,370,773
	Perm	47.75	47.75		-	47.75	47.75
	Temp	1.75	1.75		-	1.75	1.75
Federal Funds	\$	16,928,516	15,871,485		1,098,759	16,928,516	16,970,244
	Perm	6.00	6.00		-	6.00	6.00
	Temp	8.50	8.50		-	8.50	8.50
Other Federal Funds	\$	48,762,982	7,939,485		60,096,930	48,762,982	68,036,415
	Perm	-	-		-	-	-
	Temp	-	-		-	-	-
Trust Funds	\$	305,954	305,954		-	305,954	305,954
	Perm	-	-		-	-	-
	Temp	7.00	7.00		-	7.00	7.00
Interdepartmental Transfers	\$	1,686,056	1,686,056		-	1,686,056	1,686,056
	Perm	3.00	3.00		-	3.00	3.00
	Temp	-	-		-	-	-
Revolving Funds	\$	1,039,082	945,466		-	1,039,082	945,466
	Perm	1,061.00	1,086.00	-	3.00	1,061.00	1,089.00
	Temp	49.00	49.00	-	-	49.00	49.00
Total Requirements	\$	354,764,801	253,494,187	-	95,325,815	354,764,801	348,820,002

Highlights: (general funds and FY 25 unless otherwise noted)

- 1. Adds \$7,425,000 for fire pre-suppression, response, and post-fire restoration activities.
- 2. Adds \$10,000,000 for fire and emergency response equipment.
- 3. Adds \$2,400,000 in special funds to increase the expenditure ceilings for the Sport Fish Special Fund and Ocean Stewardship Special Fund.
- 4. Adds \$500,000 for invasive ant research and control to be performed by the Hawaii Ant Lab.
- 5. Adds \$7,500,000 for forest and resource management improvements.
- 6. Adds \$2,000,000 in special funds for equipment and motor vehicles to support State Parks.
- 7. Adds 3.00 permanent positions and \$154,000 to support the Hawaii Climate Change Mitigation and Adaptation Commission.

Department of Land and Natural Resources Capital Improvements Budget

	Act 164/2023 FY 2024	Act 164/2023 FY 2025	FY 2024 Adjustments	FY 2025 Adjustments	Total FY 2024	Total FY 2025
Funding Sources:						
General Funds	26,135,000	13,650,000		-	26,135,000	13,650,000
Special Funds	2,000,000	2,000,000		500,000	2,000,000	2,500,000
General Obligation Bonds	45,860,000	4,000,000		32,425,000	45,860,000	36,425,000
GO Bonds Reimbursable	8,000,000	-		-	8,000,000	-
Federal Funds	501,000	601,000		-	501,000	601,000
Total Requirements	82,496,000	20,251,000	-	32,925,000	82,496,000	53,176,000

Highlights: (general obligation bonds and FY 25 unless otherwise noted)

- 1. Adds \$15,000,000 for renovations, repairs and maintenance, and improvements at State Parks, Statewide.
- 2. Adds \$2,360,000 for West Maui and Upcountry fire prevention, erosion control, and fire suppression dip tanks on Maui.
- 3. Adds \$700,000 for Shangri La Breakwater Removal, Oahu.
- 4. Adds \$6,100,000 for Demolition and Removal of Existing Improvements (Uncle Billy's), Hilo, Hawaii.
- 5. Adds \$8,000,000 for Kawaihae North Small Boat Harbor, Hawaii.

DEPARTMENT OF LAW ENFORCEMENT Department Summary

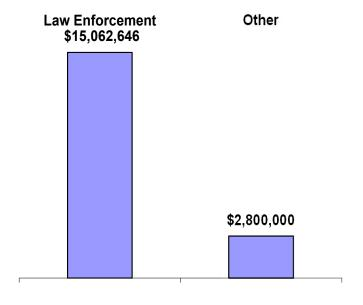
Mission Statement

To stand for safety with respect for all by engaging in just, transparent, unbiased and responsive Law Enforcement, to do so with the spirit of Aloha and dignity and in collaboration with the community; and maintain and build trust and respect as the guardian of constitutional and human rights.

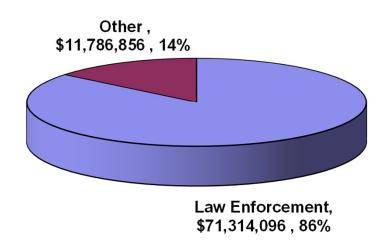
Department Goals

To protect the individual and property from injury and loss caused by criminal actions by providing and coordinating services, facilities, and legislation to preserve the peace; enforce specific laws, rules, and regulations to prevent and control crime; prevent and deter crimes; and serve the legal process.

FY 2025 Supplemental Operating Budget Adjustments by Major Program



FY 2025 Supplemental Operating Budget



DEPARTMENT OF LAW ENFORCEMENT MAJOR FUNCTIONS

- Centralizes the State law enforcement functions to enhance public safety, improve decision making, promote accountability, streamline communication, decrease costs, reduce duplication of efforts, and provide uniform training and standards.
- Enforces Hawaii's Uniform Controlled Substance Act and the investigation and apprehension of violators of prohibited acts under provisions of Chapter 329 and Part IV of Chapter 712, HRS, and Chapter 200 through 202, Hawaii Administrative Rules Title 23.
- Preserves public peace, prevents crime, and protects the rights of persons and property as the primary law enforcement entity under the provisions of Chapter 353C-2(1), Hawaii Revised Statutes.
- Conducts criminal investigations of all violations of the Hawaii Revised Statutes committed by employees of the department and/or against property of the department.
- Develops, oversees, coordinates, directs, implements, and leads a comprehensive and integrated Homeland Security program for the State of Hawaii, in partnership with organizational federal, State, county and private sector stakeholders.

- Administers, through subordinate staff offices, administrative systems, services and operations in and for the department pertaining to general program planning, programming and evaluation, program budgeting, capital improvements, fiscal accounting and auditing, payroll, procurement and contracting, human resources, information technology, Office of the Inspector General, special programs, and other relevant functions consistent with sound administrative practices and applicable Federal, State, and departmental laws, rules and regulations.
- Administers statewide law enforcement programs that protect the public as well as safeguard State property and facilities; and enforces laws, rules, and regulations to prevent and control crime.
- Develops, oversees, coordinates, directs, implements, and leads a comprehensive and integrated Homeland Security program for the State of Hawaii, in partnership with organizational federal, State, county and private sector stakeholders.

MAJOR PROGRAM AREAS

The Department of Law Enforcement has programs in the following major program areas:

Public Safety

Law Enforce	<u>ement</u>	<u>Other</u>	
LAW 502	Narcotics Enforcement Division	LAW 900	General Administration
LAW 503	Sheriff	LAW 901	Office of Homeland Security
LAW 504	Criminal Investigation Division		
LAW 505	Law Enforcement Training Division		

NOTE: Act 278, SLH 2022, established the Department of Law Enforcement, consolidated law enforcement services from various departments, and provided restructuring of the Department of Public Safety to the Department of Corrections and Rehabilitation.

This page is intentionally left blank

Department of Law Enforcement Operating Budget

		Act 164/2023 FY 2024	Act 164/2023 FY 2025	FY 2024 Adjustments	FY 2025 Adjustments	Total FY 2024	Total FY 2025
Funding Sources: Positions	Perm	415.00	415.00		-	415.00	415.00
_	Temp	8.50	8.50		-	8.50	8.50
General Funds	\$	72,977,198	41,499,479		4,500,250	72,977,198	45,999,729
	Perm	1.00	1.00		-	1.00	1.00
	Temp	-	-		-	-	-
Special Funds	\$	-	-		-	-	-
	Perm	3.00	3.00		1.00	3.00	4.00
	Temp	5.00	5.00		(1.00)	5.00	4.00
Federal Funds	\$	854,446	1,744,085		3,956,927	854,446	5,701,012
	Perm	-	-		-	-	-
	Temp	1.00	1.00		-	1.00	1.00
Other Federal Funds	\$	769,998	1,545,246		9,405,469	769,998	10,950,715
	Perm	102.00	102.00		-	102.00	102.00
	Temp	5.00	5.00		-	5.00	5.00
Interdepartmental Transfers	\$	12,720,283.00	19,445,428.00		-	12,720,283	19,445,428
	Perm	8.00	8.00		-	8.00	8.00
	Temp	-	-		-	-	-
Revolving Funds	\$	497,320	1,004,068		-	497,320	1,004,068
	Perm	529.00	529.00	-	1.00	529.00	530.00
	Temp	19.50	19.50	-	(1.00)	19.50	18.50
Total Requirements	\$	87,819,245	65,238,306	-	17,862,646	87,819,245	83,100,952

Highlights: (general funds and FY 25 unless otherwise noted)

^{1.} Adds \$13,362,396 to increase federal fund and other federal fund appropriation ceilings to reflect federal awards anticipated to be transferred from the Department of Defense.

^{2.} Adds \$1,500,000 for training equipment and supplies, including firearms and ammunitions.

^{3.} Adds \$200,250 for outergear protective equipment for Deputy Sheriffs.

^{4.} Adds \$200,000 to continue Illegal Firework Task Force.

^{5.} Adds \$2,600,000 for security guard services and security cameras monitoring at the State Capitol.

Department of Law Enforcement Capital Improvements Budget

	Act 164/2023 FY 2024	Act 164/2023 FY 2025	FY 2024 Adjustments	FY 2025 Adjustments	Total FY 2024	Total FY 2025
Funding Sources: General Funds					_	_
General Obligation Bonds		-			-	-
Total Requirements		-	-	-	-	

Highlights: (general obligation bonds and FY 25 unless otherwise noted)

1. None

OFFICE OF THE LIEUTENANT GOVERNOR Department Summary

Mission Statement

To enhance the efficiency and effectiveness of State programs by providing leadership and executive management and by developing policies and priorities to give program direction.


Department Goals

To provide effective leadership and executive management, and to protect the public's interest by ensuring that government processes are open.

FY 2025 Supplemental Operating Budget Adjustments by Major Program

FY 2025 Supplemental Operating Budget

No operating budget adjustments.



Office of the Lieutenant Governor, \$2,665,231, 100%

OFFICE OF THE LIEUTENANT GOVERNOR MAJOR FUNCTIONS

- Exercises the executive powers whenever the Governor is absent from the State or is unable to discharge the powers and duties of the office.
- Serves as the Secretary of State for intergovernmental relations.
- Performs duties and undertakes projects assigned by the Governor.

- Delegation of authority by the Governor under HRS 26-1(d) to lead the state's broadband expansion efforts and the initiative for universal access to preschool.
- HRS 574-5 Name Changes.
- HRS 26-1(a) Apostilles and sale of official publications.

MAJOR PROGRAM AREAS

The Office of the Lieutenant Governor has a program in the following major program area:

Government-Wide Support

LTG 100 Office of the Lieutenant Governor

Office of the Lieutenant Governor Operating Budget

		Act 164/2023 FY 2024	Act 164/2023 FY 2025	FY 2024 Adjustments	FY 2025 Adjustments	Total FY 2024	Total FY 2025
Funding Sources:	Positions Per	m 17.00	17.00			17.00	17.00
	Tem	ıp -	-			-	-
General Funds		\$ 2,319,967	2,365,231			2,319,967	2,365,231
	Per	m -	-			-	-
	Tem	ıp -	-			-	-
Special Funds		\$ 300,000	300,000			300,000	300,000
•	Per	m 17.00	17.00	-	-	17.00	17.00
	Tem	np -	-	-	-	-	-
Total Requirements		\$ 2,619,967	2,665,231	-	-	2,619,967	2,665,231

Highlights: (general funds and FY 25 unless otherwise noted)

^{1.} None.

Office of the Lieutenant Governor Capital Improvements Budget

	Act 164/2023 FY 2024	Act 164/2023 FY 2025	FY 2024 Adjustments	FY 2025 Adjustments	Total FY 2024	Total FY 2025
Funding Sources: General Funds General Obligation Bonds			-			- -
Total Requirements	_	-	-	-	-	-

Highlights: (general obligation bonds and FY 25 unless otherwise noted)

1. None.

DEPARTMENT OF PUBLIC SAFETY/CORRECTIONS AND REHABILITATION Department Summary

Mission Statement

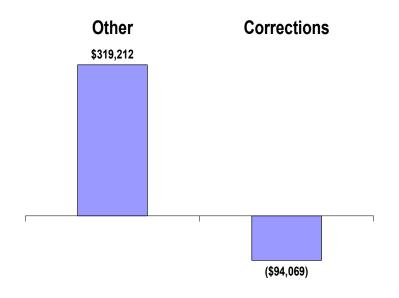
To uphold justice and public safety by providing correctional and law enforcement services to Hawaii's communities with professionalism, integrity and fairness.

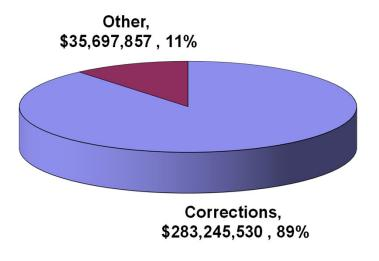
Department Goals

To protect the individual and property from injury and loss caused by criminal actions by providing and coordinating services, facilities, security, and legislation to preserve the peace; to prevent and deter crimes; to detect, apprehend, detain, and rehabilitate criminals; and, where appropriate, to compensate victims of crime.

FY 2025 Supplemental Operating Budget Adjustments by Major Program

FY 2025 Supplemental Operating Budget





DEPARTMENT OF PUBLIC SAFETY/CORRECTIONS AND REHABILITATION MAJOR FUNCTIONS

- Administer various public safety programs that are designed to prevent and deter criminal acts, and to incarcerate and rehabilitate criminal offenders.
- Administer the operations of eight correctional institutions throughout the State for the custody and care of offenders detained or committed by the courts to the department in safe, clean, and humane conditions of confinement.
- Provide a continuum of treatment programs and services to facilitate the reintegration of inmates into the community.
- Administer a correctional industries program which employs inmates in work programs that produce goods and services for government agencies and nonprofit organizations, and affords inmates job training and work experience to enhance their employment prospects when they return to the community.
- Determine minimum terms of imprisonment for convicted felons; grant release of felons from institutions under conditions of parole; and report on petitions for pardon referred by the Governor.

- Administer diversionary programs as well as alternatives to incarceration; conduct bail evaluations; and supervises offenders conditionally released by the courts.
- Administer statewide law enforcement programs that protect the public as well as safeguard State property and facilities; and enforces laws, rules, and regulations to prevent and control crime.
- Regulate the manufacture, distribution, sale, prescription, and dispensing of controlled substances in the State by issuing applications and permits to conduct transactions; and investigates and enforces laws, rules and regulations relative to controlled substances.
- Mitigate the suffering and losses of victims and survivors of certain crimes by providing them with compensation for crime related losses; and compensate private citizens (Good Samaritans) who suffer personal injury or property damage in the course of preventing a crime or apprehending a criminal.

MAJOR PROGRAM AREAS

The Department of Public Safety has programs in the following major program areas:

Public Safety

Corrections		Law Enforce	<u>ement</u>
PSD 402	Halawa Correctional Facility	PSD 502	Narcotics Enforcement
PSD 403	Kulani Correctional Facility	PSD 503	Sheriff
PSD 404	Waiawa Correctional Facility		
PSD 405	Hawaii Community Correctional Center	<u>Other</u>	
PSD 406	Maui Community Correctional Center	PSD 611	Adult Parole Determinations
PSD 407	Oahu Community Correctional Center	PSD 612	Adult Parole Supervision and Counseling
PSD 408	Kauai Community Correctional Center	PSD 613	Crime Victim Compensation Commission
PSD 409	Women's Community Correctional Center	PSD 900	General Administration
PSD 410	Intake Service Centers		
PSD 420	Corrections Program Services		
PSD 421	Health Care		
PSD 422	Hawaii Correctional Industries		
PSD 808	Non-State Facilities		

NOTE: Act 278, SLH 2022, established the Department of Law Enforcement, consolidated law enforcement services from various departments, and provided restructuring of the Department of Public Safety to the Department of Corrections and Rehabilitation. Effective January 1, 2024, the Narcotics Enforcement Division and Sheriff Division transfer to the new department.

This page is intentionally left blank

Department of Public Safety/Corrections and Rehabilitation Operating Budget

		Act 164/2023 FY 2024	Act 164/2023 FY 2025	FY 2024 Adjustments	FY 2025 Adjustments	Total FY 2024	Total FY 2025
Funding Sources: Positions	Perm	2,936.60	2,609.60		-	2,936.60	2,609.60
	Temp	-	-		-	-	-
General Funds	\$	302,597,771	303,134,846		434,864	302,597,771	303,569,710
	Perm	4.00	4.00		-	4.00	4.00
	Temp	-	-		-	-	-
Special Funds	\$	2,496,380	2,516,329		-	2,496,380	2,516,329
	Perm	-	-		-	-	-
	Temp	-	-		-	-	-
Federal Funds	\$	1,345,989	1,045,989		-	1,345,989	1,045,989
	Perm	-	-		-	-	-
	Temp	1.00	1.00		-	1.00	1.00
Other Federal Funds	\$	1,559,315	859,315		-	1,559,315	859,315
	Perm	-	-		-	-	-
	Temp	3.00	3.00		(3.00)	3.00	-
County Funds	\$	209,721	209,721		(209,721)	209,721	-
	Perm	-	-		-	-	-
	Temp	-	-		-	-	-
Trust Funds	\$	75,065	75,065		-	75,065	75,065
	Perm	80.00	-		-	80.00	-
	Temp	-	-		-	-	-
Interdepartmental Transfers	\$	5,581,581	-		-	5,581,581	-
	Perm	10.00	2.00		-	10.00	2.00
	Temp	42.00	42.00		-	42.00	42.00
Revolving Funds	\$	11,281,815	10,876,979		-	11,281,815	10,876,979
	Perm	3,030.60	2,615.60	-	-	3,030.60	2,615.60
	Temp	46.00	46.00	-	(3.00)	46.00	43.00
Total Requirements	\$ <u></u>	325,147,637	318,718,244	-	225,143	325,147,637	318,943,387

Highlights: (general funds and FY 25 unless otherwise noted)

^{1.} Adds \$434,864 for various utility shortfalls in Halawa Correctional Facility (HCF), O'ahu Community Correctional Center (OCCC) and Waiawa Correctional Facility (WCF).

^{2.} Trades-off \$3,730,000 in Federal Detention Center inmate housing costs from Non-State Facilities to HCF, Kulani Correctional Facility, WCF, Hawai'i Community Correctional Center, Maui Community Correctional Center, OCCC and Women's Community Correctional Center (WCCC) to cover worker's compensation costs.

^{3.} Trades-off 4.00 full-time equivalent (FTE) Adult Correction Officer (ACO) IV positions and \$319,212 from HCF, OCCC, WCF and WCCC to the Training and Staff Development Office under the General Administration Division.

^{4.} Abolishes 3.00 temporary FTE ACO III positions and \$209,721 in county funds appropriated for the community work lines for MCCC.

Department of Public Safety/Corrections and Rehabilitation Capital Improvements Budget

	Act 164/2023 FY 2024	Act 164/2023 FY 2025	FY 2024 Adjustments	FY 2025 Adjustments	Total FY 2024	Total FY 2025
Funding Sources:			-	-		
General Funds	18,000,000	10,500,000		-	18,000,000	10,500,000
GO Bonds Reimbursable	11,000,000	26,000,000		89,500,000	11,000,000	115,500,000
Total Requirements	29,000,000	36,500,000	-	89,500,000	29,000,000	126,000,000

Highlights: (general obligation bonds and FY 25 unless otherwise noted)

- 1. Adds \$20,000,000 for the Department of Public Safety (PSD)/Department of Corrections and Rehabilitation (DCR) New Kaua'i Community Correctional Center and Community Transitional Center, Kaua'i.
- 2. Adds \$18,000,000 for the Halawa Correctional Facility Perimeter Security Fence and Related Structural Repairs and Improvements, O'ahu.
- 3. Adds \$3,500,000 for the Maui Community Correctional Center Perimeter Security Fence and Related Repairs, Maui.
- 4. Adds \$3,000,000 for PSD/DCR New West Hawai'i Jail and Community Transitional Center, Hawai'i.
- 5. Changes the project description to include plans for the appropriated \$15,000,000 in general funds for FY 24 and \$7,500,000 in general funds for FY 25 for various lump sum capital improvement projects to provide facility repairs, upgrades, and improvements in compliance with Americans with Disabilities Act and building code standards.
- 6. Changes the expending agency of \$5,000,000 in FY 24 for Halawa Correctional Facility Consolidated Healthcare Unit Oʻahu from PSD to the Department of Accounting and General Services; and adds \$45,000,000 in FY 25 for the same project.
- 7. Trades off \$1,500,000 in FY 24 from Women's Community Correctional Center (WCCC) Laundry Expansion and Related Improvements, O'ahu to the WCCC Kitchen Expansion and Related Improvements, O'ahu.

DEPARTMENT OF TAXATION Department Summary

Mission Statement

To administer the tax laws of the State of Hawaii in a consistent, uniform and fair manner.

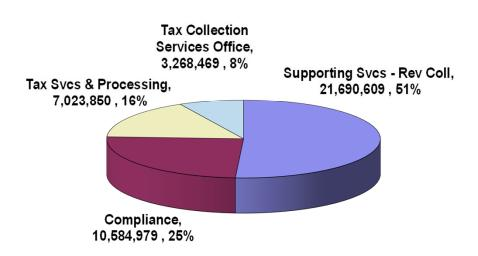
Department Goals

To provide complete customer service; to increase collection capabilities through efficient allocation of resources; to taxpayer filings, provide a more user-friendly interface with the public, and expedite delinquent referrals; to automate tax filings, billings and collections; to expand capacity for research and revenue analysis; and to permit more flexibility in accommodating tax law changes and initiatives to improve tax administration.

FY 2025 Supplemental Operating Budget Adjustments by Major Program

Tax Collection Services Office Compliance Supporting Svcs - Rev Coll 213,846.00 (14,215.00)

FY 2025 Supplemental Operating Budget



DEPARTMENT OF TAXATION MAJOR FUNCTIONS

- Administers and enforces the tax laws of Hawaii and the collection of taxes and other payments.
- Coordinates a centralized system for receiving and processing of all tax returns, payments, and documents.
- Provides complete customer service, assistance and information on all taxes administered by the department to customers who walk in, call-in, correspond or e-mail.
- Administers a comprehensive and uniform compliance program based on self-assessment and voluntary compliance.

- Conducts audits and investigations of all types of tax returns.
- Conducts and enforces collection of delinquent taxes by appropriate collection procedures.
- Plans, organizes, and coordinates a tax research and tax planning program.
- Provides administrative and research support to the Council on Revenues which prepares revenue estimates for the State on a quarterly basis.

MAJOR PROGRAM AREAS

The Department of Taxation has programs in the following major program area:

Government-Wide Support

TAX 100	Compliance
TAX 103	Tax Collection Services Office
TAX 105	Tax Services and Processing
TAX 107	Supporting Services – Revenue Collection

Department of Taxation Operating Budget

			Act 164/2023 FY 2024	Act 164/2023 FY 2025	FY 2024 Adjustments	FY 2025 Adjustments	Total FY 2024	Total FY 2025
Funding Sources:	Positions	Perm	412.00	415.00		(1.00)	412.00	414.00
_		Temp	86.00	86.00		1.00	86.00	87.00
General Funds		\$	41,389,717	38,401,456		538,831	41,389,717	38,940,287
		Perm	-	-		-	-	-
		Temp	13.00	13.00		-	13.00	13.00
Special Funds		\$	3,603,402	3,627,620		-	3,603,402	3,627,620
•		Perm	412.00	415.00	-	(1.00)	412.00	414.00
		Temp	99.00	99.00	-	1.00	99.00	100.00
Total Requirements		\$	44,993,119	42,029,076	-	538,831	44,993,119	42,567,907

Highlights: (general funds and FY 25 unless otherwise noted)

- 1. Adds \$101,970 in other current expenses (OCE) for the Oahu Office Audit Branch to continue subscriptions and memberships to programs and organizations and for travel.
- 2. Adds \$199,200 in OCE for the Collection Services Office for office supplies, Thomson Reuters Clear database access, travel, and postage.
- 3. Adds \$50,000 in OCE for the Tax Research and Planning Division to continue subscriptions to programs.
- 4. Adds \$99,000 in OCE for the Administrative Services Office for cost increases in armored security vehicle services and installation and annual service of security equipment.

Department of Taxation Capital Improvements Budget

	Act 164/2023 FY 2024	Act 164/2023 FY 2025	FY 2024 Adjustments	FY 2025 Adjustments	Total FY 2024	Total FY 2025
Funding Sources: General Funds General Obligation Bonds					- -	- -
Total Requirements	-	-	-	-	-	-

Highlights: (general obligation bonds and FY 25 unless otherwise noted)

1. None.

DEPARTMENT OF TRANSPORTATION Department Summary

Mission Statement

To provide a safe, efficient, accessible, and sustainable inter-modal transportation system that ensures the mobility of people, goods and services, and enhances and/or preserves economic prosperity and the quality of life.

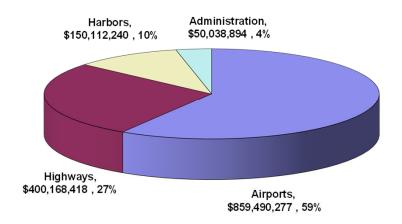
Department Goals

Achieve an integrated multi-modal transportation system through upgrades and expansions to assure mobility and accessibility to support and sustain cargo and passenger operations; ensure the safety and security of the air, land and water transportation systems; advance sustainable transportation system solutions that result in energy efficiency and savings; protect and enhance Hawaii's unique environment and improve the quality of life; support Hawaii's economic vitality; implement a statewide planning process that is comprehensive, cooperative and continuing; and improve the overall financial program through greater efficiency, development, management and oversight of revenue sources.

FY 2025 Supplemental Operating Budget Adjustments by Major Program

\$32,562,451 \$16,241,493 \$14,414,383

FY 2025 Supplemental Operating Budget



DEPARTMENT OF TRANSPORTATION MAJOR FUNCTIONS

- Carries out programs to improve, maintain, and operate transportation facilities of the State.
- Administers the operations of all State Airports to meet all federal and state regulations through equipping, planning, designing, and constructing both new and existing airports and facilities.
- Plans, designs, and supervises the construction and maintenance of the State Highway System.
 Alters, modifies, or revises such highway system as may be required.
- Administers and maintains the operations of the commercial harbors program of the State government by equipping, regulating, and protecting the State system of ports and related facilities. Plans, develops, acquires, and constructs new and expanding harbors and facilities as well as maintaining and reconstructing existing harbors and facilities.

- Provides for the determination of statewide transportation needs, the continuous survey and inventory of planned assets, and the creation of statewide, inter and multi modal transportation systems network plans.
- Encourages, fosters and assists in the development of aeronautical, water, and land transportation in the State; and provides for the protection and promotion of safety in aeronautics and water transportation.
- Plans, reviews, and implements a comprehensive uniform state highway safety program to comply with applicable federal and state laws.
- Administers driver's license and civil identification programs.
- Serves on the State Highway Safety Council which advises the governor on highway safety; serves on the Aloha Tower Development Corporation board to undertake the redevelopment of the Aloha Tower complex; and cooperates with the Medical Advisory Board which advises the examiner of drivers on medical criteria and vision standards for motor vehicle drivers.

MAJOR PROGRAM AREAS

The Department of Transportation has programs in the following major program areas:

Transportation Facilities and Services

<u>Airports</u>		<u>Harbors</u>	
TRN 102	Daniel K. Inouye International Airport	TRN 301	Honolulu Harbor
TRN 104	General Aviation	TRN 303	Kalaeloa Barbers Point Harbor
TRN 111	Hilo International Airport	TRN 311	Hilo Harbor
TRN 114	Ellison Onizuka Kona Int'l Airport at Keahole	TRN 313	Kawaihae Harbor
TRN 116	Waimea-Kohala Airport	TRN 331	Kahului Harbor
TRN 118	Upolu Airport	TRN 333	Hana Harbor
TRN 131	Kahului Airport	TRN 341	Kaunakakai Harbor
TRN 133	Hana Airport	TRN 351	Kaumalapau Harbor
TRN 135	Kapalua Airport	TRN 361	Nawiliwili Harbor
TRN 141	Molokai Airport	TRN 363	Port Allen Harbor
TRN 143	Kalaupapa Airport	TRN 395	Harbors Administration
TRN 151	Lanai Airport		
TRN 161	Lihue Airport	<u>Highways</u>	
TRN 163	Port Allen Airport	TRN 501	Oahu Highways
TRN 195	Airports Administration	TRN 511	Hawaii Highways
		TRN 531	Maui Highways
		TRN 561	Kauai Highways
		TRN 595	Highways Administration
		TRN 597	Highways Safety

Administration

TRN 695	Aloha Tower Development Corporation
TRN 995	General Administration

This page is intentionally left blank

Department of Transportation Operating Budget

		Act 164/2023 FY 2024	Act 164/2023 FY 2025	FY 2024 Adjustments	FY 2025 Adjustments	Total FY 2024	Total FY 2025
Funding Sources: P	ositions Perm	-	-		-	-	-
	Temp	-	-		-	-	-
General Funds	\$	3,600,000	-		5,000,000	3,600,000	5,000,000
	Perm	2,762.20	2,742.20		1.00	2,762.20	2,743.20
	Temp	34.00	34.00		(1.00)	34.00	33.00
Special Funds	\$	1,314,860,753	1,351,196,723		59,882,935	1,314,860,753	1,411,079,658
	Perm	7.00	7.00		· · · · -	7.00	7.00
	Temp	1.00	1.00		_	1.00	1.00
Federal Funds	\$	32,787,561	34,687,561		6,610,164	32,787,561	41,297,725
	Perm	0.80	0.80		- · · · · -	0.80	0.80
	Temp	-	-		_	-	-
Other Federal Funds		9,611,286	7,714,151		(6,024,772)	9,611,286	1,689,379
	Perm	, , , , <u>-</u>	· · · · -		-	, , , -	, , , , <u>-</u>
	Temp	_	_		_	_	_
Private Contributions		743,067	743,067		_	743,067	743,067
_	Perm	2.770.00	2,750.00	_	1.00	2,770.00	2.751.00
	Temp	35.00	35.00	_	(1.00)	35.00	34.00
Total Requirements	\$	1,361,602,667	1,394,341,502	-	65,468,327	1,361,602,667	1,459,809,829

Highlights: (special funds and FY 25 unless otherwise noted)

- 1. Airports Division- Adds \$13,200,000 for additional security equipment for Daniel K. Inouye International Airport at Honolulu, Kahului Airport, Hilo International Airport, Ellison Onizuka Kona International Airport at Keahole, and Lihue Airport.
- 2. Harbors Division- Adds \$6,659,493 for various other current expenses for Honolulu Harbor.
- 3. Highways Division- Adds \$5,000,000 in general funds for stored property and debris removal services.
- 4. Administration Divison- Adds \$2,250,000 for additional expenses for a special deputy attorney general to jointly represent the Department of Transportation and the State in the environmental court litigation concerning climate change (Navahine Lawsuit).
- 5. Trade off/transfer requests to realign the budget for various programs and necessary operating requirements.
- 6. Various budget adjustments to reflect anticipated federal and other federal fund awards.

Department of Transportation Capital Improvements Budget

	Act 164/2023 FY 2024	Act 164/2023 FY 2025	FY 2024 Adjustments	FY 2025 Adjustments	Total FY 2024	Total FY 2025
Funding Sources:						
Special Funds	20,335,000	13,456,000		13,603,000	20,335,000	27,059,000
Revenue Bond Funds	1,008,919,000	343,181,000		1,113,051,000	1,008,919,000	1,456,232,000
Federal Funds	347,428,000	185,634,000		879,156,000	347,428,000	1,064,790,000
Private Contributions	20,000	28,000		-	20,000	28,000
Other Funds	65,231,000	157,000		31,706,000	65,231,000	31,863,000
Total Requirements	1,441,933,000	542,456,000	-	2,037,516,000	1,441,933,000	2,579,972,000

Highlights: (revenue bonds and FY 25 unless otherwise noted)

- 1. Airports Division- Adds \$621,924,000 (\$500,224,000 in revenue bonds and \$121,700,000 in federal funds) for Daniel K. Inouye International Airport, Airport Improvements, Oahu.
- 2. Airports Division- Adds \$270,435,000 (\$103,751,000 in revenue bonds and \$166,684,000 in federal funds) for Airfield Improvements, Statewide.
- 3. Harbors Division- Adds \$44,000,000 in revenue bonds for Honolulu Harbor Improvements, Oahu.
- 4. Harbors Division- Adds \$26,000,000 in revenue bonds for Hilo Harbor Improvements, Hawaii.
- 5. Highways Division- Adds \$294,300,000 (\$9,000,000 in special funds, \$63,700,000 in revenue bonds, and \$221,600,000 in federal funds) for Highway System Preservation Improvements, Statewide.
- 6. Highways Division- Adds \$139,774,000 (\$42,586,000 in revenue bonds and \$97,188,000 in federal funds) for Highway Traffic Operational Improvements, Statewide.

UNIVERSITY OF HAWAII Department Summary

Mission Statement

With a focus on creating a healthy and thriving future for all, the University of Hawai'i provides broad educational opportunity as the higher education destination of choice in the Pacific that nurtures the personal success, leadership capacity and positive engagement of every resident of Hawai'i. It achieves global impact by enriching the fundamental knowledge of humankind through engagement in world-class research, scholarship and service that promotes the welfare and sustainability of Hawai'i's people and environment. Woven through all it does is an appreciation of and commitment to indigenous Hawaiian people, culture, values, and wisdom.

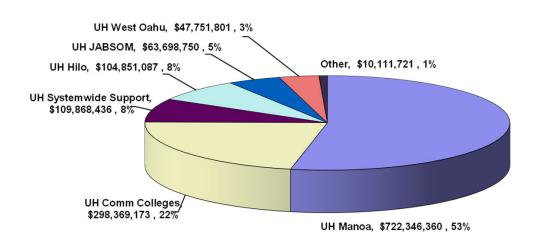
Department Goals

The four main imperatives for the University are: fulfill kuleana to Native Hawaiians and Hawaii; develop successful students for a better future; meet Hawaiis workforce needs of today and tomorrow; and diversify Hawaiis economy through UH innovation and research.

FY 2025 Supplemental Operating Budget Adjustments by Major Program

UH Manoa Support Colleges UH Hilo UH JABSOM UH West Oahu \$10,567,871 \$6,482,626 \$4,057,924 \$4,007,627 \$2,725,000 \$1,986,756

FY 2025 Supplemental Operating Budget



UNIVERSITY OF HAWAII MAJOR FUNCTIONS

- Provides instruction, research, and public service in the fields of the liberal arts and sciences, agriculture, professional education, medicine, law, health sciences, business administration, engineering sciences and such other branches of higher learning as the Board of Regents prescribes.
- Administers and operates a system of community colleges; coordinates academic programs which include college transfer, general education, vocational, technical, semi-professional, and continuing education programs; coordinates community service programs with the various campuses, community agencies and groups; and coordinates student-related programs & services.
- Operates a summer session which gives variety and flexibility to the instructional programs of the University; provides college-level instruction to

- students who wish to obtain it during the summer; accommodates teaching institutes, workshops, and special courses with schedules of varying lengths; sponsors lecture series and other cultural events during the summer and supervises overseas study tours offered for credit.
- Provides key personnel in the government policymaking process with timely research, analyses and data concerning governmental and related problems to enable them to make informed decisions among alternative courses of action.
- Participates in intercollegiate athletics programs for men and women; contributes toward the availability of non-academic cultural, social, recreational, and intellectual programs made available to the students, faculty, and community at large; and provides a limited intercollegiate program for a variety of minor sports.

MAJOR PROGRAM AREAS

The University of Hawaii has programs in the following major program areas:

Formal Education		Culture and Recreation		
UOH 100	University of Hawaiʻi, Manoa	UOH 881	Aquaria	
UOH 110	University of Hawaiʻi, John A. Burns School			
	of Medicine			
UOH 115	University of Hawai'i Cancer Center			
UOH 210	University of Hawaiʻi, Hilo			
UOH 220	Small Business Development			
UOH 700	University of Hawaiʻi, West Oahu			
UOH 800	University of Hawaiʻi, Community Colleges			
UOH 900	University of Hawaiʻi, Systemwide Support			

University of Hawaii Operating Budget

		Act 164/2023 FY 2024	Act 164/2023 FY 2025	FY 2024 Adjustments	FY 2025 Adjustments	Total FY 2024	Total FY 2025
Funding Sources:	Positions Perm	6,171.42	6,171.42		30.50	6,171.42	6,201.92
	Temp	112.25	112.25		-	112.25	112.25
General Funds	\$	614,065,558	617,147,992		28,619,784	614,065,558	645,767,776
	Perm	468.25	468.25		4.00	468.25	472.25
	Temp	2.00	2.00		-	2.00	2.00
Special Funds	\$	560,078,231	561,897,115		1,208,020	560,078,231	563,105,135
	Perm	81.56	81.56		-	81.56	81.56
	Temp	4.00	4.00		-	4.00	4.00
Federal Funds	\$	13,642,735	13,642,735		-	13,642,735	13,642,735
	Perm	79.00	79.00		-	79.00	79.00
	Temp	-	-		-	-	-
Revolving Funds	\$	134,348,090	134,481,682		-	134,348,090	134,481,682
· ·	Perm				-	- · · · -	· · · · · -
	Temp				-	-	-
Other Funds	\$				-	-	-
	Perm	6,800.23	6,800.23	-	34.50	6,800.23	6,834.73
	Temp	118.25	118.25	_	-	118.25	118.25
Total Requirements	\$ 	1,322,134,614	1,327,169,524	-	29,827,804	1,322,134,614	1,356,997,328

Highlights: (general funds and FY 25 unless otherwise noted)

- 1. Adds \$17,526,848 to restore funding reductions from Act 88, SLH 2021.
- 2. Adds \$3,600,000 for athletic subsidies.
- 3. Adds 5.00 permanent positions and \$506,555 to increase the amount of Extension Agents at the College of Tropical Agriculture and Human Resources
- 4. Adds 4.00 permanent positions and \$1,208,020 in special funds to comply with campus safety training as established in Act 76, SLH 2023.
- 5. Adds \$3,700,000 to continue the Hawaii Promise Scholarship program for the Community Colleges.
- 6. Adds 9.50 permanent positions and \$1,390,853 for a University of Hawaii at Manoa and University of Hawaii West Oahu collaboration to increase nursing
- 7. Adds 4.00 permanent positions and \$925,000 to expand neighbor island health access and to extend medical professional pathways.
- 8. Adds 3.00 permanent positions and \$210,000 to expand Counseling Psychology program at the University of Hawaii at Hilo.
- 9. Adds 6.00 permanent positions and \$510,000 to increase mental health services across all campuses.
- 10. Adds 3.00 permanent positions and \$250,528 to continue the educational program for incarcerated students at Windward Community College.

University of Hawaii Capital Improvements Budget

	Act 164/2023 FY 2024	Act 164/2023 FY 2025	FY 2024 Adjustments	FY 2025 Adjustments	Total FY 2024	Total FY 2025
Funding Sources:						
General Funds	91,500,000	101,200,000		(101,200,000)	91,500,000	-
Special Funds	-	-		-	-	-
General Obligation Bonds	110,875,000	81,317,000		167,750,000	110,875,000	249,067,000
Total Requirements	202,375,000	182,517,000	-	66,550,000	202,375,000	249,067,000

Highlights: (general obligation bonds and FY 25 unless otherwise noted)

- 1. Adds \$9,000,000 for Waikiki Aquarium Upgrades, Oahu.
- 2. Adds \$20,000,000 for System, Renew, Improve, and Modernize, Statewide.
- 3. Adds \$3,000,000 for Coconut Island, Sewer Line Replacement/Upgrades, Oahu.
- 4. Adds \$7,300,000 for Hilo, Renew, Improve, and Modernize, Hawaii.
- 5. Adds \$8,000,000 for UHM, Holmes Hall, Oahu.
- 6. Adds \$5,000,000 for UH, West Oahu, Renew, Improve, and Modernize, Oahu.
- 7. Adds \$5,000,000 for UHM, Mini Master Plan Phase 3, Kuykendall Hall, Oahu.
- 8. Adds \$3,000,000 for UHM, Waikiki Aquarium Seawall Repair, Oahu.
- 9. Adds \$6,250,000 for JABSOM Kakaako Buildings Roof Replacement, Oahu.
- 10. Adds a total of \$101,200,000 to convert the means of financing for various projects with general fund appropriations in FY 25 to general obligation bond funds.

This page is intentionally left blank



Historical Information

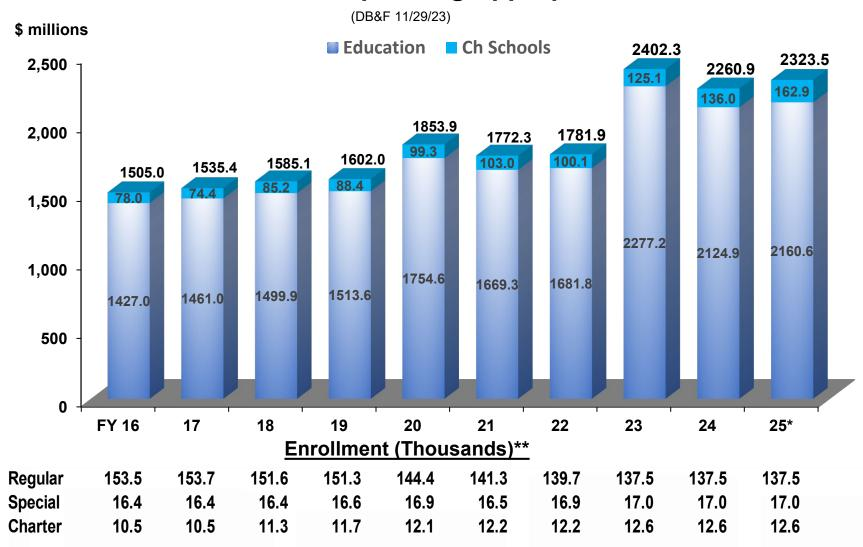
General Fund Revenues, Expenditures and Fund Balance (in \$ millions)

Fiscal <u>Year</u>	Revenues	<u>Expenditures</u>	Revenues Over Exp.	Fund <u>Balance</u>	
2015	6,576.7	6,413.4	163.3	828.1	(1), (2)
2016	7,081.9	6,882.2	199.7	1,027.8	(1), (2)
2017	7,351.6	7,485.6	(134.0)	893.8	(1)
2018	7,660.4	7,803.9	(143.5)	750.3	(1)
2019	7,916.6	7,914.8	1.8	752.1	(1)
2020	8,285.1	8,034.5	250.6	1,002.7	(1), (3)
2021	9,003.0	8,755.8	247.2	1,249.9	(1), (2), (3)
2022	10,211.5	8,842.4	1,369.1	2,619.0	(1), (2), (3)
2023	10,192.2	10,632.3	(440.1)	2,178.9	(1), (3)

Notes:

- (1) Fiscal year in which the fund balance exceeded 5% of revenues
- (2) Fiscal year in which revenues exceeded the preceding fiscal year's revenues by 5%
- (3) Due to timing issues and accounting system limitations, certain transactions authorized for a fiscal year were recorded in the following fiscal year by the Department of Accounting and General Services. However, for the purposes of calculating the general fund balances appropriations are reflected in the fiscal year for which the appropriation was authorized.

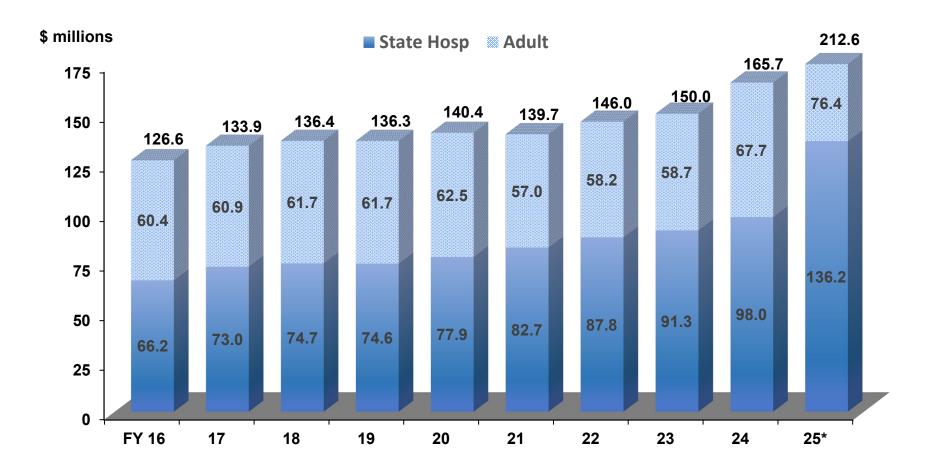
Department of Education Instruction General Fund Operating Appropriations



^{*}FY 25 reflects the Executive Supplemental Budget request

^{**}FY 25 reflects projected enrollment

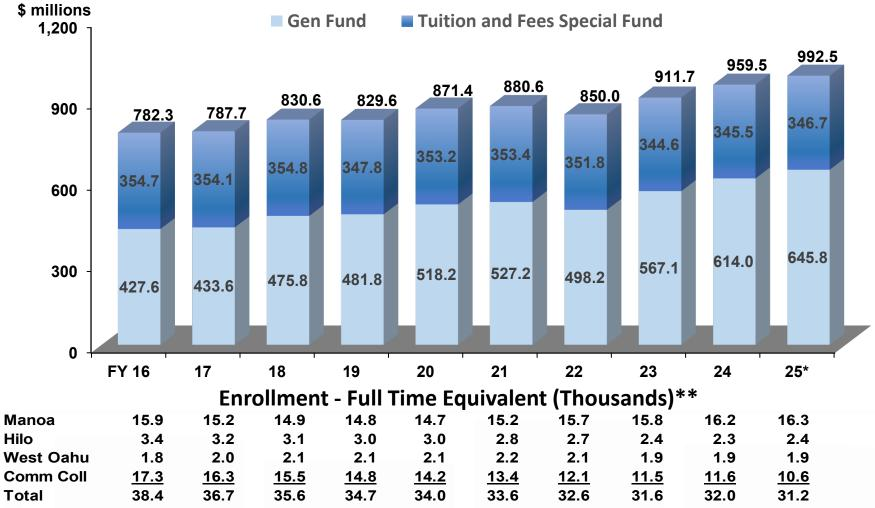
Adult Mental Health General Fund Appropriations



^{*}FY 25 reflects the Executive Supplemental Budget request

University of Hawaii Operating Appropriations Net of Fringe & Debt Svc

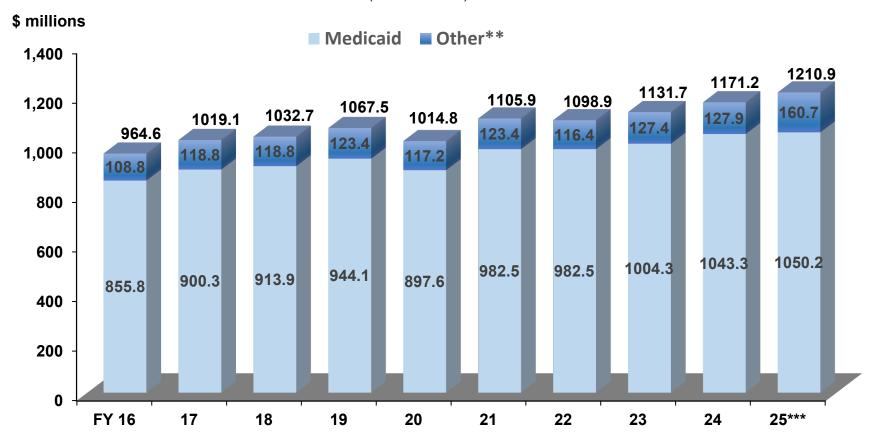




^{*} FY 25 reflects the Executive Supplemental Budget request

^{**}FY 25 reflects projected enrollment

Medicaid and Welfare Payments General Fund Operating Appropriations*

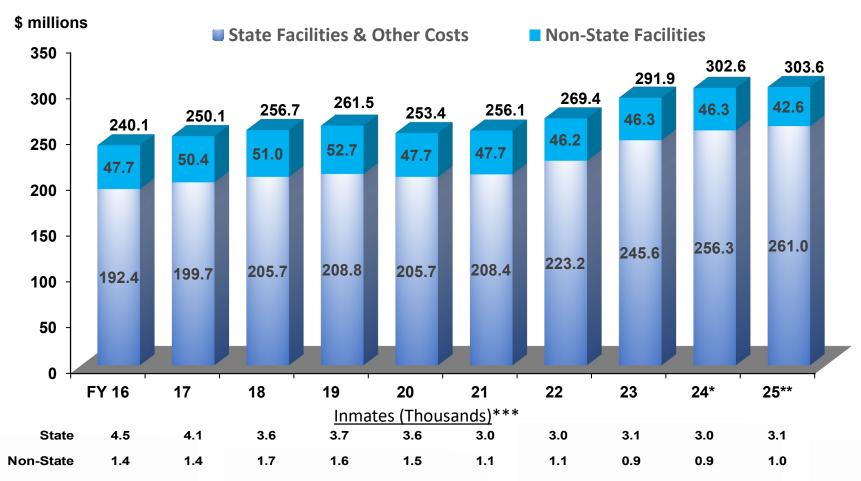


^{*}Excludes Housing

^{**}Includes TANF; TAONF; Child Care; General Assistance; Aged, Blind, and Disabled; and Foster Care

^{***}FY 25 reflects the Executive Supplemental Budget request

Department of Public Safety/Corrections and Rehabilitation General Fund Operating Appropriations

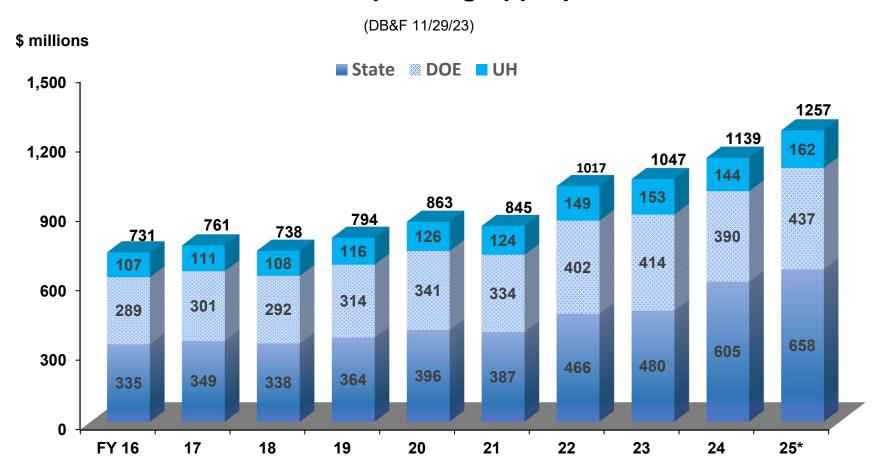


^{*}FY 24 reflects transfer from the Department of Public Safety to the Department of Law Enforcement (effective 1/1/2024).

^{**}FY 25 reflects the Executive Supplemental Budget requests for the Department of Public Safety/Corrections and Rehabilitation and full year transfer to Department of Law Enforcement.

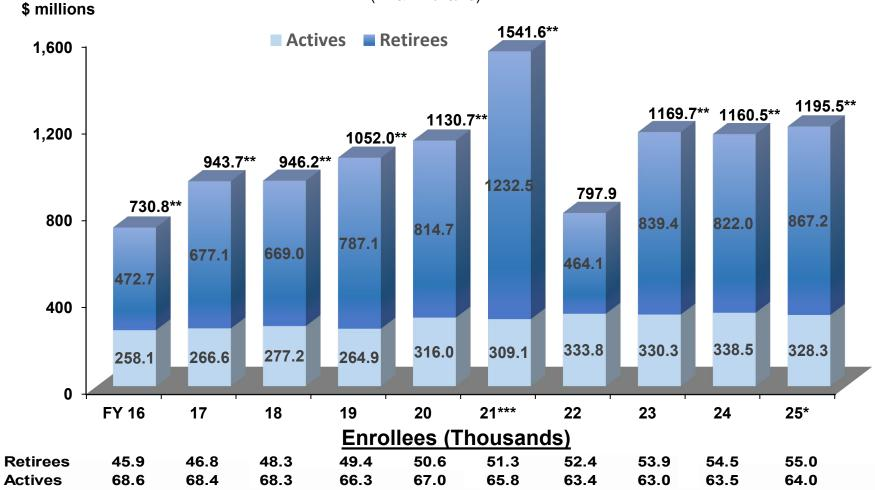
^{***}FY 23 reflects head counts as of June 30, 2023; FY 24 reflects head counts as of October 31, 2023; and FY 25 reflects projected assigned counts.

Debt Service and Certificates of Participation General Fund Operating Appropriations



*FY 25 reflects the Executive Supplemental Budget request

State Employee and Retiree Health Benefits General Fund Appropriations

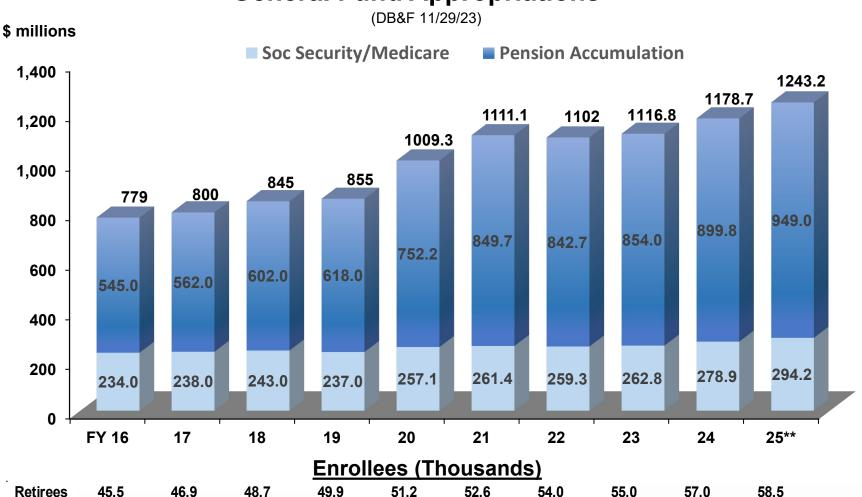


^{*}FY 25 reflects the Executive Supplemental Budget request

^{**}Includes Other Post-Employment Benefits Pre-funding

^{***}Act 6, SPSLH 2021, appropriated \$390,000,000 in FY 21 for Other Post-Employment Benefits Pre-funding.

Public Employees' Retirement System General Fund Appropriations*



67.3

67.3

Actives

66.3

66.4

65.6

64.2

64.2

66.0

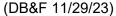
66.0

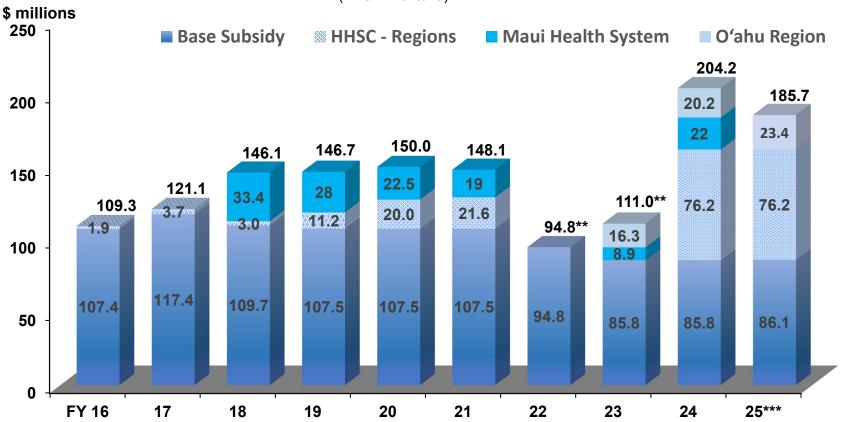
66.7

^{*}Excludes Maui Health System from FY 18.

^{**}FY 25 reflects the Executive Supplemental Budget request

Hawaii Health Systems Corporation and Maui Health System General Fund Operating Appropriations*





^{*}Includes emergency and specific appropriations, and Maui Health System from FY 18

^{**}FY 22 and FY 23 reflect reduced general fund operating appropriations due to use of ARPA funds

^{***}FY 25 reflects the Executive Supplemental Budget request, which identifies specific funding for Oʻahu Region (Leahi Hospital and Maluhia).