Presentation to the State of Hawaii Senate and House Committees on Housing

Strategies for Increasing Hawaii's Affordable Housing Stock

April 18, 2023

STRICTLY PRIVATE AND CONFIDENTIAL





Disclaimer

RBC Capital Markets, LLC (RBCCM) is providing the information contained in this presentation for discussion purposes only and not in connection with RBCCM serving as underwriter, investment banker, municipal advisor, financial advisor or fiduciary to a financial transaction participant or any other person or entity. RBCCM will not have any duties or liability to any person or entity in connection with the information being provided herein. The information provided is not intended to be and should not be construed as "advice" within the meaning of Section 15B of the Securities Exchange Act of 1934. The recipient should consult with its own legal, accounting, tax, financial and other advisors, as applicable, to the extent it deems appropriate.

The information contained in this presentation has been compiled from sources believed to be reliable, but no representation or warranty, express or implied, is made by the RBCCM, its affiliates or any other person as to its accuracy, completeness or correctness. The information and any analyses in these materials reflect prevailing conditions and RBCCM's views as of this date, all of which are subject to change. The printed presentation is incomplete without reference to the oral presentation or other written materials that supplement it.

The material contained herein is not a product of any research department of the RBCCM or any of its affiliates. Nothing herein constitutes a recommendation of any security regarding any issuer, nor is it intended to provide information sufficient to make an investment decision.

IRS Circular 230 Disclosure: RBCCM and its affiliates do not provide tax advice and nothing contained herein should be construed as tax advice. Any discussion of U.S. tax matters contained herein (including any attachments) (i) was not intended or written to be used, and cannot be used, by you for the purpose of avoiding tax penalties; and (ii) was written in connection with the promotion or marketing of the matters addressed herein. Accordingly, you should seek advice based upon your particular circumstances from an independent tax advisor.

This presentation is proprietary to RBCCM and may not be disclosed, reproduced, distributed or used for any other purpose without RBCCM's express written consent. To the fullest extent permitted by law, RBCCM, any of its affiliates, or any other person, accepts no liability whatsoever for any direct or consequential loss arising from any use of this communication or the information contained herein.

Royal Bank of Canada Performance, Global Size & Strength

RBC's Reported Net Income Demonstrates the Strength of Our Diversified Business Model

7th

The 8th largest bank globally

by market capitalization

Aa1, AA- & AA

Long-term ratings from Moody's,

S&P & Fitch, respectively⁽³⁾

29

Countries

of operation

Statistical Overview⁽¹⁾

Year Founded	1864
Number of Employees	87,000+
Countries of Operation	29
Number of Customers Worldwide	17+ million
Market Capitalization (NYSE; "RY") ⁽²⁾	\$128.54 billion
No. American Ranking by Market Cap ⁽²⁾	5 th
Global Ranking by Market Cap ⁽²⁾	7 th
Total Assets	Over \$1.6 trillion
Total Revenue	\$40.7 billion
Net Income	\$13.0 billion
Tier 1 Capital Ratio	13.7%
Return on Equity	18.6%
Long-Term Debt Ratings (M/S/F/D) ⁽³⁾	Aa1 / AA- / AA / AA
Short-Term Debt Ratings (M/S/F/D) ⁽³⁾	P-1 / A-1+ / F1+ / R-1 (high)



Employees by Geographic Region

	Canada	U.S.	U.K. & Europe	Caribbean	Asia	Australia
RBC	58,734	12,549	4,928	3,583	1,606	309
RBCCM	3,011	2,848	1,146	31	167	113

Recent Awards & Recognitions



TOP 100 COMPANY 2021 Diversity and Inclusion Index

#2 Globally #1 among Financial Institutions



5th Year



11th Year in a row

As of October 31, 2022 (2)

(3) As of August 2022

More than 17 million clients served around the globe

 5^{th}

The 5th largest bank in North

America by market capitalization⁽²⁾

\$1.65 trillion

Total Assets

17 million

(1) As of, or for the fiscal year ended, October 31, 2021, unless otherwise noted



Global Footprint

Top-Ranked Bookrunning Lead Manager in the Municipal Markets

2022 Muni Negotiated Lead	Manager Rankings	;		
Underwriting Firm	Par Amount (US\$ mil)	Rank	Mkt. Share (%)	Number of Issues
J.P. Morgan	29,428.4	1	10.5	117
BofA	28,183.4	2	10.1	143
RBC Capital Markets	22,932.0	3	8.2	291
Citi	20,592.7	4	7.4	84
Morgan Stanley	19,340.5	5	6.9	94
Goldman Sachs	16,334.4	6	5.8	64
Stifel	15,813.4	7	5.7	642
Wells Fargo	15,207.8	8	5.4	110
Barclays	13,619.7	9	4.9	65
Jefferies	12,159.0	10	4.4	60
Industry Total	282,118.7	-	100.0	3,995

2021 Muni Negotiated Lead	Manager Rankings	5		
	Par Amount		Mkt. Share	Number of
Underwriting Firm	(US\$ mil)	Rank	(%)	Issues
BofA	44,152.1	1	12.4	233
Citi	36,813.6	2	10.4	176
RBC Capital Markets	26,871.0	3	7.6	501
Goldman Sachs	25,002.8	4	7.0	93
Stifel	22,962.6	5	6.5	871
J.P. Morgan	22,621.1	6	6.4	156
Morgan Stanley	22,254.9	7	6.3	127
Jefferies	19,593.1	8	5.5	93
Piper Sandler	15,814.6	9	4.5	645
Raymond James	15,315.8	10	4.3	385
Industry Total	358,054.7	-	100.0	6,399
Source: Bloomberg 1/1/2021	- 12/31/2021			

Negotiated: True Economics to Book Runner

Source: Bloomberg 1/1/2022 - 12/31/2022

Negotiated: True Economics to Book Runner

Select Recent RBC Senior Managed Negotiated Transactions

M		TURNING REAL	OKLAHOMA Development Finance Authority	OKLAHOMA Development Finance Authority	TRANSITIONAL FINANCE AUTHORITY	<i>mefa</i> °	Black Bell Energy	
\$392,000,000	\$523,800,000	\$112,385,000	\$696,920,000	\$761,654,000	\$492,295,000	\$393,600,000	\$520,725,000	\$1,050,000,000
Washington Metropolitan Area Transit Authority	City of Chicago	New Jersey Turnpike Authority	Oklahoma Development Finance Authority	Oklahoma Development Finance Authority	New York City Transitional Finance Authority	Massachusetts Educational Financing Authority	The Black Belt Energy Gas District	California Health Facilities Financing Authority
Dedicated Revenue Bonds	General Obligation Bonds	Turnpike Revenue Bonds	Utility Ratepayer Backed Bonds (Public Service Company of Oklahoma)	Utility Ratepayer Backed Bonds (Oklahoma Gas & Electric)	Building Aid Revenue Bonds	Education Loan Revenue Bonds	Gas Supply Revenue Bonds	Senior Revenue Bonds
Senior Manager February 2023*	Bookrunning Joint Senior Manager December 2022	Senior Manager November 2022	Senior Manager August 2022	Senior Manager July 2022	Senior Manager July 2022	Senior Manager June 2022	Sole Manager May 2022	Joint Senior Manager March 2022
NEW YORK STATE OF OPPORTUNITY.	SAN DIRGO COMMENTIY COLLEGE DISTRICT	DART			TRANSITIONAL FINANCE AUTHORITY		LA Los Angeles Department of Water & Power	NORTH TEXAS TOLLWAY AUTHORITY
\$2,422,335,000	\$523,210,000	\$576,355,000	\$275,000,000	\$299,305,000	\$950,000,000	\$274,375,000	\$438,420,000	\$402,110,000
Dormitory Authority of the State of New York	San Diego Community College District	Dallas Area Rapid Transit	Pennsylvania Turnpike	Dallas / Fort Worth International Airport	New York City Transitional Finance Authority	City of San Antonio	Los Angeles Department of Water & Power	North Texas Tollway Authority
Personal Income Tax Revenue Bonds	General Obligation Bonds (Taxable)	Senior Lien Sales Tax Revenue Taxable Bonds	Senior Toll Revenue Bonds	Joint Revenue Refunding Bonds	Future Tax Secured Subordinate Bonds	Water System Junior Lien Revenue & Refunding Bonds	Power System Revenue Bonds	System Revenue Refunding Bonds, First Tier Taxable Bonds
Joint Senior Manager March 2022	Senior Manager December 2021	Senior Manager November 2021	Senior Manager November 2021	Senior Manager October 2021	Senior Manager September 2021	Senior Manager June 2021	Senior Manager June 2021	Senior Manager May 2021

RBCCM Select Hawaii Financing Experience



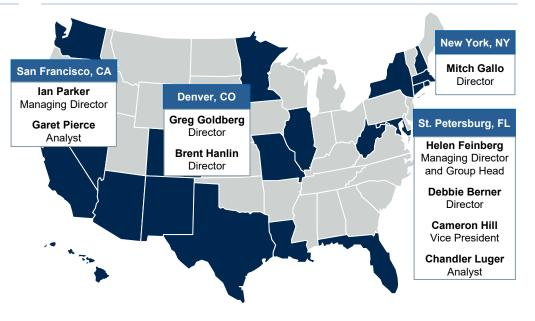
RBCCM – Housing Practice

RBC [©] Capital

Our Municipal Housing Group's Leadership Housing Continues in 2023

RBC Housing Statistics

- RBC CM has been the #1 or #2 ranked municipal housing bond underwriter since 2016*
 *Source: Bloomberg
- RBC CM has one of the largest, most experienced municipal housing groups in the country
 - ✓ 19 full time housing bankers in 7 offices
 - ✓ 100+ personnel in RBC Community Investments
- RBC CM is a full-service firm with underwriting, balance sheet, derivatives, & RBC Community Investments (Tax Credit Equity)



National Multifamily Housing Investment Banking Team

Combined Single and Multi-Family Lead Manager League Table Negotiated: True Economics to Book Runner January 1, 2022 - December 31, 2022

Firm	Par Amount (US\$ mil)	Rank	Mkt. Share (%)	Number of Issues
RBC Capital Markets	\$4,311.4	1	18.9	68
Citi	2,719.0	2	11.9	16
Barclays	2,283.3	3	10.0	20
Stifel	2,222.0	4	9.7	101
BofA Securities	1,974.9	5	8.6	24
JP Morgan	1,806.9	6	7.9	20
Morgan Stanley	1,774.8	7	7.8	12
Jefferies	1,550.3	8	6.8	22
Wells Fargo	1,074.9	9	4.7	22
Raymond James & Associates	898.5	10	3.9	21
Тор 10	20,615.9	-	90.3	326
Other Managers	1,749.9		9.7	82
Total	\$22,365.8	-	100.0	408

Source: Bloomberg

Combined Single and Multi-Family Lead Manager League Table Negotiated: True Economics to Book Runner January 1, 2021 - December 31, 2021

Firm	Par Amount (US\$ mil)	Rank	Mkt. Share (%)	Number of Issues
Citi	\$5,353.5	1	16.3	39
RBC Capital Markets	4,202.8	2	12.8	90
Jefferies	4,092.0	3	12.4	48
Stifel	2,796.0	4	8.5	121
Goldman Sachs	2,655.4	5	8.1	13
JP Morgan	2,533.0	6	7.7	29
BofA Securities	2,507.7	7	7.6	39
Wells Fargo	1,947.6	8	5.9	41
Morgan Stanley	1,638.0	9	5.0	25
Barclays	1,554.0	10	4.7	29
Тор 10	29,279.9	-	89.0	474
Other Managers	3,626.8		11.0	122
Total	\$32,906.6		100.0	596

Source: Bloomberg

RBCCM Maintains a Dedicated Multifamily Platform

A wide breadth of experience with nearly all municipal executions for affordable housing developers and issuers

Public Housing Executions

- · Bond distribution on a rated or nonrated basis
- Taxable public underwritings for 9% Low-Income Housing Tax Credit deals
- Cap Fund financings for PHA of Seattle, Denver, Charlotte
- Rental Assistance Demonstration conversions
- · Acquisition financings for Low-Income Housing Tax Credit properties

Public Offerings

- Over 233 placements totaling approximately \$4.9 billion in par value since 2013*
- FNMA MBS as Tax-Exempt Bond Collateral
- Short Term Escrow Bonds (used with FHA, FNMA, and Freddie Mac taxable loans)

Private Placements

- Over 169 placements totaling approximately \$3.1 billion in par value since 2013*
- Developer driven transactions
- · Facilitated many Freddie Mac Tax-Exempt Loan transactions
- Served as placement agent for issues placed with local banks and CRA driven investors
- · Relationships with several institutional and bank investors

Community Investments Group

- Over \$12B in equity raised through 124 active funds
- Approximately \$1 billion of average annual investment over trailing four years
- Over \$48 million of investment in 2 HI affordable properties, comprising 367 units (as of 12/31/22)
 *Source: Internal RBC Tracking

Greg Goldberg

Director Multifamily Housing Investment Banking

- Based in Denver
- Leads multifamily coverage of Western states
- Experienced with all multifamily structures
- 25 years in investment banking
 - 23 in housing
- 3 years at RBC



Greg Goldberg Director Multifamily Housing Investment Banking

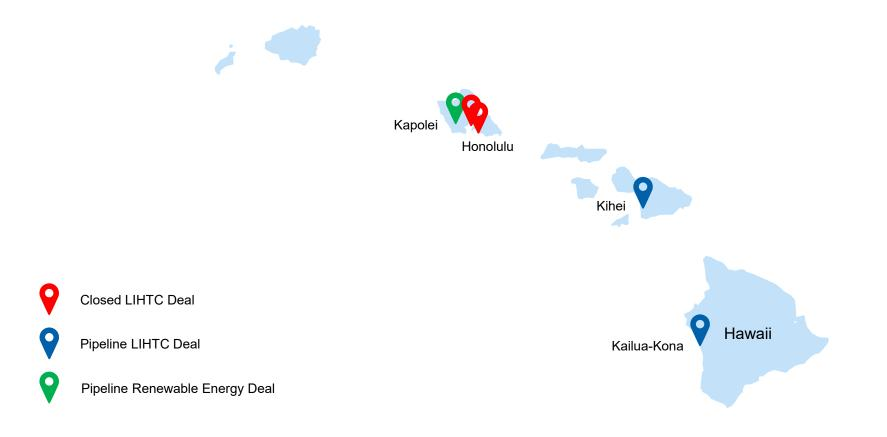
RBC Capital Markets, LLC
Global Investment Banking1801 California StreetOffice: (303) 595-1206Suite 3850Mobile: (720) 607-7481Denver, CO 80202greg.goldberg@rbccm.com

Low Income Housing Tax Credit (LIHTC) Portfolio*

	Closed	Pipeline	Total
Properties	2	2	4
Homes	367	222	589
Equity Invested	\$48.8mm	\$59.2mm	\$108.0mm

Renewable Energy Portfolio*

	Closed	Pipeline	Total
Projects	0	1	1
MW	0	185	185
MWh	0	565	565
Equity Invested	0	\$148.2mm	\$148.2mm



*Source: Internal RBC Tracking

RBC Community Investments: Case Study

RBC Community Investments Closes on the 5th Largest Stand-Alone Battery Project in the World

RBC raises \$148.2 Million in Tax Equity from Institutional Investors for Plus Power's Kapolei Battery Energy Storage System

- RBC Community Investments won a competitive mandate in January 2023 to syndicate the tax equity interests of Plus Power's \$148.2 million Kapolei Battery Energy Storage with anticipated credit delivery in 2023 given Commercial Operations Date projected in June 2023
- The Inflation Reduction Act ("IRA") allows stand-alone battery energy storage systems (BESS) are eligible to be financed utilizing investment tax credits. This represents RBC's second stand-alone BESS since the Act was passed 7 months ago
- Plus Power was recently awarded with Americas Renewables Deal of the Year Award by Project Finance International for the Kapolei BESS Project. Kapolei is the largest energy storage project selected by Hawaiian Electric (HECO) in its renewables procurement. When the project comes online in 2023 it will help enable the retirement of the AES Hawaii power plant, Hawaii's last remaining coalfired power project, which is in alignment with the state's transition to 100% renewable energy generation
- RBC has successfully syndicated the Kapolei Battery Project to the Impact Renewables HoldCo-2, which includes a strong repeat investor roster of corporates and financial institutions.

Relationship Management

PLUS POWER	 battery energy storage systems headquartered in Houston, Texas The Sponsor has extensive experience in the battery storage field having over 8.0 TW GWh of BESS development, which is expected to come online in 2023 and 	us Power is backed by TWG Global (enterprise value of ore than \$60 billion) through a \$500 million debt facility. /G Global is a diversified, US-based organization that ests capital and builds businesses across several lustries including renewable energy and infrastructure.
Overview & Structure	Plus Power Kapolei Battery Energy Storage system	
Tax Equity / Location	 Tax Equity Commitment of \$148.2 million / Oahu, Hawaii 	and the second se
Project	 The 185 MW / 565 MWh Kapolei BESS Solar Project has been constructed by Moss & Associates (as the EPC contractor) The Project will utilize the new Tesla Megapack XL 2 which is 50% more powerful than its previous iteration. 	
Offtake	 Hawaiian Electric – 20 Year Energy Storage Power Purchase Agreement 	
Structure	 Yield-based partnership flip with returns primarily driven by Tax Benefits and Priority Distribution and Variable Cashflow 	
Investment Entity	RBC Community Investments Impact Renewables HoldCo-2	Kapolei BESS Project – DRM site visit January 10, 2023



Case Study – Public Finance Authority

Atherton Residential Life Innovation and Entrepreneurship Center

Background

- New construction student housing building located across from the main entrance of University of Hawai'i at Mānoa ("UHM")
- Developed by Hunt Companies in partnership with the UHM Foundation

Project

- Located on the campus of UHM
- 9,000 square feet of academic space
- 15,000 square feet of office space
- 1,700 square feet of retail space
- 219 units consisted of 373 beds
- Home of the Pacific Asian Center of Entrepreneurship

Notable Features

- RBC utilized an investor roadshow and individual calls with investors
- Deal was oversubscribed, leading to savings for the Borrower
- P3 project
- 501(c)(3) bonds

- (Taxable and tax-exempt) \$91,915,000 par value issuance
- Ba1 rated Senior Bonds, Unrated Subordinate Bonds
- Issuance was 40 year maturity term bonds with an allin TIC of 4.31%
- RBC CM Role: Sole Manager
- Sale Date: 11/30/21





RBC Community Investments: Case Study

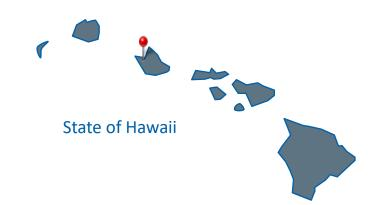
Highridge Costa – Hale Moena Ohana, Mixed Use Development, Phase II

Project

- RBC served as the tax credit equity syndicator for the Hale Moena Ohana development (phase II) located in Kapolei, Honolulu County, Hawaii
- RBC raised \$24,003,843 in tax equity
- Investment closed in August 2019
- Phase I: 13-story tower with 154 affordable senior rental units and ground floor retail space
- Phase II: 13-story tower with 143 family affordable units and additional retail
- Construction was finished ahead of schedule in March 2021, under budget, and fully leased by late 2021







RBC Community Investments: Case Study

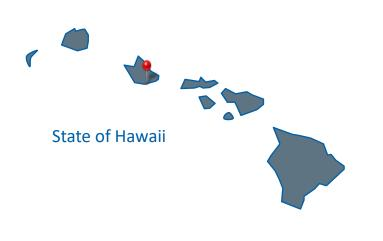


Highridge Costa – Kokua Elderly Apartments

Project

- RBC served as the tax credit equity syndicator for the Kokua Elderly Apartments Project located in Downtown Honolulu, Honolulu County, Hawaii
- The project is new construction of a 224 unit LIHTC senior center (55+) with 15 residential floors above a ground floor lobby and a 4-floor parking lot
- RBC raised approximately \$26.5 million in tax equity
- Investment closed in summer of 2021







Potential Deployment Strategies



Leveraging Funds

- Create a Guaranty Fund (within DHHL for example) and obtain Investment Grade Rating

- Operate similarly to Community Development Finance Institutions
 - Reduced Cost of Financing
 - Acts as a 'revolving fund'. Leveraging the initial available capital could guaranty the debt of significantly more housing than could be created by simply awarding grants or providing direct subsidies
 - As projects complete construction, risk is reduced allowing the Guaranty Fund to issue additional debt for new projects

- Tap into additional Funding

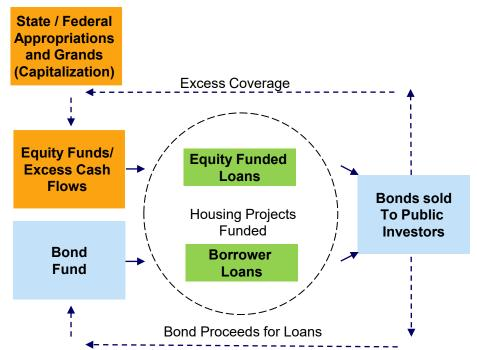
- Federal Infrastructure Funds may be available to extend utilities to reach rural land
- RHRF and other resources can leverage other State and private resources
- Large employers who might be able to provide funds to help with workforce development as Amazon, Microsoft, and Apple have done in certain locations on the mainland
- HUD CDBG and other resources

Existing Revolving Loan Pool Structures

Existing State Level Pools that Fund Water and Economic Development Infrastructure Projects – Can be applied to Housing

- Need a State Level Entity set up that can Issue Bonds and Administer the Loan Pool
 - The examples below are existing pooled revolving loan funds for clean water and economic development and infrastructure projects
 - Key feature of these pools had overcollateralization from equity capitalization (funds allocated from State and Federal sources along with accumulated revenue from loan interest paid by each project, which creates a revolving loan feature from excess cash flows)
 - State Water Control Board State Revolving Fund -- U.S. EPA and CA State Match funded loans created the overcollateralization
 - California Infrastructure Bank State Infrastructure Revolving Fund-- State of California General Fund Appropriations created the overcollateralization





Key Considerations for Establishing a Pooled Loan Fund

Policy Decisions	 Nature of State support, if any, through capitalization n Eligible recipients and projects Nature of borrower pledge and step-up provisions, if an Desired credit rating Target loan rates and subsidies, if any 	·
Borrower/Project Selection	 Selection criteria based on needs and fit with program Creditworthiness of project and borrower Awarding of loans by priority after evaluation or on first If formal process is used, type of information required of Reevaluation of selection every few years according to 	t-come, first-serve basis on application in order to rank requests
Pool Parameters – Set by working with Rating Agency	 Maximum borrower loan amount in pool Loan rate and subsidy level (if any) Service fee to operate the program Interventions and penalty in an event of default 	 Loan structure and tenor Repayment terms and schedule Prepayment terms Refunding of unspent monies after project completion
Other Considerations	 Tax Equity and Fiscal Responsibility Act ("TEFRA") compliance Tax Increase Prevention and Reconciliation Act ("TIPRA") compliance Borrower rating requirements and target thresholds (if any) Defined pool 	 Geographic makeup Arbitrage constraints on equity and loan rate Negative arbitrage in the project fund and mitigation strategies Loan/Bond timing and associated market risk

Ultimate Objective of Establishing a Program that Balances Program Flexibility and Rating

Considerations for developing a pooled loan structure

- 'Equity Funds' available may be leveraged ~3-4X (i.e. \$1 of capital injected by the State or Federal Government would yield \$3-\$4 in financing)
 - Trade off between leverage and rating, which impacts the cost of capital and therefore the effectiveness of the program
 - Achieving and maintaining an Investment Grade Rating is critical
- Financial feasibility of the loans granted is critical. (i.e. ensuring sufficient debt service coverage and funds to cover capital repairs and maintenance)
- Loan Types can be a mix of taxable and tax-exempt financing, depending on the underlying project ownership structure
- Specific Legislative Guidance is helpful in establishing such a program

The Pooled Loan Fund Structure is Widely Utilized Nationally

Public Issuers fund a variety financing needs through pooled, revolving loan funds

Wastewater and Drinking Water Revolving Loan Funds

- Approximately 30 states nationally have long established pooled, revolving loan funds that fund clean water and water supply projects
- Since 1988, clean water SRFs have funded over \$138 billion in projects through over 41,000 loans to borrowers nationally; and since 1996, more than \$38.2 billion in funding for over 14,000 loans to borrowers for drinking water projects nationally
- These revolving loan funds typically leverage \$1 into \$4 of funding using a combination of federal capitalization grants, state match monies and bond proceeds
- In recent years, the most active states utilizing bond proceeds to leverage their SRFs are NY, NJ, MA, CT, RI, OH, IN, IL, IA, TX, NM, and CA

Many States Have Established Pooled Loan Funds to Meet Infrastructure Needs

- Texas Water Development Board established its State Water Infrastructure Fund for Tomorrow ("SWIFT") which seeks to fund up to \$25 billion in projects to mitigate drought using bonds and \$2 billion in support monies from the State
- Rhode Island Infrastructure Bank created separate smaller pooled, revolving loan funds to (i) finance energy efficiency projects and (ii) smaller transportation projects using \$5 million each in state capitalization monies
- The Virginia Resources Authority established a pooled, revolving loan fund to finance local infrastructure project using a senior/subordinate structure where the subordinate bonds are backed by a Commonwealth moral obligation
- California Infrastructure & Economic Development Bank created an Infrastructure SRF using \$25 million in state capitalization monies to fund up to \$100 million in economic development and other infrastructure projects

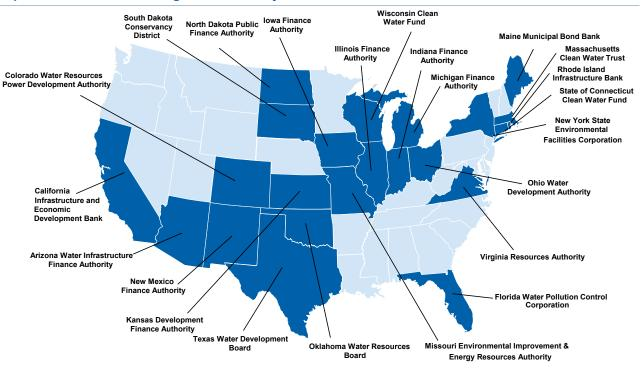
State Infrastructure Banks ("SIBs")

- SIBs function as revolving funds that, much like banks, can offer loans and other credit products to public and private sponsors
 of highway construction projects or transit and rail capital projects
- Federally capitalized SIBs have expanded to include 38 States and Puerto Rico
- The initial infusion of Federal and State matching funds is critical to the start-up of a SIB, and states have the opportunity to contribute additional State or local funds to enhance capitalization

RBCCM is a Leader in the Pooled Revolving Loan Fund Sector

Leading Pooled, Revolving Fund Expertise

- RBC is a leading SRF / Revolving Loan Fund underwriter
- Since 2015, RBC has senior managed \$6 billion in pooled revolving loan fund transactions
- Our SRF bankers have served as senior manager for 23 SRF programs nationwide
- RBC's SRF team combines deep revolving fund banking and underwriting expertise with senior quantitative bankers who have built cash flows and default tolerance analyses for numerous programs nationally
- RBC's SRF bankers have experience in:
 - Establishing new revolving loan fund programs (water/sewer, transportation, public charter schools, energy, etc.)
 - Developing innovative products and structures such as interim financing facilities, senior/subordinate financing structures, and criteria for green/sustainability bonds



Select RBCCM Revolving Fund Transactions

	EQUITABLE SCHOOL REVOLVING FUND	Ohio Water Development Authority	MASSACHUSETTS CLEAN WATER TRUST	FINANCE AUTHORITY	Herevorsk Environmental	
\$97,830,000	\$219,410,000	\$250,000,000	\$387,715,000	\$32,305,000	\$120,700,000	\$250,375,000
South Dakota Conservancy District	Equitable School Revolving Fund	Ohio Water Development	Massachusetts Clean Water Trust	New Mexico Finance Authority	New York State Environmental	Indiana Finance Authority
State Revolving Fund Revenue Bonds	National Charter School Revolving Fund Revenue Bonds	Authority Water Pollution Control Loan Fund Revenue Bonds (Green Bonds)	State Revolving Fund Bonds (Sustainability Bonds)	Senior Lien Public Project Revolving Fund Revenue Refunding Bonds	Facilities Corporation State Clean Water & Drinking Revolving Bonds	State Revolving Fund Program Bonds (Green Bonds)
Senior Manager October 2022	Senior Manager August 2022	Senior Manager November 2021	Co-Senior Manager September 2021	Senior Manager April 2020	Senior Manager May 2019	Senior Manager September 2016

Source: Bloomberg

Speed of Deployment

- Focus on new sites with infrastructure in place
- Potential for acquisitions of existing assets
- Multifamily will be more efficient than duplexes which will be more efficient than single family
- Work through partner for-profit and nonprofit developers to leverage their skills, resources, and pipelines

Efficiency of Deployment

- Need for 'shovel ready' projects (i.e. proposed LIHTC projects that did not get allocation)
- Acquisitions of existing assets would be quicker than new builds
- Mixed Income / Mixed Population Having some 'middle income / workforce' housing at market or slightly below rates could subsidize the lower income units
- Avoid deploying capital all at once, which could create imbalances in the Hawaii's construction market due to sudden large demand for labor and materials and a stable supply

Multifamily Housing Case Studies





Case Study – California Municipal Finance Authority

Alliant Strategic Development (ASD) - Topanga Canyon and Residences on Canoga

Background

- Expected to break ground in Q2 2023
- 34 units to be reserved at 30% AMI, 40 units to be reserved at 50% AMI, and 295 units to be unrestricted

Project

- 7322-7340 Topanga Blvd, Canoga Park, CA 91303
- 7019, 7033, 7047 Canoga Ave, CA 91303
- Both buildings are located within walking distance to numerous restaurants and retail outlets
- 369 units
 - 23 studios, 337 one bedrooms, 9 two bedrooms

Notable Features

- ASD entered into a Total Return Swap (TRS) on the project's Senior debt
- Mezzanine debt placed with single institutional investor
- Both the Senior and Mezzanine Bonds structured with an approximately 32 year maturity date and a 5 year Mandatory Tender
- Recycled Private Activity Bonds

- (Tax-Exempt) \$125,545,000 par value, unrated
- Rate: 3.812% net rate on Senior Bonds with TRS, 7.00% on Mezzanine Bonds
- RBC Role: Interest Rate Swap Provider
- RBC CM Role: Placement Agent
- Sale Date: March 30, 2023







Case Study – California Municipal Finance Authority

Pacific Oaks Senior Apartments

Background

- Originally built in 1988, Pacific Oaks operates with 40% of its units reserved for seniors at under 60% of AMI
- Bonds were issued to finance the rehabilitation of the property through 750 Oddstad, LP, an affiliate of Bridge Housing

Project

- 750 Oddstad Boulevard, Pacifica, CA 94044
- Located near Magnolia Center, a regional shopping mall
- 104 unit, Section 8 complex for seniors
 - 99 one bedroom units and 5 two bedroom units
- Amenities include a fitness center, community center, and laundry rooms

Notable Features

- Placed with one institutional investor
- 501(c)(3) Bonds

- (Tax-exempt) \$23,170,000 par value issuance
- Unrated bonds
- 35 year maturity with a 4.50% yield
- Mandatory tender after 10 years
- RBC CM Role: Sole Manager
- Sale date: 6/16/2022







The Mix at CTR City

Background

- Completed in 2008 as a market-rate apartment building
- Regulatory agreement was entered into at closing outlining 40% of units will be set aside for tenants at 80% Area Median Income ("AMI"), 20% at 100% AMI, and the remaining at 120% AMI

Project

- 184 W. Center Street Promenade, Anaheim, CA 92805
- Located within downtown Anaheim
- 276 units with 23,350 square feet of retail space
 - 62 studios, 85 one bedrooms, 129 two bedrooms
- Amenities include an infinity pool, courtyard lounges and fireplace, yoga studio, fitness center, game room, and in-unit laundry

Notable Features

- Offered only to QIBs and AIs with a Preliminary Limited Offering Memorandum ("PLOM")
- RBC also utilized an investor roadshow and call with live Q&A period in the weeks preceding pricing
- All Series A principal is forecast to fully amortize in April 2048, eight years prior to the bond's final maturity, however, actual results will vary based upon actual operations of the Facilities over time
- Essential Function Bonds

- (Taxable and tax-exempt) \$131,650,000 par value issuance
- Unrated bonds
- Series 2021A-1 tax-exempt 30 year term bonds yielding 3.30%, Series 2021A-2 tax-exempt 35 year term bonds yielding 4.00%, Series 2021A-T taxable 20 year term bonds yielding 5.00%
- RBC CM Role: Sole Manager
- Sale Date: 3/18/21





Case Study – CSCDA Community Improvement Authority

CTR City Anaheim

Background

- Completed in 2019 as a market-rate apartment building
- Regulatory agreement was entered into at closing outlining 40% of units will be set aside for tenants at 80% Area Median Income ("AMI"), 20% at 100% AMI, and the remaining at 120% AMI

Project

- 255 N. Anaheim Boulevard, Anaheim, CA 92805
- Located within downtown Anaheim
- 3,514 square feet of ground floor retail space
- 220 units, with post-closing plans to expand to 231
 - 42 studios, 105 one bedrooms, 84 two bedrooms
- Amenities include a swimming pool, spa, barbecue grills, pet spas, fitness center, yoga lawn, and work study areas

Notable Features

- Offered only to QIBs and AIs with a Preliminary Limited Offering Memorandum ("PLOM")
- RBC also utilized an investor roadshow and call with live Q&A period
- Original Issue Premium was used to partially fund the funds, accounts, and reserves held under the indenture
- Essential Function Bonds

- (Tax-exempt) \$112,575,000 par value issuance
- Unrated bonds
- Issuance was 33 year maturity term bonds yielding 3.40%
- RBC CM Role: Sole Manager
- Sale Date: 12/16/20

