SCHHA Briefing

at

Joint Hearing

of

Housing & Hawaiian Affairs Committees

Mahalo Legislative Leaders!

Hawaiian Homelands Assembly



Topics to Share

Overview of Hawaiian Home Lands

SCHHA Coalition Partners & Projects

Intermediary Funding Strategies

4 Homestead Recommendations

Questions Hawaiian Homelands Assembly



Overview of State Responsibility On Homesteads

• 1921 - Hawaiian Homes Commission Act

- 203,000 Acres for <u>native Hawaiians</u> & <u>homestead associations</u>
 - Initially Managed by U.S. Territory

• 1959 - Hawaii Admissions Act

- Compact between New State & Congress
 - Get to be **50**th **State**, along with 1.8M acres of ceded lands (stolen)
 - Get to be 50th State, must administer HHCA Land Trust for Feds
- Compact was with the **ENTIRE State Govt**, **Not Just Executive**
 - Executive Branch via DHHL, a State Agency Poorly Done for 50 years
 - Judicial Branch via Courts on Disputes nH's won nearly every case
 - Legislative Branch via Legislature Mostly Defer to Executive

We Want the Legislative Branch to Live Up to the State's Promise



Overview of State Responsibility On Homesteads

• 1995 - Hawaiian Home Land Recovery Act

- Senator Akaka To Replace Lands Taken by Federal Govt
 - Its how the Kalaeloa Lands came into land trust, for example
 - Wailua Lands on Kauai, and so on.
- Specified the Dol to Be Lead Federal Agency
 - To oversee duty to HHCA beneficiaries by State & Other Fed Agencies
 - Led to the Office of Native Hawaiian Relations, like the BIA/Insular

2000 – NAHASDA Title VIII Amendment

- Added native Hawaiians to Federal Indian Housing Program
 - Named DHHL in the absence of a Homestead Housing Authority
 - Only Native group where NAHASDA funds flow to a State Govt

We Want the Legislative Branch to Live Up to the State's Promise



Overview of State Responsibility On Homesteads

- 2013 Request President Obama to do HHCA Regulations
 - HHCA enacted in 1921, Next Step is Usually Federal Regs
 - Prince Kuhio dies in 1922, No One Does Rules Wild West Since
 - In July 2016, Obama Approves first regulations in 95 YEARS!!
- Includes a Specific Definition for Homestead Associations

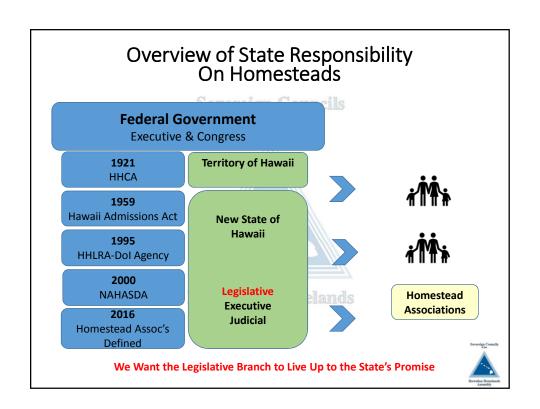
43 CFR 47 & 48 - Homestead Association means...

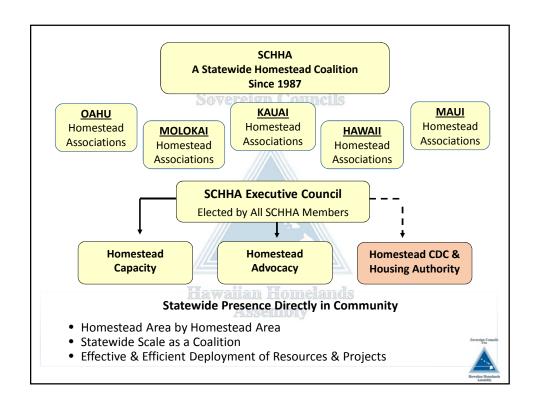
A beneficiary controlled organization that represents and serves the interests of its homestead community; has as a stated primary purpose the representation of, and provision of services to, its homestead community; and filed with the Secretary a statement, signed by the governing body, of governing procedures and a description of the territory it represents.

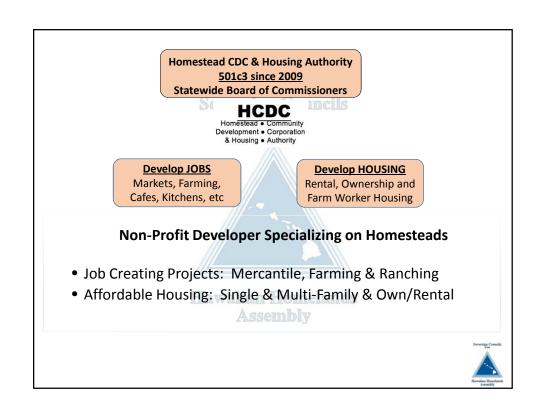
The SCHHA is the oldest and largest coalition of these federally defined and unique organizations – Homestead Associations

We Want the Legislative Branch to Live Up to the State's Promise









SCHHA Coalition Homestead Association PARTNERSHIPS

CNHA Capacity Intermediary CDFI & Natl Policy

HCA
Largest Hawaii
Counseling Agency

Homestead CDC & Housing Authority







Incredible Homestead Expertise - Gov after Gov DHHL after DHHL

- Nonprofit Capacity & CDFI Intermediary CNHA
- Nonprofit Counseling & Home Loan Agency HCA
- Nonprofit Developer CDC & Homestead Housing Authority



Sampling of Homestead Projects

- Projects Accomplished reign Councils
 - 45-Unit Nanakuli Homestead Rental Project (Kamaki) \$15M
 - 22 Single Family Homes in Kanehili & Anahola \$3.8M
 - 8 Acre Campground
 - Marketplace & Certified Kitchen (Café, Salon, Thrift Shop)

Assembly

- Enterprise Center
- Working Class Farmers Program (43 Family Farmers)
- Farmers Markets
- 12MW Solar Facility with KIUC



Sampling of Homestead Projects

- Affordable Housing Projects In Progress.
 - Tiny Homes & ADUs Pilot Complete, Launch in December
 - Dedicated to 10,000 Existing Lots Additions, ADUs, Starter Homes
 - Including Farm Worker Housing Units
 - 50 Unit Maili Rental Fee Simple Lands in Predevelopment
 - Low Income Families + Teacher & Medical Professional Housing
 - Duplex Design for Future Potential of Ownership
 - \$23M Estimate with Low Income Housing Tax Credits other Subsidies

Assembly

• A&E Firm Hired, In Zoning and Permitting Process




Sampling of Homestead Projects

- Affordable Housing Projects In Progress.
 - Statewide Homestead Multi-Family Rental Units
 - On Neighbor Islands Design Approach is up to 4 plex Units
 - 11 Multi Family within 3 Years: 4 islands x 44 units = 176 Units
 - Private Capital Plus Subsidies to Hit Income Based Targets
 - 2018 Begin Requesting Land by Island by Homestead Region
 - 2018 Line Up Private Capital Financing
 - Homesteads Own 4 plex Units Manage Properties
 - HHCA Beneficiary Preference
 - Setaside Units for Teacher/Health Provider Housing to Support Longevity

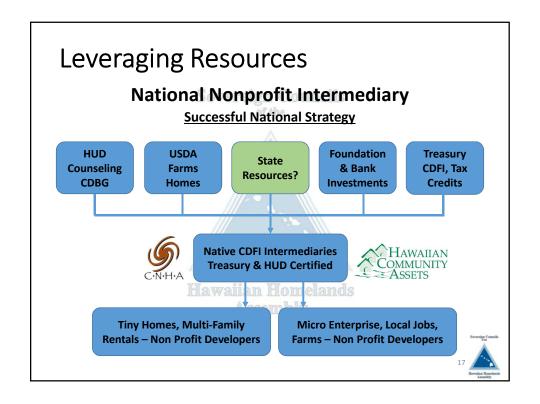


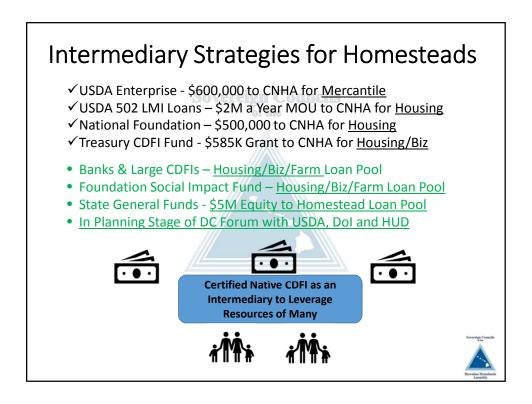












Recommendations to Advance Solutions

On Homesteads via Homestead Associations

Nonprofit Developer - Located on All Islands – Statewide

1. Establish Homestead Housing CDFI Fund at HHFDC - \$5M

- Development & Pre-Development Capital to Build Rental Housing
- Housing Loan Capital to LMI Families to Purchase Homes
- Loan Loss Reserve Equity & Leverage Ability with Private Sector Put Capital in Front of Families for Rental and Ownership Opportunities

2. Establish Homestead Capacity CDFI Fund at HHFDC - \$1M

- Nonprofit Developer Capacity Capital
- Family Finance Capacity Capital Tomelands

Invest Capital into Capacity of Nonprofit Developers & Families



Recommendations to Advance Solutions

On Homesteads via Homestead Associations

Nonprofit Developer - Located on All Islands - Statewide

3. Improve Legislature Engagement of the HHCA

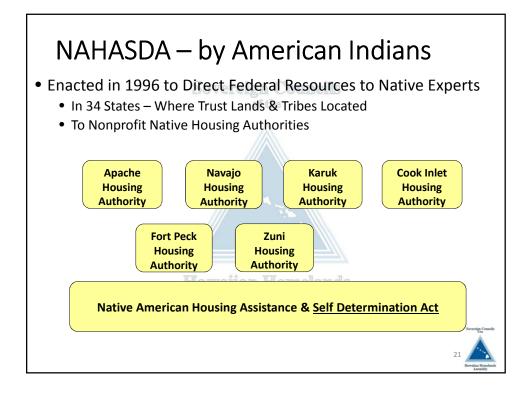
- Convene Annual Briefing to Hear Directly from Homestead Associations
- Convene Annual Briefing to Hear Directly from DHHL on Waitlist
- Introduce Legislation to Correct the Structure of the HH Commission
- <u>Introduce Clarifying Legislation on Foreclosure Includes Homest</u>eads Engage Legislature & Beneficiaries Directly in addition to Executive

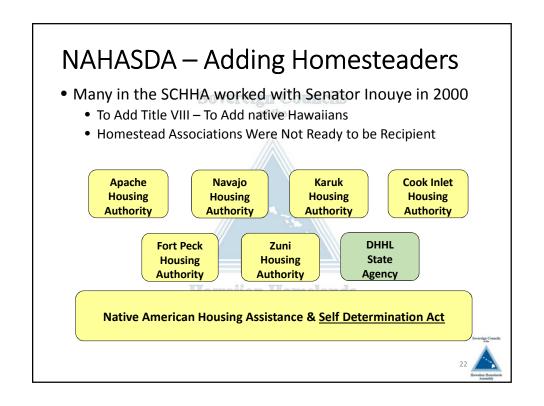
4. Support Transition of NAHASDA to Homestead Community

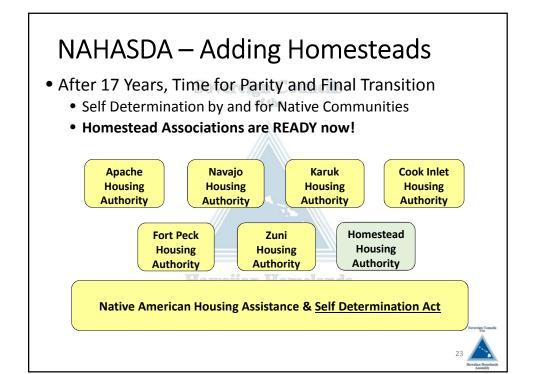
- Brings Parity with Other Natives Nationally
- NAHASDA \$\$ can then be Leveraged with Private Capital (vertical build)
- DHHL can Focus on Land Awards Not a Housing Agency

Position NAHASDA for Best Use, Best Leverage, to Build Homes



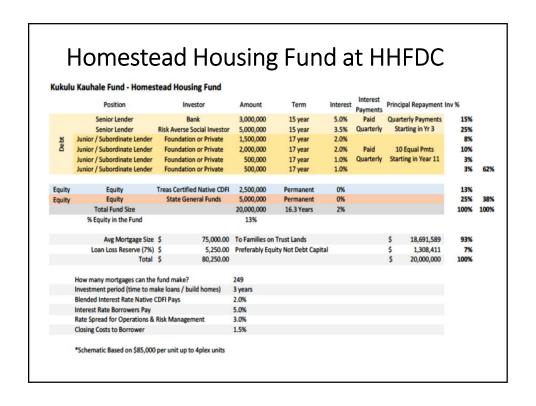






YEAR	NHHBG	NHHBG TA	ARRA	TOTAL
2002	9,600,000			9,600,000
2003	9,537,600			9,537,600
2004	9,443,950			9,443,950
2005	8,432,000	496,000		8,928,000
2006	8,377,770	349,080		8,726,850
2007	8,377,770	349,080		8,726,850
2008	8,700,000	300,000		9,000,000
2009	9,700,789	299,211	10,200,000	20,200,000
2010	12,700,000	300,000		13,000,000
2011	12,674,600	299,400		12,974,000
2012	12,700,000	300,000		13,000,000
2013	12,035,714	284,308		12,320,022
2014	9,700,000	300,000		10,000,000
2015	8,700,000	300,000		9,000,000
<mark>2016</mark>	ZERO!	ZERO!		ZERO!!
Total to Date	\$140,680,193	\$3,577,079	\$10,200,000	\$154,457,272

YEAR	NHHBG	NHHBG TA	ARRA	TOTAL
2016	500,000			500,000
2017	1,000,000			1,000,000
2018	uncertain			Uncertain
Total Since Lost	\$1,500,000			\$1,500,000
Homestead Priori	ity #1 – Accept \$30	M in NAHASDA Fu	nds is Gone (\$29M	Still to Spend)
Homestead Priori	ity #2 – Amend NA	HASDA to Replace	DHHL as Grantee -	- Native Parity
Homestead Priori	ity #3 – Amend NAI	HASDA to Add "on	or near" Eligibility	
Homestead Priori	ity #4 – Leverage N	AHASDA Funds to I	HHA Projects	
Politics A	Haw AsideIt's t	aiian Homel the Right Po		amilies
				Severings Councils 25 Be-villa Henolusia



August 22, 2016

SUBJECT: Homestead Lease and Application Totals and Monthly Activity Reports

LEASE ACTIVITY REPORT

Month through July 31, 2016

	As of			As of
	6/30/16	Add	Cancel	7/31/16
Residential	8,306	1	0	8,307
Agriculturual	1,099	2	0	1,101
Pastoral	408	0	0	408
Total	9,813	3	0	9,816

The number of Converted Undivided Interest Lessees represents an increase of 393 families moving into homes. Their Undivided Interest lease was converted to a regular homestead lease.

	As of 6/30/16	Converted	Rescinded/ Surrendered/ Cancelled	As of 7/31/16
Undivided	940	0	0	940
Balance as of 7/31/16				
Awarded Relocated to UNDV Rescinded Surrendered Cancelled Converted	_	1,434 7 101 5 2 393		
Balance to Convert		940		

Lease Report For the Month Ending July 31, 2016.

		RESID	ENCE			AGRIC	ULTURE			PA\$1	URE		1	OTAL	LEASES	
	Last Month	Add (Cancel	TOTAL	Last Month	Add (Cancel	TOTAL	Last Month	Add C	ancel	TOTAL	Last Month	Add (Cancel	TOTAL
OAHU	00	•			٥	n	۸		0	0	0	0	92	0	0	92
Kalawahine	92	0	0	92	0	0	0 0	0	0	0	0	0	351	Ů.	0	351
Kanehili	351 270	0	0	351 270	0	0	0	0	0	0	0	0	270	ō	Ō	270
Kapolei Kaupea	326	0	0	326	0	0	0	0	Ö	ō	Ō	0	326	ō	Ö	326
Kaupuni	19	0	0	19	ō	ů	Ŏ	0	0	0	0	Ŏ	19	ō	0	19
Kewalo	250	0	Ő	250	ŏ	Ö	Ô	ō	0	٥	Ō	Ö	250	0	ō	250
Kumuhau	51	Ō	Ö	51	Ö	0	ō	ō	0	Ö	0	0	0	0	0	51
Lualualei	149	Õ	ŏ	149	31	0	0	31	0	Ö	0	Ō	180	0	0	180
Malu'ohai	156	ō	ō	156	0	0	ō	0	0	0	0	0	156	0	0	156
Nanakuli	1,051	Ō	0	1,051	Ō	0	0	0	0	0	0	0	1,051	0	0	1,051
Papakolea	64	Ō	0	64	0	0	0	0	0	0	0	0	64	0	0	64
Princess Kahanu Estates	271	0	Ó	271	0	0	0	0	0	0	0	0	271	0	0	271
Waiahole	0	0	0	0	16	0	0	16	0	0	0	0	16	0	0	16
Walanae	420	0	0	420	11	0	0	11	0	0	0	0	431	0	0	431
Walmanalo	745	0	0	745	2	0	0	2	0	0	0	0	747	0	0	747
TOTAL	4,215	0	0	4,215	60	0	0	60	0	0	0	0	4,224	0	0	4,275
MAUI																
Hikina	30	0	0	30	0	0	0	0	0	0	0	0	30	0	0	30
Kahikinui	0	ő	ů	0	ō	Õ	Õ	Ŏ	75	0	0	75	75	0	0	75
Keokea	0	ō	0	Ö	65	ō	0	65	0	ō	0	0	65	0	0	65
Leali	104	ő	Õ	104	0	ō	Ŏ	0	0	0	0	0	104	0	O	104
Paukukalo	180	ō	0	180	0	0	Ō	0	Ō	0	0	0	180	0	0	180
Waiehu 1	39	Ō	ō	39	0	0	0	0	0	0	0	0	39	0	0	39
Waiehu 2	108	0	0	108	Ö	0	0	Û	Ô	0	0	0	108	0	0	108
Waiehu 3	113	ō	0	113	0	0	Ö	0	0	0	0	0	113	0	0	113
Waiehu 4	98	0	ō	98	0	0	0	0	0	0	0	0	98	0	0	98
Waiohuli	596	Ō	0	596	0	0	0	0	0	0	0	0	596	0	0	596
TOTAL	1,268	0	0	1,268	85	0	0	65	75	0	0	75	1,408	0	0	1,408
EAST HAWAII			-													
· ·	2	0	0	2	0	0	0	0	0	0	0	0	2	0	0	2
Discovery Harbour	0	0	0	0	0	0	0	o	25	0	0	25	25	ő	ō	25
Kamaoa Kaumana	44	0	0	44	0	0	0	0	0	0	ő	0	44	ŏ	ŏ	44
Keaukaha	471	1	٥	472	0	0	0	ŏ	ŏ	0	Õ	Ď	471	1	ō	472
Kurtistown	3	0	0	3	Ō	ō	Ō	Ö	ŏ	Ö	Õ	Ŏ	3	ò	ō	3
Makuu	0	ō	ō	0	123	ō	ō	123	ō	Ö	0	Ó	123	0	0	123
Panaewa	ō	ū	ă	ō	263	1	ō	264	0	Ō	0	0	263	1	0	264
Piihonua	17	Ô	ā	17	0	0	Ó	0	0	0	0	0	17	0	0	17
Puueo	0	Ö	Ō	0	12	0	0	12	0	0	0	0	12	0	0	12
University Heights	4	Ö	0	4	0	0	0	0	0	0	0	0	4	0	0	4
Waiakea	297	0	0	297	0	0	0	0	0	0	0	0	297	0	0	297
TOTAL	838	1	0	839	398	1	0	399	25	0	0	25	1,261	2	0	1,263
MICOT I LIVER											-					
WEST HAWAII	0	0	0	0	0	0	0	0	23	0	0	23	23	0	0	23
Honokala		0	0	0	0	0	0	0	5	0	0	5	5	0	Ô	5
Humuula	0	0	0	0	0	0	Q	Ů	16	0	0	16	16	Ö	Õ	16
Kamoku		0	0	224	0	0	0	ů	0	0	0	0	224	0	0	224
Kaniohale	224	0	0	186	0	0	0	0	1	0	0	1	187	Ô	0	187
Kawaihae	186 280	0	0	186 280	0	0	0	0	0	0	0		280	0	0	280
Laiopua		0			0	0	0	Ö	0	n	0	0	30	0	0	30
Lalamilo Nienie	30 0	0	0	30 0	0	0	0	ő	21	0	0	21	21	0	0	21
Puukapu/Waimea/Kuhio Vil	114	0	0	114	110	0	0	110	214	0	0	214	438	ő	ō	438
Puupulehu	30	0	0	30	0	0	0	0	0	0	0	0	30	ŏ	ō	30
TOTAL	864	0	0	864	110	0	0	110	280	Û	Ŏ	280	1,254	ō	ō	1,254
	207															
KAUAI										-		_		_	_	
Anahola	535	0	0	535	46	0	0	46	0	0	0	0	581	0	0	581
Hanapepe	47	0	0	47	0	0	0	0	0	0	0	0	47	0	0	47
Kekaha	116	0	0	116	0	0	0	0	0	0	0	0	116	0	0	116
Puu Opae	0	0	0	0	0	0	0	0	1	0	0	1	1	0	0	1
TOTAL	698	0	0	698	46	0	0	46	1	0	0	1	745	0	0	745
MOLOKAI																
Hoolehua	157	0	0	157	345	1	0	346	21	0	0	21	523	1	0	524
Kalamaula	162	Ö	ò	162	72	0	0	72	3	0	0	3	237	0	0	237
Kapaakea	47	0	0	47	0	0	0	0	3	0	0	3	50	0	0	50
Moomomi	0	0	0	0	3	0	0	3	0	0	0	0	3	0	0	3
O'ne Alii	28	0	0	28	0	0	0	0	0	0	0	0	28	0	0	28
TOTAL	394	0	0	394	420	1	0	421	27	0	0	27	841	1	0	842
LANAI		-														
Lanai	29	0	0	29	0	0	0	0	0	0	0	0	29	0	0	29
TOTAL	29	0	0	29	Ö		0	ő	0	0	Ŏ	ŏ	29	ō	0	29
10176			<u>`</u>			Ť										
STATEWIDE TOTAL	8,306	1	0	8,307	1,099	2	0	1,101	408	0	0	408	9,813	3	0	9,816

HOMESTEAD AREA AND ISLANDWIDE APPLICATIONS WAITING LIST MONTHLY REPORT FOR THE MONTH ENDING July 31, 2016

AREA WAITING LIST

		RESIDENCE					JLTURE			j			
DISTRICT AREA	Last Month	Add	Cancel	TOTAL	Last Month	Add	Cancel	TOTAL	Last Month	Add	Cancel	TOTAL	TOTAL
Oahu District	1,015	0	0	1,015	3	0	0	3	0	0	0	0	1,018
Maui District	73	0	1	72	4	0	0	4	5	0	0	5	81
Hawaii District	135	0	0	135	15	0	0	15	62	0	0	62	212
Kauai District	58	0	0	58	3	0	0	3	29	0	0	29	90
Molokai District	20	0	0	20	19	0	0	19	1	Ō	0	1	40
TOTAL	1,301	0	1	1,300	44	0	0	44	97	0	0	97	1,441

ISLANDWIDE WAITING LIST

		RESIDENCE				AGRICULTURE				PASTURE				
ISLAND	Last Monti	n Add	Cancel	TOTAL	Last Month	Add	Cancel	TOTAL	Last Month	Add	Cancel	TOTAL	TOTAL	
Oahu	9,451	20	5	9,466	3,576	5	0	3,581	0	0	0		13,047	
Maui	3,705	4	3	3,706	4,567	6	1	4,572	592	1	0	593	8,871	
Hawaii	5,638	10	1	5,647	7,034	10	2	7,042	1,844	1	0	1,845	14,534	
Kauai	1,586	4	0	1,590	2,190	3	0	2,193	291	0	0	291	4,074	
Molokai	768	4	0	772	1026	2	0	1028	195	2	0	197	1,997	
Lanai	85	0	. 0	85	0	0	0	0	0	0	0	0	85	
TOTAL	21,233	42	9	21,266	18,393	26	3	18,416	2,922	4	0	2,926	42,608	

AREA AND ISLANDWIDE LISTS

	RES	AG	PAS	TOTAL	ADDITIONS	
OAHU	10,481	3,584	0	14,065	New Applications	64
MAUI	3,778	4,576	598	8,952	Application Transfers	8
HAWAII	5,782	7,057	1,907	14,746	Lease Rescissions	0
KAUAI	1,648	2,196	320	4,164	App Reinstatements	0
MOLOKAI	792	1,047	198	2,037	HHC Adjustments	0
LANAI	85	0	0	85	TOTAL	72
TOTAL	22,566	18,460	3,023	44,049		

CANCELLATIONS	
New Lease Awards	5
Application Transfers	8
Succ'd and Cancel Own	0
Public Notice Cancel	0
Voluntary Cancellations	0
Lease Successorships	0
HHC Adjustments	0
Dec'd No Successor	0
NHQ Unqualified	0
TOTAL	13

HOMESTEAD AREA AND ISLANDWIDE APPLICATIONS WAITING LIST MONTHLY REPORT FOR THE MONTH ENDING

July 31, 2016

		RESIDE	NCE		AGRICULTURE				· · · · · · · · · · · · · · · · · · ·				
OAHU DISTRICT	Last Month		Cancel	TOTAL	Last Month	Add		TOTAL	Last Month	PAST Add		TOTAL	TOTAL
Nanakuli	180	0	0	180	D C	0	0	10 AL	0	Add	Cancer	TOTAL	TOTAL 180
Wajanae	160	ŏ	Õ	160	0	ŏ	Ö	ő	0	0	0	0	160
Lualualei	0	ō	ñ	0	3	ō	ő	3	0	0	0	0	3
Papakolea/Kewalo	73	Ö	ñ	73	ň	ŏ	ő	ŏ	Ö	Ô	n	n	73
Waimanalo	603	ō	Ō	603	Ô	Õ	ñ	Ö	Ô	ñ	0	0	603
Subtotal Area	1,015	0	0	1,015	3	ō	ō	3	n O	0	ñ	0	1,018
Islandwide	9.451	20	5	9,466	3,576	5	ŏ	3,581	ő	0	Õ	0	13,047
TOTAL OAHU APPS	10,466	20	5	10,481	3,579	5	<u>ō</u>	3,584		0	0		14,065
MAUI DISTRICT	•				.,	_	_		_	•	•	•	17,000
Paukukalo	73	0	1	72	0	0	0	0	0	0	0	0	72
Kula	0	0	0	0	4	ō	ō	4	5	0	Ô	5	9
Subtotal Area	73	ō	1	72	4	ō	Õ	4	5	0	0	5	81
Islandwide	3,705	4	3	3,706	4,567	6	1	4,572	592	1	Ö	593	8,871
TOTAL MAUI APPS	3,778	4	4	3,778	4,571	6	1	4,576	597	<u> </u>	0	598	8,952
HAWAII DISTRICT	•				•		·	.,		•	•	555	O,OOL
Keaukaha/Waiakea	72	0	0	72	0	0	0	0	1	0	0	1	73
Panaewa	0	Ō	0	0	15	ō	ō	15	o O	ō	ŏ	Ö	15
Humuula	0	0	0	0	0	Ō	Ō	0	0	ō	Ō	0	0
Kawaihae	19	0	0	19	0	0	0	Ō	ō	Õ	Ö	Õ	19
Waimea	44	0	0	44	0	0	0	Ō	61	ō	Ō	61	105
Subtotal Area	135	0	0	135	15	o	Ö	15	62	ō	ō	62	212
Islandwide	5,638	10	1	5,647	7,034	10	2	7,042	1,844	1	0	1,845	14,534
TOTAL HAWAII APPS	5,773	10	1	5,782	7,049	10	2	7,057	1,906	1	0	1,907	14,746
KAUAI DISTRICT													
Anahola	50	0	0	50	3	0	0	3	21	0	0	21	74
Kekaha/Puu Opae	8	0	0	8	0	0	0	0	8	Ó	0	8	16
Subtotal Area	58	0	0	58	3	0	0	3	29	0	0	29	90
Islandwide	1,586	4	0	1,590	2,190	3	0	2,193	291	0	0	291	4,074
TOTAL KAUAI APPS	1,644	4	0	1,648	2,193	3	0	2,196	320	0	0	320	4,164
MOLOKAI DISTRICT													
Kalamaula	4	0	0	4	0	0	0	0	0	0	0	0	4
Hoolehua	7	0	0	7	19	0	0	19	1	0	Ō	1	27
Kapaakea	8	0	0	8	0	0	0	0	0	0	Ō	Ò	 8
One Alii	1	0	0	1	0	0	0	0	0	0	0	0	1
Subtotal Area	20	0	0	20	19	0	0	19	1	0	0	1	40
Islandwide	768	4	0	772	1,026	2	0	1,028	195	2	0	197	1,997
TOTAL MOLOKAI APPS	788	4	0	792	1,045	2	0	1,047	196	2	0	198	2,037
LANAI DISTRICT													•
Islandwide	85	0	0	85	0	0	0	0	0	0	0	0	85
TOTAL LANAI APPS	85	0	0	85	0	0	0	<u>o</u> _	0	<u> </u>	0	0 .	85
TOTAL AREA ONLY	1,301	0	1	1,300	44	0	0	44	97	0	0	97	1,441
TOTAL ISLANDWIDE	21,233	42	ģ	21,266	18,393	26	3	18,416	2,922	4	0	2,926	42,608
TOTAL STATEWIDE	22,534	42	10	22,566	18,437	26	3	18,460	3,019	4	Ö	3,023	44,049
	,,			,	,,		-	. 0, . 00	0,010	-7	•	0,020	44,040

Kukulu Kauhale Fund - Homestead Housing Fund

	Position	Investor	Amount	Term	Interest	Interest Payments	Principal Rep	payment Inv	%	
	Senior Lender	Bank	3,000,000	15 year	5.0%	Paid	Quarterly Pa	ayments	15%	
	Senior Lender	Risk Averse Social Investor	5,000,000	15 year	3.5%	Quarterly	Starting i	n Yr 3	25%	
bt	Junior / Subordinate Lender	Foundation or Private	1,500,000	17 year	2.0%				8%	
Debt	Junior / Subordinate Lender	Foundation or Private	2,000,000	17 year	2.0%	Paid	10 Equal	Pmts	10%	
	Junior / Subordinate Lender	Foundation or Private	500,000	17 year	1.0%	Quarterly	Starting in	Year 11	3%	
	Junior / Subordinate Lender	Foundation or Private	500,000	17 year	1.0%				3%	62%
Equity	Equity	Treas Certified Native CDFI	2,500,000	Permanent	0%				13%	
Equity	Equity	State General Funds	5,000,000	Permanent	0%				25%	38%
	Total Fund Size		20,000,000	16.3 Years	2%				100%	100%
	% Equity in the Fund		13%							
	Avg Mortgage Size	\$ 75,000.00	To Families on	Trust Lands			\$ 18,	691,589	93%	
	Loan Loss Reserve (7%)	\$ 5,250.00	Preferably Equ	uity Not Debt Capital			\$ 1,	308,411	7 %	
	Total	\$ 80,250.00					\$ 20,	000,000	100%	
	How many mortgages can the	fund make?	249							
	Investment period (time to ma	ake loans / build homes)	3 years							
	Blended Interest Rate Native (CDFI Pays	2.0%							
	Interest Rate Borrowers Pay		5.0%							
	Rate Spread for Operations &	Risk Management	3.0%							
	Closing Costs to Borrower		1.5%							

^{*}Schematic Based on \$85,000 per unit up to 4plex units